

# **Temporal Logic Model Checking**

(Based on [Clarke et al. 1999])

Yih-Kuen Tsay

Dept. of Information Management National Taiwan University

## **About Temporal Logic**



- Temporal logic is a formalism for describing temporal ordering (or dependency) between occurrences of "events" (represented by propositions).
- It provides such expressive features by introducing temporal/modal operators into classic logic.
- These temporal operators usually do not explicitly mention time points.
- There are two principal views of the structure of time:
  - linear-time: occurrences of events form a sequence
  - branching-time: occurrences of events form a tree

#### **Outline**



- Temporal Logics
  - CTL\* (generalized Computation Tree Logic)
  - CTL (Computation Tree Logic; subset of CTL\*)
  - 🌞 LTL (Linear Temporal Logic; subset of CTL\*)
- 😚 Fairness
- Algorithmic Temporal Logic Verification
  - CTL Model Checking
  - 🌞 LTL Model Checking
  - CTL\* Model Checking

### CTL\*



- CTL\* formulae describe properties of a computation tree (generated from a Kripke structure).
- They are composed of path quantifiers and temporal operators.
- Path quantifiers:
  - 🌻 **E** (for some path)
  - 🌞 🗛 (for all paths)
- Temporal operators:
  - X (next)
  - 🌻 **F** (eventually or sometime in the future)
  - 🌞 **G** (always or globally)
  - U (until)
  - 🌞 **R** (release)

## Syntax of CTL\*



- $\bigcirc$  Let AP be a set of atomic propositions.
- 😚 The syntax of state formulae:

  - **\*** If  $f_1$  and  $f_2$  are state formulae, then so are  $\neg f_1$ ,  $f_1 \lor f_2$  and  $f_1 \land f_2$ .
  - lpha If g is a path formula, then  $\mathbf{E} g$  and  $\mathbf{A} g$  are state formulae.
- The syntax of path formulae:
  - 🌞 If f is a state formula, then f is also a path formula.
  - igoplus If  $g_1$  and  $g_2$  are path formulae, then so are  $\neg g_1$ ,  $g_1 \lor g_2$ ,  $g_1 \land g_2$ ,  $\mathbf{X}g_1$ ,  $\mathbf{F}g_1$ ,  $\mathbf{G}g_1$ ,  $g_1$   $\mathbf{U}$   $g_2$ , and  $g_1$   $\mathbf{R}$   $g_2$ .
- $\bigcirc$  CTL\* is the set of state formulae generated by the above rules.

## **Example CTL\* Formulae**



- Formula:  $\mathbf{AG}(Req \to \mathbf{AF}Ack)$ . Intended meaning: every request will eventually be granted.
- Formula: **AG**(**EF**Restart). Intended meaning: it is always possible at any time to get to the Restart state.

### **Kripke Structures**



- $\bigcirc$  Let AP be a set of atomic propositions.
- $\bullet$  A *Kripke structure M* over *AP* is a tuple  $\langle S, S_0, R, L \rangle$ :
  - 🌞 S is a finite set of states,
  - $ilde{*} S_0 \subseteq S$  is the set of initial states,
  - $ilde{*}$   $R\subseteq S imes S$  is a total transition relation, and
  - \*  $L: S \to 2^{AP}$  is a function labeling each state with a subset of propositions (which are true in that state).
- **⊙** A *computation* or *path*  $\pi$  of M from a state s is an infinite sequence  $s_0, s_1, s_2, \cdots$  of states such that  $s_0 = s$  and  $(s_i, s_{i+1}) \in R$ , for all  $i \ge 0$ .
- 🚱 In the sequel,  $\pi^i$  denotes the *suffix* of  $\pi$  starting at  $s_i$ .

#### Semantics of CTL\*



- When f is a state formula,  $M, s \models f$  means that f holds at state s in the Kripke structure M.
- When f is a path formula,  $M, \pi \models f$  means that f holds along the path  $\pi$  in the Kripke structure M.
- Assuming that  $f_1$  and  $f_2$  are state formulae and  $g_1$  and  $g_2$  are path formulae, the semantics of CTL\* is as follows:
  - $M, s \models p \iff p \in L(s)$
  - $\stackrel{\text{\tiny{$\emptyset$}}}{=} M, s \models \neg f_1 \iff M, s \nvDash f_1$
  - $\not$   $M, s \models f_1 \lor f_2 \Longleftrightarrow M, s \models f_1 \text{ or } M, s \models f_2$
  - $M, s \models f_1 \land f_2 \Longleftrightarrow M, s \models f_1 \text{ and } M, s \models f_2$
  - $ilde{*}\hspace{0.1cm} \mathit{M}, \mathit{s} \models \mathsf{E} \mathit{g}_1 \Longleftrightarrow$  for some path  $\pi$  from  $\mathit{s}, \, \mathit{M}, \pi \models \mathit{g}_1$
  - $ilde{*}\hspace{0.1cm} \mathit{M}, \mathit{s} \models \mathsf{A}\mathit{g}_1 \Longleftrightarrow$  for every path  $\pi$  from  $\mathit{s}, \, \mathit{M}, \pi \models \mathit{g}_1$

## Semantics of CTL\* (cont.)



- The semantics of CTL\* (cont.):
  - $ilde{*}\hspace{0.1cm} M,\pi\models \mathit{f}_1\Longleftrightarrow \mathit{s}$  is the first state of  $\pi$  and  $M,\mathit{s}\models \mathit{f}_1$
  - $\stackrel{\text{@}}{\bullet} M, \pi \models \neg g_1 \iff M, \pi \not\models g_1$
  - $\red{\hspace{-0.1cm} \#} M,\pi \models g_1 \lor g_2 \Longleftrightarrow M,\pi \models g_1 \text{ or } M,\pi \models g_2$
  - $ilde{*}\hspace{0.1cm} M,\pi\models g_1\wedge g_2 \Longleftrightarrow M,\pi\models g_1 \hspace{0.1cm}\mathsf{and}\hspace{0.1cm} M,\pi\models g_2$
  - $\stackrel{\clubsuit}{=} M, \pi \models \mathbf{X} g_1 \Longleftrightarrow M, \pi^1 \models g_1$
  - $M, \pi \models \mathbf{F}g_1 \iff \text{for some } k \geq 0, M, \pi^k \models g_1$
  - $ilde{ ilde{*}} \; M, \pi \models \mathbf{G} g_1 \Longleftrightarrow$  for all  $i \geq 0$ ,  $M, \pi^i \models g_1$
  - \*  $M, \pi \models g_1 \cup g_2 \iff$  for some  $k \ge 0$ ,  $M, \pi^k \models g_2$  and, for all  $0 \le j < k, M, \pi^j \models g_1$  ( $g_1$  remains true until  $g_2$  becomes true, which eventually happens.)
  - \*  $M, \pi \models g_1 \mathbf{R} \ g_2 \iff$  for all  $j \ge 0$ , if for every i < j,  $M, \pi^i \not\models g_1$ , then  $M, \pi^j \models g_2$  (Only after  $g_1$  becomes true,  $g_2$  may become false.)

#### Minimalistic CTI\*



- The operators ∨, ¬, X, U, and E are sufficient to express any other CTL\* formula (in an equivalent way).
- In particular,
  - 🌞 **F**f = true **U** f

  - $\clubsuit$   $\mathbf{A}f = \neg \mathbf{E} \neg f$
- $\neg (\neg f \ \mathbf{U} \ \neg g)$  says that it is not the case that in some state g becomes *false* and until then f has never been true.
- This is the same as saying that only after f becomes true, g may become false (or f "releases" g), namely  $f \ \mathbf{R} \ g$ .

#### CTI and ITI



- CTL and LTL are restricted subsets of CTL\*.
- CTL is a branching-time logic, while LTL is linear-time.
- In CTL, each temporal operator X, F, G, U, or R must be immediately preceded by a path quantifier E or A.
- The syntax of path formulae in CTL is more restricted:
  - \* If  $f_1$  and  $f_2$  are state formulae, then  $\mathbf{X}f_1$ ,  $\mathbf{F}f_1$ ,  $\mathbf{G}f_1$ ,  $f_1$   $\mathbf{U}$   $f_2$ , and  $f_1$   $\mathbf{R}$   $f_2$  are path formulae.
- The syntax of state formulae remains the same:
  - $\redsymbol{*}$  If  $p \in AP$ , then p is a state formula.
  - **\*** If  $f_1$  and  $f_2$  are state formulae, then so are  $\neg f_1$ ,  $f_1 \lor f_2$  and  $f_1 \land f_2$ .
  - $ilde{*}$  If g is a path formula, then  $\mathbf{E}g$  and  $\mathbf{A}g$  are state formulae.

## CTL and LTL (cont.)



- LTL consists of formulae that have the form Af, where f is a path formula in which atomic propositions are the only permitted state formulae.
- The syntax of path formulae in LTL is as follows:
  - $\overset{ ext{ iny boundary}}{}$  If  $p \in AP$ , then p is a path formula.
  - If  $g_1$  and  $g_2$  are path formulae, then so are  $\neg g_1$ ,  $g_1 \lor g_2$ ,  $g_1 \land g_2$ ,  $\mathbf{X}g_1$ ,  $\mathbf{F}g_1$ ,  $\mathbf{G}g_1$ ,  $g_1$   $\mathbf{U}$   $g_2$ , and  $g_1$   $\mathbf{R}$   $g_2$ .

### **Expressive Powers**



- CTL, LTL, and CTL\* have distinct expressive powers.
- Some discriminating examples:
  - $\clubsuit$  **A**(**FG**p) in LTL, not expressible in CTL.
  - AG(EFp) in CTL, not expressible in LTL.
  - $\bullet$  Both A(FGp) and AG(EFp) are expressible in CTL\*.
- So, CTL\* is strictly more expressive than CTL and LTL, the two of which are incomparable.

### Fair Kripke Structures



- A fair Kripke structure is a 4-tuple M = (S, R, L, F), where S, L, and R are defined as before and  $F ⊆ 2^S$  is a set of fairness constraints. (Generalized Büchi acceptance conditions)
- lacktriangle Let  $\pi = s_0, s_1, \dots$  be a path in M.
- lacktriangledown Define  $\inf(\pi) = \{s \mid s = s_i \text{ for infinitely many } i\}$ .
- **③** We say that  $\pi$  is *fair* iff, for every  $P \in F$ ,  $\inf(\pi) \cap P \neq \emptyset$ .

#### **Fair Semantics**



- We write  $M, s \models_F f$  to indicate that the state formula f is true in state s of the fair Kripke structure M.
- $M, \pi \models_F g$  indicates that the path formula g is true along the path  $\pi$  in M.
- Only the following semantic rules are different from the original ones:
  - \*  $M, s \models_F p \iff$  there exists a fair path starting from s and  $p \in L(s)$ .
  - \*  $M, s \models_F \mathbf{E} g_1 \iff$  there exists a fair path  $\pi$  starting from s s.t.  $M, \pi \models_F g_1$ .
  - \*  $M, s \models_F \mathbf{A}g_1 \iff$  for every fair path  $\pi$  starting from s,  $M, \pi \models_F g_1$ .

### **CTL Model Checking**



- Let M = (S, R, L) be a Kripke structure.
- We want to determine which states in S satisfy the CTL formula f.
- The algorithm will operate by labelling each state s with the set label(s) of sub-formulae of f which are true in s.
  - $\stackrel{*}{=}$  Initially, label(s) is just L(s).
  - $\bullet$  During the *i*-th stage, sub-formulae with i-1 nested CTL operators are processed.
  - When a sub-formula is processed, it is added to the labelling of each state in which it is true.
  - \* Once the algorithm terminates, we will have that  $M, s \models f$  iff  $f \in label(s)$ .

### **Handling CTL Operators**



- There are ten basic CTL temporal operators: AX and EX, AF and EF, AG and EG, AU and EU, and AR and ER.
- All these operators can be expressed in terms of EX, EU, and EG:

  - $\bullet$  **EF** $f = \mathbf{E}[true \ \mathbf{U} \ f]$
  - $ilde{*}$   $\mathsf{AF}f = \neg \mathsf{EG} \neg f$
  - $\mathbf{*}$   $\mathbf{AG}f = \neg \mathbf{EF} \neg f$
  - \*  $\mathbf{A}[f \ \mathbf{U} \ g] = \neg \mathbf{E}[\neg g \ \mathbf{U} \ (\neg f \land \neg g)] \land \neg \mathbf{E} \mathbf{G} \neg g$ (This case is less obvious and will be proven next.)

#### The Case of AU



- **⊙** To see why  $\mathbf{A}[f \ \mathbf{U} \ g] = \neg \mathbf{E}[\neg g \ \mathbf{U} \ (\neg f \land \neg g)] \land \neg \mathbf{E} \mathbf{G} \neg g$ , let us introduce yet another temporal operator  $\mathbf{W}$  (wait-for).
- Let  $f \mathbf{W} g = f \mathbf{U} g \vee \mathbf{G} f$ .
- 😚 It can be shown that
  - $\bullet$   $f \cup g = (f \cup g) \wedge \mathsf{F} g$
  - $\stackrel{\$}{=} \neg (f \mathbf{W} g) = \neg g \mathbf{U} (\neg f \wedge \neg g).$
- $\bigcirc$  Proof of the rewriting for **A**[f **U** g]:

$$\mathbf{A}[f \ \mathbf{U} \ g]$$

$$= \ \neg \mathbf{E} \neg (f \ \mathbf{U} \ g)$$

$$= \ \neg \mathbf{E} \neg ((f \ \mathbf{W} \ g) \land \mathbf{F} g)$$

$$= \ \neg \mathbf{E} (\neg (f \ \mathbf{W} \ g) \lor \neg \mathbf{F} g)$$

$$= \ \neg (\mathbf{E} \neg (f \ \mathbf{W} \ g) \lor \mathbf{E} \neg \mathbf{F} g)$$

$$= \ \neg (\mathbf{E} [\neg g \ \mathbf{U} \ (\neg f \land \neg g)] \lor \mathbf{E} \mathbf{G} \neg g)$$

$$= \ \neg \mathbf{E} [\neg g \ \mathbf{U} \ (\neg f \land \neg g)] \land \neg \mathbf{E} \mathbf{G} \neg g$$

## CTL Model Checking: AP, ¬, ∨, EX



So, for CTL model checking, it suffices to handle the following six cases: atomic proposition,  $\neg$ ,  $\lor$ , **EX**, **EU**, and **EG**.

- Atomic propositions are handled at the beginning of the algorithm (by the initial setting label(s) = L(s)).
- ightharpoonup For eg f , we label those states that are not labelled by f .
- **◈** For  $f_1 \lor f_2$ , we label any state that is labelled either by  $f_1$  or by  $f_2$ .
- For EXf, we label every state that has some successor labelled by f.

## CTL Model Checking: EU



- **To** handle formulae of the form  $\mathbf{E}[f_1 \ \mathbf{U} \ f_2]$ , we follow these steps:
  - % Find all states that are labelled with  $f_2$ .
  - Work backward using the converse of the transition relation R and find all states that can be reached by a path in which each state is labelled with f<sub>1</sub>.
  - $ilde{*}$  Label all such states by  $\mathbf{E}[f_1 \ \mathbf{U} \ f_2]$ .
- ightharpoonup This requires time O(|S|+|R|).





```
procedure CheckEU(f_1, f_2)
    T := \{s \mid f_2 \in label(s)\};
    for all s \in T do label(s) := label(s) \cup \{ \mathbf{E}[f_1 \ \mathbf{U} \ f_2] \};
    while T \neq \emptyset do
         choose s \in T:
         T := T \setminus \{s\};
        for all t s.t. R(t,s) do
             if \mathbf{E}[f_1 \ \mathbf{U} \ f_2] \not\in label(t) and f_1 \in label(t) then
                 label(t) := label(t) \cup \{\mathbf{E}[f_1 \ \mathbf{U} \ f_2]\};
                  T := T \cup \{t\};
             end if:
        end for all:
    end while:
end procedure;
```

# CTL Model Checking: EG



To handle formulae of the form **EG** f, we need the following lemma:

Let M' = (S', R', L'), where  $S' = \{s \in S \mid M, s \models f\}$ .  $M, s \models \mathbf{EG}f$  iff the following two conditions hold:

- 1.  $s \in S'$ .
- 2. There exists a path in M' that leads from s to some node t in a nontrivial strongly connected component (SCC) C of the graph (S', R').
- Note: an SCC is nontrivial if either it contains at least two nodes or it contains only one node with a self loop.

# CTL Model Checking: EG(cont.)



- $\bigcirc$  With the lemma, we can handle **EG**f by the following steps:
  - 1. Construct the restricted Kripke structure M'.
  - 2. Partition the (S', R') into SCCs. (Complexity: O(|S'| + |R'|)).
  - 3. Find those states that belong to nontrivial components.
  - 4. Work backward using the converse of R' and find all of those states that can be reached by a path in which each state is labelled with f. (Complexity: O(|S| + |R|))

# CTL Model Checking: EG (cont.)



```
procedure CheckEG(f)
   S' := \{s \mid f \in label(s)\};
   SCC := \{C \mid C \text{ is a nontrivial SCC of S'}\};
    T := \bigcup_{C \in SCC} \{ s \mid s \in C \};
   for all s \in T do label(s) := label(s) \cup \{ \mathbf{EG}f \};
   while T \neq \emptyset do
       choose s \in T:
        T := T \setminus \{s\};
       for all t s.t. t \in S' and R(t,s) do
           if EGf \notin label(t) and f \in label(t) then
               label(t) := label(t) \cup \{ \mathbf{EG}f \};
                T := T \cup \{t\};
           end if:
       end for all;
    end while; end procedure;
```

# CTL Model Checking (cont.)

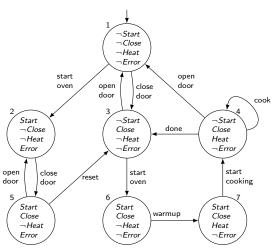


- ◆ We successively apply the state-labelling algorithm to the sub-formulae of f, starting with the shortest, most deeply nested, and work outward to include the whole formula.
- By proceeding in this manner, we guarantee that whenever we process a sub-formula of f all its sub-formulae have already been processed.
- There are at most |f| sub-formulae, and each formula takes at most O(|S| + |R|) time.
- The complexity of this algorithm is  $O(|f| \cdot (|S| + |R|))$ .

### An Example

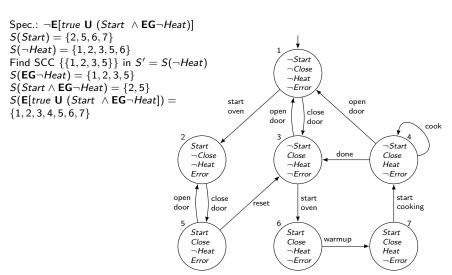


We want to check CTL formula  $AG(Start \rightarrow AFHeat)$ , or  $\neg E[true\ U\ (Start\ \land\ EG\neg Heat)]$ .



## An Example (cont.)





#### **Fairness Constraints**



- Let M = (S, R, L, F) be a fair Kripke structure.
- Let  $F = \{P_1, \dots, P_k\}$ .
- We say that a SCC C is *fair* w.r.t F iff for each  $P_i \in F$ , there is a state  $t_i \in (C \cap P_i)$ .
- To handle formulae of the form  $\mathbf{EG}f$  in a fair kripke structure, we need the following lemma:

Let M' = (S', R', L', F'), where  $S' = \{s \in S \mid M, s \models_F f\}$ .  $M, s \models_F EGf$  iff the following two conditions holds:

- 1.  $s \in S'$ .
- There exists a path in S' that leads from s to some node t in a nontrivial fair strongly connected component of the graph (S', R').

#### **Fairness Constraints**



- We can create a *CheckFairEG* algorithm which is very similar to the *CheckEG* algorithm based on this lemma.
- The complexity of *CheckFairEG* is  $O((|S| + |R|) \cdot |F|)$ , since we have to check which SCC is fair.
- To check other CTL formulae, we introduce another proposition fair and stipulate that

$$M, s \models fair \text{ iff } M, s \models_F \mathbf{EG}true.$$

- $\bigcirc M, s \models_F p$ , for some  $p \in AP$ , we check  $M, s \models p \land fair$ .
- $\bullet$   $M, s \models_F \mathsf{EX} f$ , we check  $M, s \models \mathsf{EX} (f \land fair)$ .
- $\bigcirc$   $M, s \models_F \mathbf{E}[f_1 \mathbf{U} f_2]$ , we check  $M, s \models \mathbf{E}[f_1 \mathbf{U} (f_2 \land fair)]$ .
- Overall complexity:  $O(|f| \cdot (|S| + |R|) \cdot |F|)$ .

### An Example



Assume  $F = \{ \{ s \mid s \models Start \land Close \land \neg Error \} \}$ . We want to check CTL formula  $AG(Start \rightarrow AFHeat)$ , or  $\neg Start$  $\neg E[true\ U\ (Start\ \land EG \neg Heat)].$  $\neg Close$  $\neg Heat$  $\neg Error$ start open open door oven close door door cook Start  $\neg Start$  $\neg Start$  $\neg Close$ done Close Close  $\neg Heat$  $\neg Heat$ Heat Error  $\neg Error$  $\neg Error$ start open close start reset cooking door door oven Start Start Start warmup Close Close Close  $\neg Heat$  $\neg Heat$ Heat Error  $\neg Error$  $\neg Error$ 

## An Example (cont.)



```
Spec.: \neg E[true \ U \ (Start \land EG \neg Heat)]
S(Start) = \{2, 5, 6, 7\}
S(\neg Heat) = \{1, 2, 3, 5, 6\}
There is no fair SCC in S' = S(\neg Heat)
                                                                                            \neg Start
S(\mathbf{EG} \neg Heat) = \emptyset
                                                                                            \neg Close
S(Start \wedge \mathbf{EG} \neg Heat) = \emptyset
                                                                                            \neg Heat
                                                                                            \neg Error
S(\mathbf{E}[true\ \mathbf{U}\ (Start\ \land \mathbf{EG} \neg Heat)]) = \emptyset
                                                                         start
                                                                                                                 open
                                                                                                                 door
                                                                         oven
                                                                                       open
                                                                                                   close
                                                                                       door
                                                                                                   door
                                                                                                                                          cook
                                                            Start
                                                                                            \neg Start
                                                                                                                            \neg Start
                                                            \neg Close
                                                                                                            done
                                                                                                                            Close
                                                                                            Close
                                                            \neg Heat
                                                                                            \neg Heat
                                                                                                                            Heat
                                                                                            \neg Error
                                                                                                                            \neg Error
                                                            Error
                                                      open
                                                                                                                                 start
                                                                   close
                                                                                                 start
                                                                                 reset
                                                      door
                                                                   door
                                                                                                                                 cooking
                                                                                                 oven
                                                            Start
                                                                                            Start
                                                                                                                            Start
                                                                                                        warmup
                                                            Close
                                                                                            Close
                                                                                                                            Close
                                                            \neg Heat
                                                                                            \neg Heat
                                                                                                                            Heat
                                                            Error
                                                                                            \neg Error
                                                                                                                            \neg Error
```

## The LTL Model Checking Problem



- Let M = (S, R, L) be a Kripke structure with  $s \in S$ .
- igoplus Let  $\mathbf{A}g$  be an LTL formula (so, g is a restricted path formula).
- We want to check if  $M, s \models \mathbf{A}g$ .
- $\bigcirc M, s \models Ag \text{ iff } M, s \models \neg E \neg g.$
- Therefore, it suffices to be able to check  $M, s \models \mathbf{E}f$ , where f is a restricted path formula.

# Complexity of LTL Model Checking



- The problem is PSPACE-complete.
- We can more easily show this problem to be NP-hard by a reduction from the Hamiltonian path problem.
- Consider a directed graph G = (V, A) where  $V = \{v_1, v_2, \dots, v_n\}$ .
- igoplus Determining whether G has a directed Hamiltonian path is reducible to the problem of determining whether  $M, s \models f$ , where
  - M is a finite Kripke structure (constructed from G),
  - 🌞 s is a state in M, and
  - $ilde{*}$  f is the formula (using atomic propositions  $p_1,\ldots,p_n$ ):

$$\mathsf{E}[\mathsf{F} p_1 \wedge \ldots \wedge \mathsf{F} p_n \wedge \mathsf{G}(p_1 \to \mathsf{X} \mathsf{G} \neg p_1) \wedge \ldots \wedge \mathsf{G}(p_n \to \mathsf{X} \mathsf{G} \neg p_n)].$$



# Complexity of LTL Model Checking (cont.)



- The Kripke structure M = (U, B, L) is obtained from G = (V, A) as follows:
  - $U = V \cup \{u_1, u_2\} \text{ where } u_1, u_2 \notin V.$
  - $B = A \cup \{(u_1, v_i) \mid v_i \in V\} \cup \{(v_i, u_2) \mid v_i \in V\} \cup \{(u_2, u_2)\}.$
  - L is an assignment of propositions to states s.t.:
    - $oldsymbol{\omega}$   $p_i$  is true in  $v_i$  for  $1 \leq i \leq n$ ,
    - $m{\omega}$   $p_i$  is false in  $v_j$  for  $1 \leq i, j \leq n$ ,  $i \neq j$ , and
    - $oldsymbol{\omega}$   $p_i$  is false in  $u_1, u_2$  for  $1 \leq i \leq n$ .
- $\bigcirc$  Let s be  $u_1$ .
- $\emptyset$   $M, u_1 \models f$  iff there is a directed infinite path in M starting at  $u_1$  that goes through every  $v_i \in V$  exactly once and ends in the self loop at  $u_2$ .

## LTL Model Checking



Here we introduce an algorithm by Lichtenstein and Pnueli.

- The algorithm is exponential in the length of the formula, but linear in the size of the state graph.
- 😚 It involves an implicit tableau construction.
- A tableau is a graph derived from the formula from which a model for the formula can be extracted iff the formula is satisfiable.
- To check whether M satisfies f, the algorithm composes the tableau and the Kripke structure and determines whether there exists a computation of the structure that is a path in the tableau.

#### **Closure**



- We need only deal with X and U, since F, G, and R may be defined in terms of U.
- The closure CL(f) of f contains formulae whose truth values can influence the truth value of f.
- It is the smallest set containing f and satisfying:

  - $ilde{*}$  if  $f_1ee f_2\in \mathit{CL}(f)$ , then  $f_1,f_2\in \mathit{CL}(f)$ ,
  - $\red$  if  $f_1 \wedge f_2 \in CL(f)$ , then  $f_1, f_2 \in CL(f)$ ,
  - $ilde{*}$  if  $\mathbf{X}f_1\in \mathit{CL}(f)$ , then  $f_1\in \mathit{CL}(f)$ ,
  - $\red$  if  $\neg \mathbf{X} f_1 \in CL(f)$ , then  $\mathbf{X} \neg f_1 \in CL(f)$ ,
  - $ilde{ text{\#}}$  if  $f_1$  **U**  $f_2 \in \mathit{CL}(f)$ , then  $f_1, f_2, \mathsf{X}[f_1$  **U**  $f_2] \in \mathit{CL}(f)$ .

Note: These rules imply that, if  $\neg(f_1 \cup f_2) \in CL(f)$ , then  $f_1, f_2, \mathbf{X}[f_1 \cup f_2] \in CL(f)$ .

#### **Atom**



- An atom is a pair  $A = (s_A, K_A)$  with  $s_A \in S$  and  $K_A \subseteq CL(f) \cup AP$  s.t.:
  - $ilde{*}$  for each proposition  $p \in AP$ ,  $p \in K_A$  iff  $p \in L(s_A)$ ,
  - $t ilde{*}$  for every  $f_1 \in \mathit{CL}(f)$ ,  $f_1 \in \mathit{K}_{\mathcal{A}}$  iff  $\neg f_1 \notin \mathit{K}_{\mathcal{A}}$ ,
  - $ilde{*}$  for every  $f_1 \lor f_2 \in \mathit{CL}(f)$ ,  $f_1 \lor f_2 \in \mathit{K}_A$  iff  $f_1 \in \mathit{K}_A$  or  $f_2 \in \mathit{K}_A$ ,
  - $ilde{*}$  for every  $f_1 \wedge f_2 \in \mathit{CL}(f)$ ,  $f_1 \wedge f_2 \in \mathit{K}_A$  iff  $f_1 \in \mathit{K}_A$  and  $f_2 \in \mathit{K}_A$ ,
  - $ilde{*}$  for every  $eg \mathbf{X} f_1 \in \mathit{CL}(f)$ ,  $eg \mathbf{X} f_1 \in \mathit{K}_A$  iff  $\mathbf{X} 
    eg f_1 \in \mathit{K}_A$ ,
  - \* for every  $f_1 \cup f_2 \in CL(f)$ ,  $f_1 \cup f_2 \in K_A$  iff  $f_2 \in K_A$  or  $f_1, \mathbf{X}[f_1 \cup f_2] \in K_A$ .
  - \* for every  $\neg(f_1 \ \mathbf{U} \ f_2) \in CL(f)$ ,  $\neg(f_1 \ \mathbf{U} \ f_2) \in K_A$  iff  $\neg f_1, \neg f_2 \in K_A$  or  $\neg f_2, \neg \mathbf{X}[f_1 \ \mathbf{U} \ f_2] \in K_A$  (the second disjunct implies  $\mathbf{X}[\neg(f_1 \ \mathbf{U} \ f_2)] \in K_A$ ).
- Intuitively, an atom  $(s_A, K_A)$  is defined so that  $K_A$  is a maximal consistent set of formulae that are also consistent with the labelling of  $s_A$ .

#### Behavior Graph and Self-Fulfilling SCC



- A graph G is constructed with the set of atoms as the set of vertices.
- - $(s_A, s_B) \in R$  and
  - \* for every formula  $\mathbf{X}f_1 \in CL(f)$ ,  $\mathbf{X}f_1 \in K_A$  iff  $f_1 \in K_B$   $(\mathbf{X}f_1 \notin K_A \text{ iff } f_1 \notin K_B)$ .
- **⋄** A nontrivial SCC C of the graph G is said to be *self-fulfilling* iff for every atom A in C and for every  $f_1$  **U**  $f_2 ∈ K_A$  there exists an atom B in C s.t.  $f_2 ∈ K_B$ .
- **Lemma**:  $M, s \models \mathbf{E}f$  iff there exists an atom (s, K) in G s.t.  $f \in K$  and there is a path in G from (s, K) to a self-fulfilling SCC.

#### Sketch of the Correctness Proof



- A path ρ in G (generated from M and f) is an eventuality sequence if f₁ U f₂ ∈ KA for some atom A on ρ, then there exists an atom B, reachable from A along π, such that f₂ ∈ KB.
- Claim: M, s ⊨ Ef iff there exists an eventuality sequence starting from (s, K) such that f ∈ K.
  - \* ( $\Leftarrow$ ) If  $\pi = s_0(=s), s_1, s_2, \cdots$  corresponds to an eventuality sequence  $(s, K) = (s_0, K_0), (s_1, K_1), \cdots$ , then for every  $g \in CL(f)$  and every  $i \geq 0$ ,  $\pi^i \models g$  iff  $g \in K_i$ .
  - $(\Rightarrow)$  For a path  $\pi = s_0(=s), s_1, s_2, \cdots$  such that  $M, \pi \models f$ , define  $K_i = \{g \mid g \in CL(f) \text{ and } \pi^i \models g\}$ , then  $(s_0, K_0), (s_1, K_1), \cdots$  is an eventuality sequence.
- $\bigcirc$  Claim: there exists an eventuality sequence starting from (s, K) iff there is a path in G from (s, K) to a self-fulfilling SCC.

#### The LTL Model Checking Algorithm

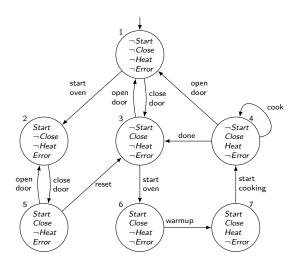


- Solution Given a Kripke structure M = (S, R, L), we want to check if  $M, s \models \mathbf{E}f$ , where f is a restricted path formula.
  - $\stackrel{*}{\gg}$  Construct the behavior graph G = (V, E).
  - **※** Find initial atom set  $A = \{(s, K) \mid (s, K) \in V \land f \in K\}$ .
  - Consider nontrivial self-fulfilling SCCs, traverse backward using the converse of E and mark all reachable states.
  - # If any state in A is marked,  $M, s \models \mathbf{E}f$  is true.
- **⊙** Time complexity:  $O((|S| + |R|) \cdot 2^{O(|f|)})$ .
- For a fair Kripke structure M' = (S', R', L', F'), we should check if there exists any self-fulfilling and fair SCC.

#### An Example



We want to check LTL formula  $A[\neg Heat \ U \ Close]$ , or  $\neg E \neg [\neg Heat \ U \ Close]$ .



## An Example (cont.)



- $\bigcirc$  Let f denote  $\neg Heat U$  Close.
- $CL(\neg f) = \{\neg f, f, Xf, \neg Xf, X\neg f, Heat, \neg Heat, Close, \neg Close\}.$
- Close and  $\neg$ Heat in states 3, 5 and 6, so the possible "K" includes  $\{Close, \neg Heat, f, Xf\}, \{Close, \neg Heat, f, X\neg f, \neg Xf\}.$
- Close and Heat in states 4 and 7, so the possible "K" includes  $\{Close, Heat, f, Xf\}, \{Close, Heat, f, X\neg f, \neg Xf\}.$

We can construct atoms using the states and the corresponding "K" and then build a graph based on those atoms.

## Overview of CTL\* Model Checking



- We will study an algorithm developed by Clarke, Emerson, and Sistla.
- The basic idea is to integrate the state labeling technique from CTL model checking into LTL model checking.
- The algorithm for LTL handles formula of the form Ef where f is a restricted path formula.
- The algorithm can be extended to handle formulae in which f contains arbitrary state sub-formulae.

#### **Handling CTL\* Operators**



Again, the operators  $\neg$ ,  $\lor$ ,  $\mathbf{X}$ ,  $\mathbf{U}$ , and  $\mathbf{E}$  are sufficient to express any other CTL\* formula.

- $f \wedge g \equiv \neg(\neg f \vee \neg g)$
- $\bigcirc$  **F** $f \equiv true$ **U**f
- $\bigcirc$  Gf  $\equiv \neg F \neg f$
- $f \mathbf{R} g \equiv \neg (\neg f \mathbf{U} \neg g)$
- $\bigcirc$  Af  $\equiv \neg \mathbf{E} \neg f$

## One Stage in CTL\* Model Checking



- **!** Let  $\mathbf{E}f'$  be an "inner most" formula with  $\mathbf{E}$ .
- Assuming that the state sub-formulae of f' have already been processed and that state labels have been updated accordingly, proceed as follows:
  - $\red$  If **E**f' is in CTL, then apply the CTL algorithm.
  - $\bullet$  Otherwise, f' is a LTL path formula, then apply the LTL model checking algorithm.
  - In both cases, the formula is added to the labels of all states that satisfy it.
- If  $\mathbf{E}f'$  is a sub-formula of a more complex CTL\* formula, then the procedure is repeated with  $\mathbf{E}f'$  replaced by a fresh AP.
- Note: each state sub-formula will be replaced by a fresh AP in both the labeling of the model and the formula.

#### Levels of State Sub-formulae



- The state sub-formulae of level *i* are defined inductively as follows:
  - Level 0 contains all atomic propositions.
  - **...** Level i+1 contains all state sub-formulae g s.t. all state sub-formulae of g are of level i or less and g is not contained in any lower level.
- Let g be a CTL\* formula, then a sub-formula  $\mathbf{E}h_1$  of g is maximal iff  $\mathbf{E}h_1$  is not a strict sub-formula of any strict sub-formula  $\mathbf{E}h$  of g.

## State Sub-formulae (Examples)



- 😯 Consider the formula
  - $\neg \mathsf{EF}(\neg \mathit{Close} \land \mathit{Start} \land \mathsf{E}(\mathsf{F}\mathit{Heat} \land \mathsf{G}\mathit{Error})).$
- 😚 The levels of the state sub-formulae are:
  - 🌞 Level 0: *Close, Start, Heat,* and *Error*
  - $ilde{*}$  Level 1:  $\mathbf{E}(\mathsf{F} \textit{Heat} \wedge \mathsf{G} \textit{Error})$  and  $\neg \textit{Close}$
  - Level 2: ¬Close ∧ Start
  - Level 3:  $\neg Close \land Start \land E(FHeat \land GError)$
  - $\red$  Level 4: **EF**( $\neg$ *Close*  $\land$  *Start*  $\land$  **E**(**F***Heat*  $\land$  **G***Error*))
  - # Level 5:  $\neg \mathbf{EF}(\neg \mathit{Close} \land \mathit{Start} \land \mathbf{E}(\mathbf{FHeat} \land \mathbf{GError}))$
- Note: this is slightly different from [Clarke et al.].

## CTL\* Model Checking



- Let M = (S, R, L) be a Kripke structure, f a CTL\* formula, and g a state sub-formula of f of level i.
- The states of *M* have already been labelled correctly with all state sub-formulae of level smaller than *i*.
- In stage i, each such g is added to the labels of all states that make it true.
- $\bigcirc$  For g a CTL\* state formula, we proceed as follows:
  - # If  $g \in AP$ , then g is in label(s) iff it is in L(s).
  - # If  $g = \neg g_1$ , then g is in label(s) iff  $g_1$  is not in label(s).
  - \* If  $g = g_1 \lor g_2$ , then g is added to label(s) iff either  $g_1$  or  $g_2$  are in label(s). (To reduce the number of levels, do analogously for  $g_1 \land g_2$ .)
  - $ilde{*}$  If  $g = \mathbf{E}g_1$  call the *CheckE*(g) procedure.

# CheckE(g) **Procedure**



```
procedure CheckE(g)
   if g is a CTL formula then
       apply CTL model checking for g;
       return; // next formula or next stage
   end if:
   g' := g[a_1/\mathbf{E}h_1, \dots, a_k/\mathbf{E}h_k]; //\mathbf{E}h_i's are maximal sub-formulae
   for all s \in S
       for i = 1, \ldots, k do
          if Eh_i \in label(s) then label(s) := label(s) \cup \{a_i\};
   end for all:
   apply LTL model checking for g';
   for all s \in S do
       if g' \in label(s) then label(s) := label(s) \cup \{g\};
   end for all:
end procedure;
```

## Complexity of the Algorithm for CTL\*



- The complexity depends on the complexity of the algorithm for CTL and that for LTL.
- So, if the previous algorithms are used, the complexity is  $O((|S| + |R|) \cdot 2^{O(|f|)})$ .
- In real implementation, state sub-formulae need not be replaced by, but just need to be treated as, atomic propositions.