Top Security Threats to the Organization in 2013

- Advanced Persistent Threats
- Spear-Phishing Attacks
- BYOD and the consumerization of apps
- Web and Cloud Commoditization

Top Security Threats: APT

- Attacks on a *specific* organization's people, systems, vulnerabilities and data (targeted attacks)
- APTs are growing rapidly.

How did the hacking happen? (1/2)

September 2, 2014

- It was a combination of *weak* passwords, *easy-to-guess* security questions and a bug in Apple's photo backup service.
- Apple said that the company's core computer systems, which house all its users' data, were **not** hacked.
- Apple's "Find My iPhone" app and iCloud does *not* lock access after several unsuccessful attempts to log in.
- Hackers forced their way into celebrities' accounts by repeatedly guessing passwords -- or answers to their security questions.

How did the hacking happen? (2/2)

- A targeted attack on certain celebrities whose accounts were compromised.
 - Celebrities lead public lives, hence answers to questions about their past are easily found on Wikipedia, Internet and elsewhere.
- Once an account's "Find My iPhone" app password is discovered, the same password often can access iCloud. People might never know their accounts have been compromised.

Lessons

- This is yet another event that stresses the importance of secure passwords.
- "Celebrities" are commonly prime targets of malicious behavior.
- They need to be especially careful online with extra precautions.
- Strong, hard-to-guess passwords are a must.

APT Attacks: complex and sophisticated

- Today's APT attackers are operationally sophisticated.
- They do their own security research.

"The exploits of their malware will not be detected by commercial off-the-shelf security solutions. That's what makes them very difficult to defend against." (反偵測)

Defense Against APTs

- Patching system vulnerabilities remains important.
- A lot of solutions build the high castle walls.
- Take a look inside is important as well.
 (insider threats)

All Roads to the Digital Future Lead Through Security



Gartner. SYMPOSIUM ITXPO° 2014

Security Myth: Perimeter Defense Will Protect My Applications



Defense Against APTs

Network

Examines network flow to see what network transactions happening inside the network

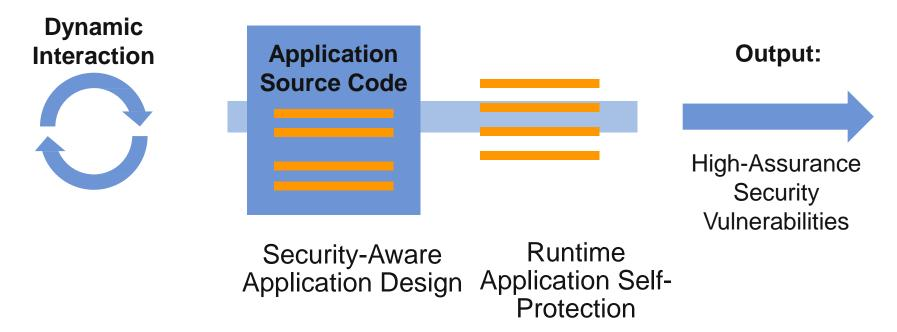
Host (system), Apps



- "It profiles behaviors and looks for anomalous behaviors."
- Defense strategy against targeted attacks: developing both external and local threat intelligences.

Enable Applications to Protect Themselves

Application Runtime



Spear-Phishing Attacks

- These email attacks are a subset of APTs.
- 95 percent of all attacks on enterprise networks are the result of successful spear phishing.
- Somebody received an email and either clicked on a link or opened a file that they weren't supposed to.
- For example, Chinese hackers successfully broke into computers at The New York Times through spear phishing.

Traditional Spear-Phishing

Attacks came in the form of offers for money, coupons or incredible discounts or bargains, or come from your bank or email account provider announcing frozen accounts and the request to reenter credentials or personal information.

Today's Spear-Phishing

- Target at *specific* companies to gather *specific* information.
- Some email security solutions can't handle it well because they haven't seen it before."
- "It's a uniquely created email that somebody only sent 20 of, so they're not in the databases."
- IronPort web and email security appliances by Cisco Systems and Websense email and web security products.

Top Security Threats to the Organization in 2013

- Advanced Persistent Threats
- Spear-Phishing Attacks
- BYOD and the consumerization of apps
- Web and Cloud Commoditization



Detect Analyze Response Recovery Forensics

Preface (1/2)

- With cyber crime on the rise, many organizations rely on intrusion prevention systems (IPS) to *detect* and *stop* attacks.
- But to counter increasingly sophisticated threats, IPS is evolving into next-generation IPS (NGIPS).

Network Security

- Firewall (Network Intrusion Detection)
- IPsec
- Web Security
- IP Traceback

Firewall

Professor Yeali S. Sun Information Management Department National Taiwan University

Outline

Network Security Management

- What are you trying to protect? (norm)
- What are you trying to protect against? (threats)

Firewalls

Techniques for Secure Communications

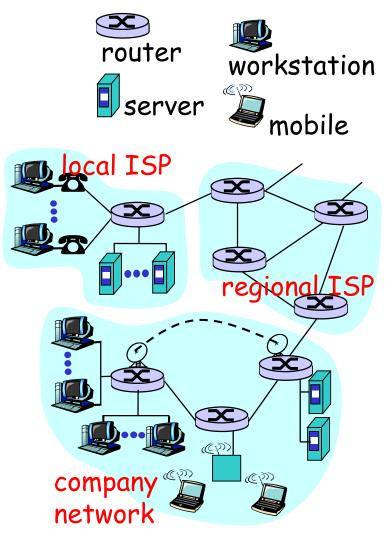
Security Management

- "What *resources* are we trying to protect?"
 - data, files, storage device, computers, etc.
 - AAA (authentication, authorization, and accounting), identity management, access control - privileges for resource including Internet access
 - passwords, encryption
- *"Against who*, must the computer systems be defended?
 - Attacker/hacker, hacking software, insider, outsider, etc.

Network Security, Computer Security (including storage) and Information Security

Network Security

- To protect network <u>components</u> (<u>hardware and</u> <u>software</u>)
 - Internet: "network of networks"
 - communication links
 - fiber, copper, radio, satellite
 - *routers:* forward packets (chunks of data)
 - *protocols* control sending, receiving of msgs
 - e.g., TCP, IP, HTTP, FTP, PPP
- To protect network services
- To protect the content delivery over networks



To err is Human

- The techniques attacks used were technical in nature (and human natures and behaviors nowadays).
- They exploited weakness in the implementations of many network protocols (e.g., TCP) and systems (and humans).

Picking a Security Policy

- A security policy is a set of <u>decisions</u> that collectively determines an organization's <u>posture</u> toward security
 - to decide what is and is not permitted
 - driven by the <u>business needs</u> of the organization
 - guard against employees to exporting valuable data or importing software (licensing, *insider intrusion*)
 - specific protocols/services can not be used because of administratively being unsecured

Stance

The stance is the attitude of the corporate network security designers

- cost of the failure of the firewall
 - a fail-safe design
 - if we have overlooked a security hole or installed a broken program, we believe our firewalls are still safe
- designers' <u>estimate</u> of that likelihood
- designers' <u>abilities</u>

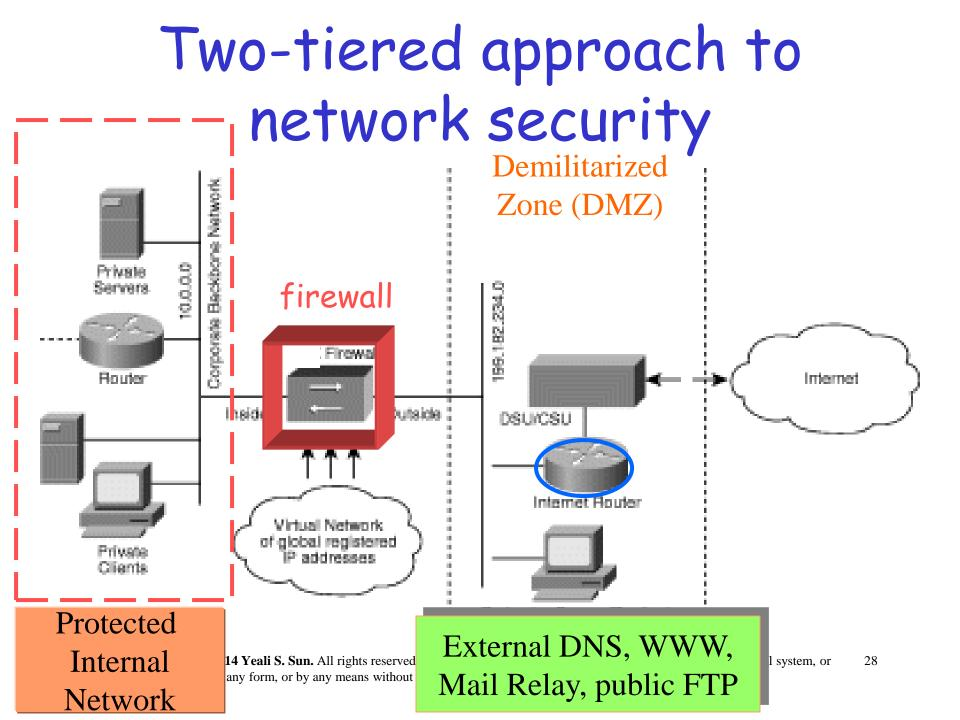
Security Risk Analysis

"Why would a company risk losing its secrets for the benefits of network connection?"

Firewall

Typical Corporate Security Concerns

- How can a company prevent users who access their public Web site from accessing other highly sensitive private network resources?
- What about internal employees who wish to transmit highly sensitive data from the corporate intranet to the outside world?



Firewall: Basic Requirements

Commonly used to protect a local system or network of systems from <u>network-</u> <u>based security threats</u>.

• At the same time it should **allow** access from the inside to the outside world via wide area networks and the Internet.

Firewall: Design Principles

- All traffic from inside to outside, and vice versa, MUST pass through the firewall.
 - One point of control
 - Often at the gateway router

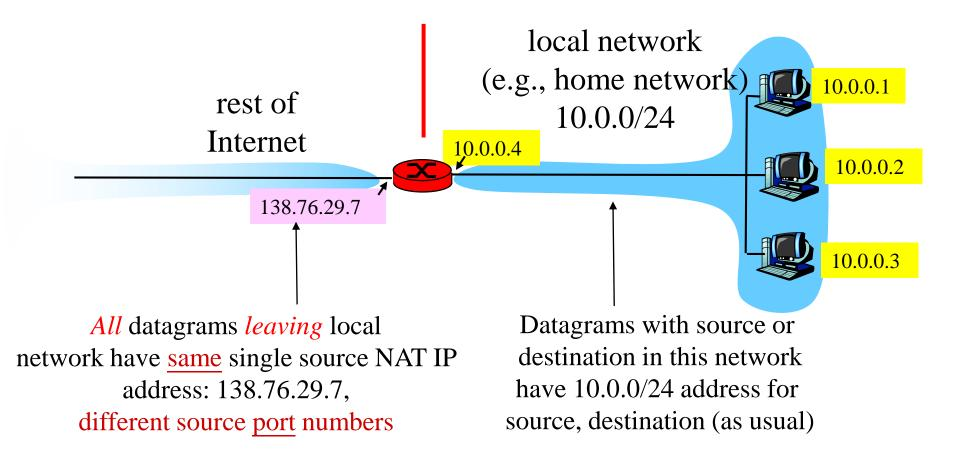
Only authorized traffic as defined by the <u>local</u> security policy, will be allowed to pass.
 Different features for different purposes.

The firewall itself MUST be immune to penetration.

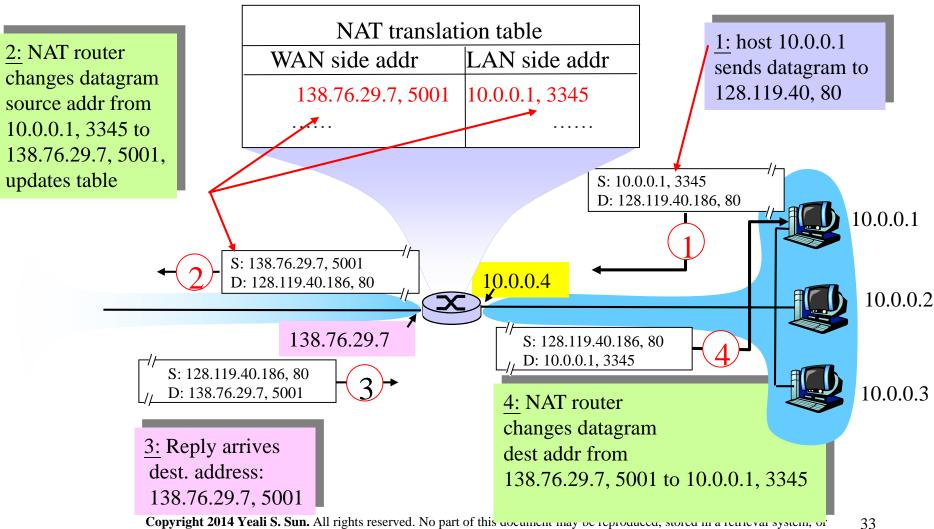
Firewall: Other Popular Services

- Security-related events monitoring, auditing and logging, event reporting
 watch over traffic (or content) to ensure
 - proper conduct is maintained
- Network address translator (NAT)
 Maps private addresses to Internet addresses

NAT: Network Address Translation



NAT: Network Address Translation

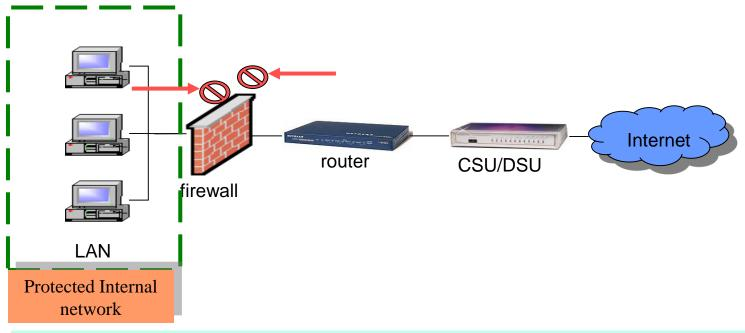


transmitted in any form, or by any means without the prior written permission of the author.

Firewall -Service Characteristics

- Service Control
- Direction Control
- User Control
- Behavior Control

Firewall Service #1: Service Control



- Determine the type of services: <u>Denial vs. Permitted.</u>
- Inbound (ingress) and/or outbound (egress)
- Packet/Content filtering based on some criteria
 - e.g., IP addresses, Layer 4 port numbers, protocol numbers, application contents, etc.
- Deep Packet Inspection (DPI)

Content Filtering

Example #1: URI-based filtering (1/3)

Suppose user enters URL

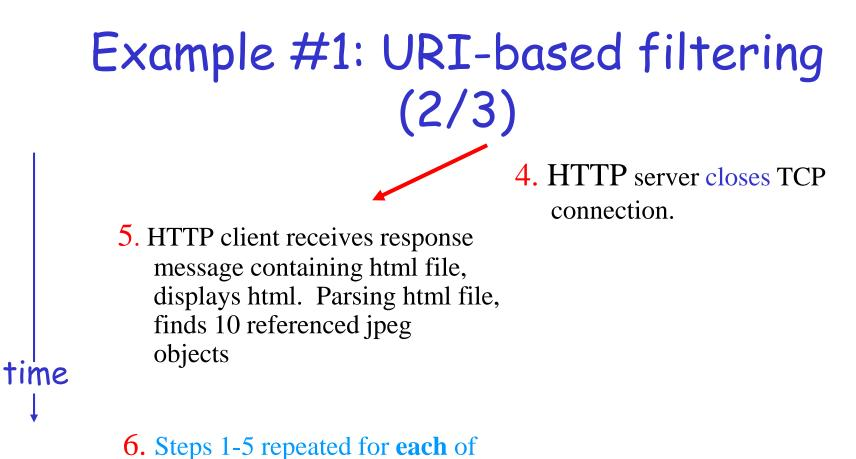
time

www.someSchool.edu/someDepartment/home.index

1a. HTTP client initiates TCP connection to HTTP server (process) at www.someSchool.edu on port 80

2. HTTP client sends HTTP request message (containing URL) into TCP connection socket. Message indicates that client wants object someDepartment/home.index (contains text, references to 10 jpeg images)

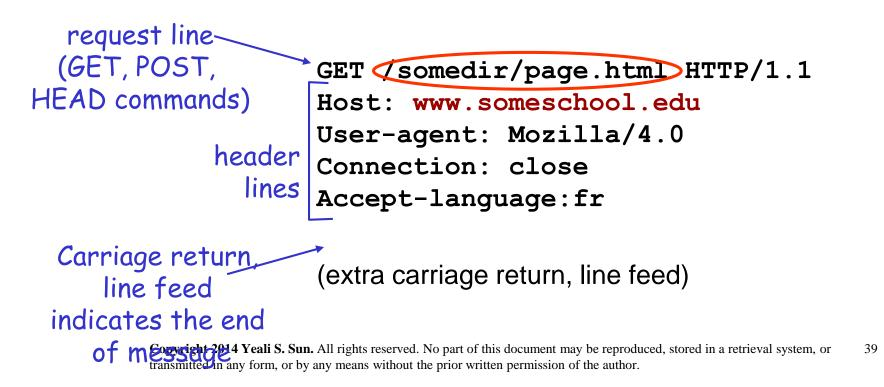
- 1b. HTTP server at host
 www.someSchool.edu waiting for TCP connection at port 80. "accepts" connection, notifying client
- HTTP server receives request
 message, forms *response message* containing requested
 object, and sends message into
 its socket

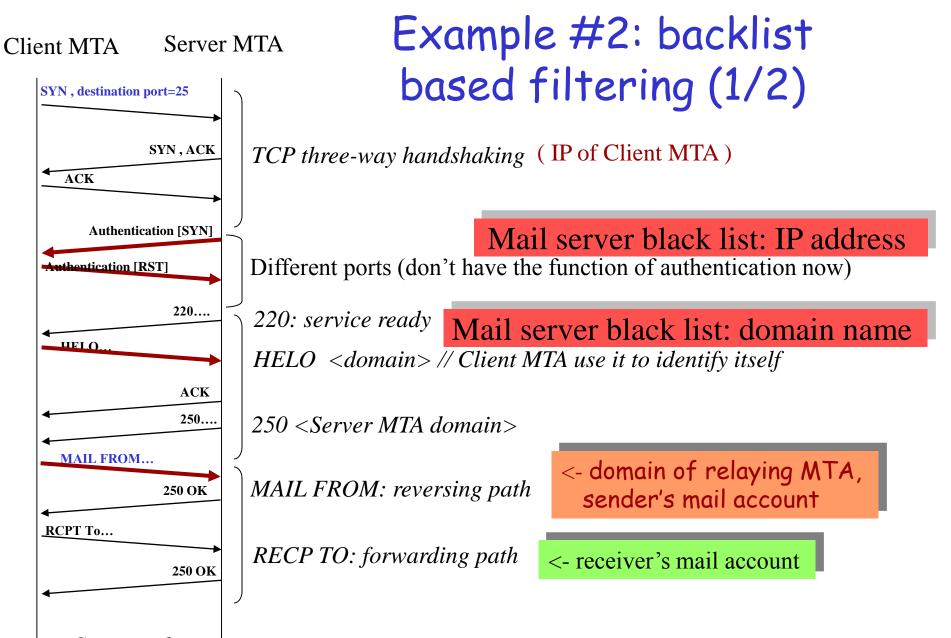


10 jpeg objects

Example #1: URI-based filtering (3/3)

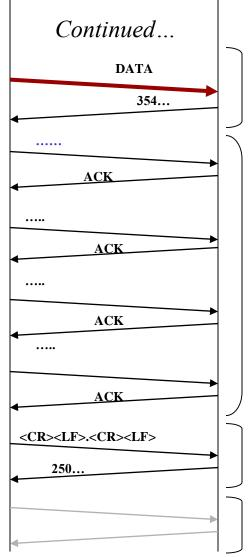
- Two types of HTTP messages: request, response
- HTTP request message:
 - ASCII (human-readable format)





Continue of this document may be reproduced, stored in a retrieval system, or transmitted in any form, or by any means without the prior written permission of the author.

Client MTA Server MTA Example #2: backlist based filtering(2/2)



The receiver treats the lines following the "DATA" packet as mail data from the sender.

<- 354: Start mail input; end with .

Client MTA sends the content of the mail object.

Server MTA replies with "ACK" packet (IP of relaying MTAs) (IP of original host)

Client MTA sends the end-of-mail command (.)

250: Requested mail action okay, completed

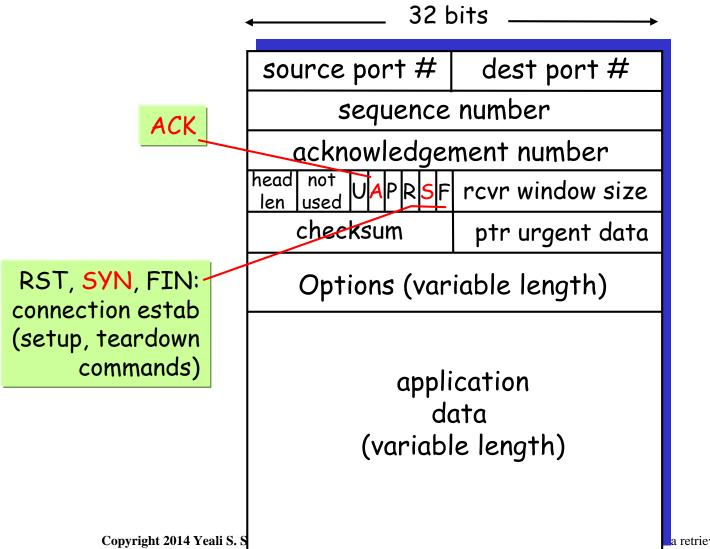
2 cases:

- Client MTA has more mails to send, repeat "MAIL FROM"
- Copyright 2014 Yeali S. Sun Client MTA has NO mail to send, sends "QUIT" packet
- transmitted in any form, or by Server MTA replies with 221 and closes the connection

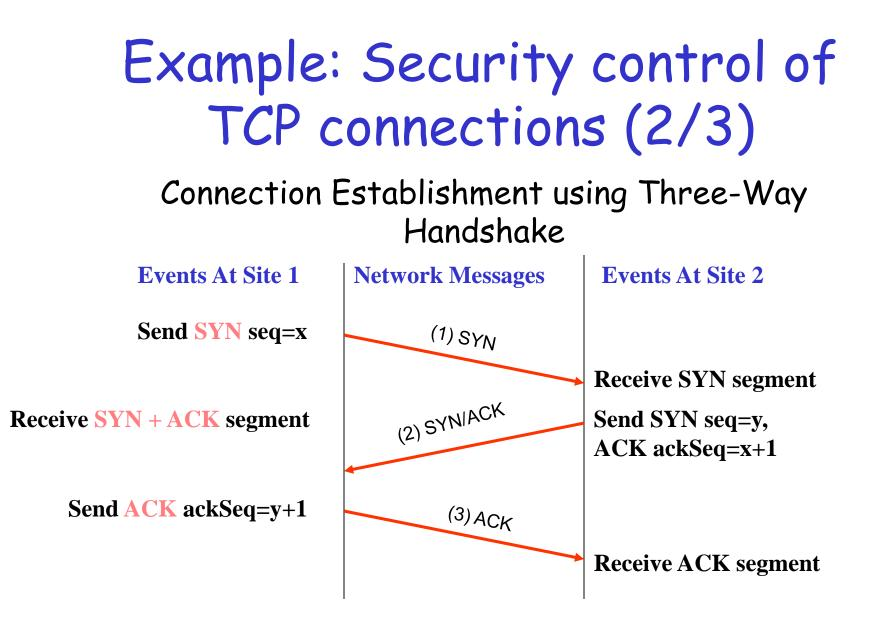
Firewall Service #2: Direction Control

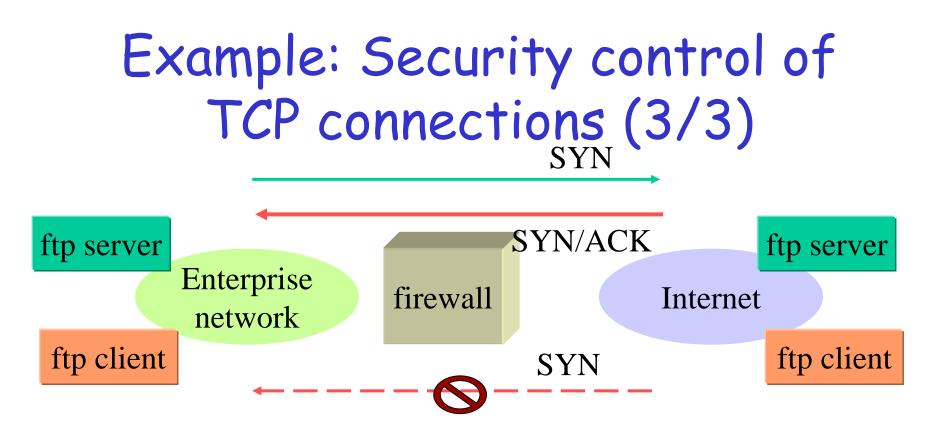
- Determine the *direction* in which particular service requests may be *initiated* and allowed to *flow through* the firewall.
- Example: ftp via TCP connection blocking
 TCP flags (8-bit)
 - TCP connection establishment Three-way Handshake.
 - Syn, Syn/Ack and Ack

Example: Security control of TCP connections (1/3)



transmitted in any form, or by any means without the prior written permission of the author.





- TCP Connection Blocking A rule to block TCP connections initiated from the outside while allowing responses to internally initiated connections
- "passive open" in FTP allows only inbound ftp data for sessions that were <u>initiated from inside</u> the private network.

Firewall Service #3: User Control

- Control users' access to a service.
 - Local users
 - Outside users <u>authentication is needed.</u>
 - Virtual Private Network (VPN)

Firewall Service #4: Behavior Control

- Control *how* particular services are used, e.g.,
 - Authorization of resource access
 - Only <u>limited</u> access to portions of information on a web server.
 - Filter email to eliminate spam

Limitations

- The firewall cannot protect against attacks that bypass the firewall.
 - e.g., dial-out capability, dial-in modem pool
- Does not protect against internal threats
 e.g., local users cooperate with external attacker.

Example of Commercial IDS/IPS Products

- IDS: Intrusion Detection System
- IPS: Intrusion Prevention System
- All models may have *similar* functionalities and features.
- But models are configured for a wide range of *performance* and *price*.
 - e.g., entry level price (e.g., 1.5Mbps), price for enterprise models (100Mbps) and price for multi-gigabit for carriers.

Intrusion Detection Systems (IDS)

- A great number of intrusion detection systems (IDS) are software applications running on standard Microsoft windows or Linux platforms.
- For 10 Mbit/s Ethernet links, these platforms provide sufficient power to capture and process the data packets.
- However, for higher-speed links (gigabit and higher) hardware accelerators must be integrated into IDS systems, to process packets in real-time (or near real-time).



現有防火牆的功能區分為三大類

- 第一類是:低階防火牆 NT\$ 43,000
- 採硬體式架構(無硬碟),具2
 埠(含)以上10/100Base-T介面
- Concurrent sessions 達1000個 (含)以上及整體處理效能 Throughput達20Mbps(含)以上
- 具網路位址轉譯(NAT)及埠位 址轉譯(PAT)功能
- 支援IPSec, VPN 功能
- 具備URL Block 內容過濾 (Content Filtering)的<u>功能</u>
- 具記錄管理(Syslog/Event logs)
 和警訊(alarm)及 E-mail notify
 功能

第二類是:中階防火牆 NT\$ 108,000

- 採硬體式架構(無硬碟),具3埠
 (含)以上10/100Base-T介面
- Concurrent sessions 達25000個(含)
 以上及整體處理效能Throughput
 達100Mbps(含)以上
- 具網路位址轉譯(NAT)及埠位址 轉譯(PAT)功能
- 支援IPSec, VPN 功能
- 具備URL Block 及Java Applet、 ActiveX 過濾的<u>功能</u>
- 具記錄管理(Syslog/Event logs)和 警訊(alarm)及 E-mail notify 功能
- 具備IDS 入侵攻擊偵測,可紀錄 入侵時間及入侵方式,IP 來源

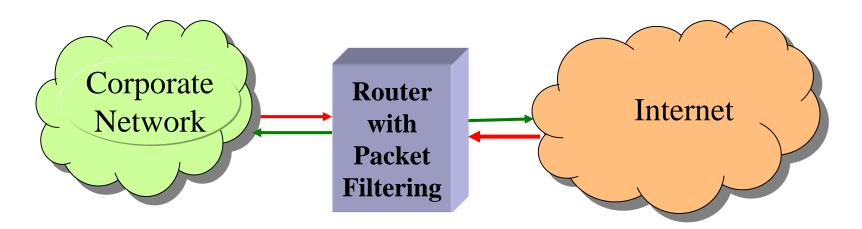
現有防火牆的功能區分為三大類 (cont'd)

- 第三類是:中高階防火牆 NT\$ 350,000
- 採硬體式架構(無硬碟),具4埠(含)以上10/100Base-T介面
- Concurrent sessions達128,000個(含)以上及整體處理效能Throughput達 300Mbps(含)以上
- 具網路位址轉譯(NAT)及埠位址轉譯(PAT)功能
- 支援IPSec, VPN 功能
- 具備URL Block 及Java Applet、ActiveX 過濾的功能
- 具記錄管理(Syslog/Event logs)和警訊(alarm)及 E-mail notify 功能
- 具備IDS 入侵攻擊偵測,可紀錄入侵時間及入侵方式, IP 來源

Types of Firewalls

- Packet-filtering
- Stateful inspection firewalls
- Application-level gateway

Packet Filtering Router



- **To block** transmission of certain classes of traffic
 - Inbound/Outbound filters
 - Access Control List (ACL) a set of rules
 - Per-packet inspection
- It typically does <u>not</u> have the ability to maintain session state

Packet-Filtering Gateway-Example

Action	src	port	dest	port	comment
block	SPIG01	' *	*	*	// ←inbound: don't trust this host
allow	*	*	our-gw	25	// <mark>inbound:</mark> connect to our SMTP port
allow mail server	our-gw connect to ot	25 her SM	* TP port	*	// > outbound: our
	* sts connect to security hole	* outside	* SMTP well	25 I-known	// outbound: any port ; this however
block	*	*	*	*	default

Packet-Filtering Gateway-Example (cont'd)

Action	src	port	dest	port flags commen	t
allow	our hosts	*	*	* * // → outb	
				only originating	<i>internally</i>
allow	*	*	*	* ACK // ← in	
				replies to our con	nections
allow	*	*	*	>1024 // < t	raffic to
	high nı	umbered _l	ports; this	however could be a secur	rity hole
block	*	*	*	* default	

Packet Filtering: filter database (1/3)

- Contains a set of *filters (rule)*.
- Each filter is a combination of *K* values, one for each *header field*.
- Packet filtering (dropping) based on source address, destination address, source port, destination port, protocol type, or TCP flags
 - e.g., SYN and ~ACK connection initiation; others do have ACK bit set
- "Content-based" Inspection and Filtering
 - e.g., more than black mail list (mail spams, bad mail relay hosts), porno sites, etc.

Packet Filtering: filter matching - search (2/3)

Three kinds of matches

exact match, prefix match, range match

Exact match

useful for protocol and flag fields

- Prefix match
 - The filter field should be a prefix of the header field.
 - useful for blocking access from a certain subnetwork
- Range match
 - The header values should lie in the range specified by the filter.
 - useful for specifying port number ranges, address ranges.
- Each filter has an associated directive
 - *allow* or *block*

Packet Filtering: filter matching - search (3/3)

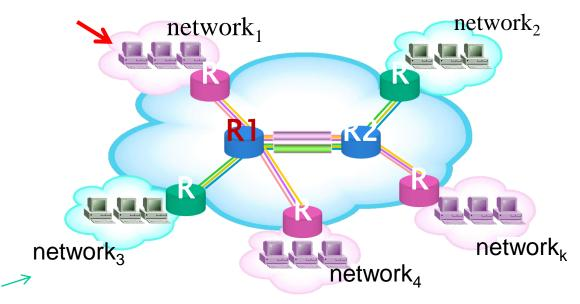
- Several existing firewall implementations do a linear search.
 - poor performance for large filter databases

Some use caching to improve performance

- Cache full packet headers to speed up the processing of future lookups
- The hit rate of caching full IP addresses is at most 80-90%.

Spoofing Attacks

"IP address spoofing" Attacks



- The intruder transmits packets from the **outside** with internal source address.
- Solution discard packets if it is not from the port it is supposed from.
- Spoof trusted IP source address to pass firewall check (need sender authentication)

Source Routing Attacks

Source routing

- The source station specifies the <u>route</u> that a packet should take as it crosses the Internet.
- The sender "hopes" to *bypass* security measures that do NOT analyze the source routing information.

Solution: discard any packets with source routing.

Tiny Fragment Attacks

- The intruder uses the <u>IP fragmentation option</u> to create extremely small fragments and force the **TCP header information into a separate packet** fragment.
- To circumvent filtering rules that depend on TCP header.
- Only the first fragment is examined and the remaining passed through.
- Solution: discard any packets whose protocol number is TCP and IP fragment offset is 1.

IP Fragmentation and Reassembly

Example

- 4000 byte datagram
- MTU = 1500bytes

4000=20+3980 =(20+1480)+(20+1480) +(20+1020)

	length	ID	frag	flag	offse	et		
	length ID =4000 =x		=()	=0			
	One large datagram becomes several smaller datagrams							
	le	ength	ו ID	frag	gflag	of	fset =0	
	1 =	1500) =x	=	1		=0	
				•				
\boldsymbol{V}	le	ength	1 ID	frad	gflag	of	fset	_
	=	1500) =x	=	:1	=	1480	
				•				
```	le le	ngth	1 ID	frac	gflag O	of	fset	
	=	1040	) =x	, 11	0	=2	2960	

# Tiny Fragment Attacks

- The size of the basic block in IP fragmentation is 8 octets (= 8 bytes = 64 bits)
- Fragment Offset in IP header (in 8 bytes)
- TCP 的 header 20 octets (not including options)
  - First 8 octets include src port, dest port, seq number
  - second 8 octets include ack number, SYN, ACk, ...
  - The last 4 octets include checksum, urgent data pointer

# Tiny Fragment Attacks

- Attacker must put the first 8 octets and the second one in *two separate* IP datagrams
  - One IP datagram carries the first 8 octets (offset=0)
  - The second IP datagram carries the second 8 octets (offset=1)
- Because src port and dest port are in the first 8 octets while SYN and ACK are in the second 8 octets

# Types of Firewalls

- Packet-filtering
- Stateful inspection firewalls
- Application-level gateway

## Why Need Stateful Inspection

It is NOT sufficient to examine packets in isolation (i.e. individual packet basis)

### Worm

# Case: Slammer/Sapphire (1/2)

- On January 24, 2003, the W32.SQLExp.Worm (later named Slammer/Sapphire) was released into the wild.
- This worm exploited a stack-based buffer overflow vulnerability in Microsoft's SQL Server 2000 software (including MSDE 2000).
- The speed at which this worm propagated was novel and scary.
- The worm was released and within ten minutes it had compromised 90% of all vulnerable systems worldwide.
- Before this incident, worms of this type were merely theoretical, given serious consideration primarily in the academia.

# Case: Slammer/Sapphire (2/2)

It takes even the fastest vendors *hours or days* to produce a signature for systems.
 A vulnerable network was compromised in seconds, much too quickly for even the most diligently updated signature based or rule-based intrusion detection system.

### **Rule-base Intrusion Detection**

Fact base + Rule base = Knowledge base
Predicates (IF-THEN clauses)
Forward chaining
Expert

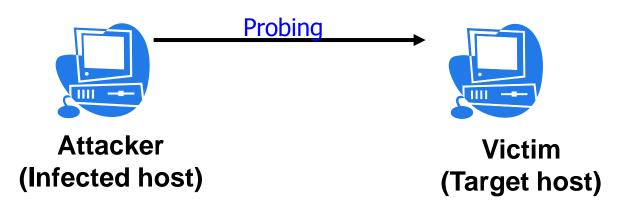
## Internet Worm

- Worm is a self-propagation computer program that automatically exploits the vulnerabilities of the software/computers in the Internet.
- Attack consequences
  - *disrupt* the computer system
  - *consume* network bandwidth
  - install any malicious software

# Worm Spreading: Stages (1/3)

#### Probing (optional)

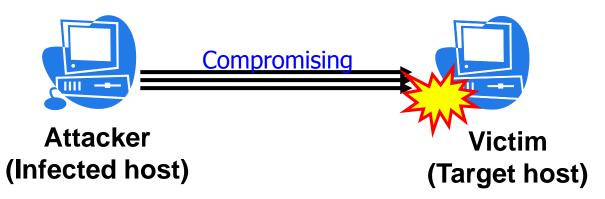
Select target hosts (victims) and send probe requests to check the existence of vulnerability



# Worm Spreading: Stages (2/3)

#### Compromising

- Exploit the vulnerability and gain execution privilege
- Send and execute the worm code
- Cause certain damages

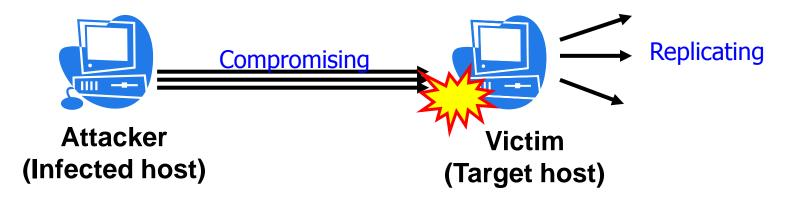


**Copyright 2014 Yeali S. Sun.** All rights reserved. No part of this document may be reproduced, stored in a retrieval system, or 75 transmitted in any form, or by any means without the prior written permission of the author.

## Worm Spreading: Stages (3/3)

#### Replicating

Replicate itself and continue spreading

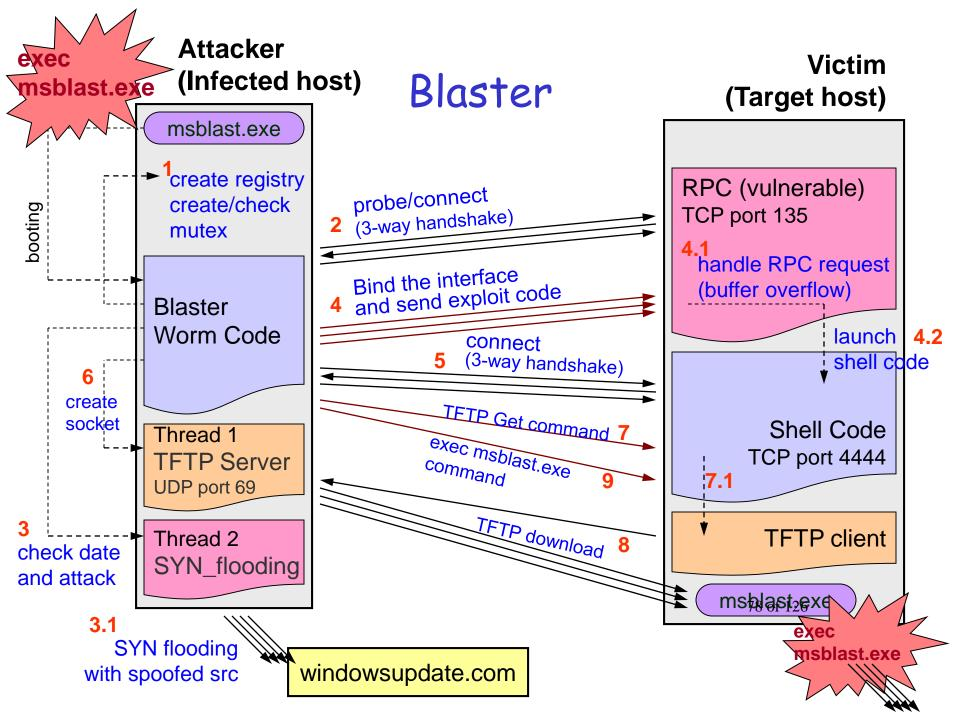


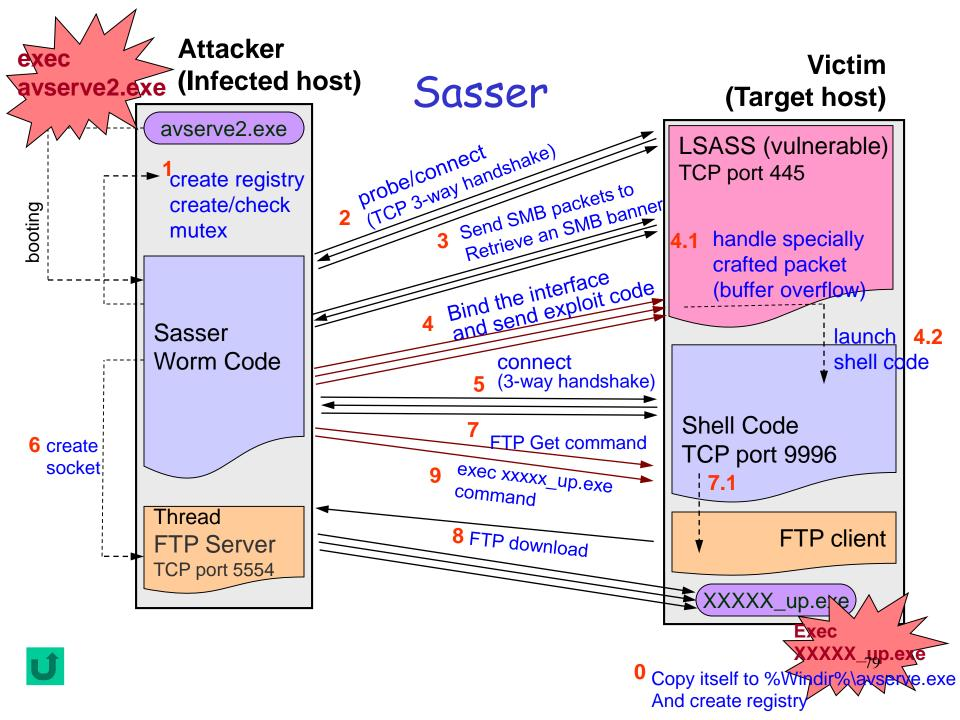
**Copyright 2014 Yeali S. Sun.** All rights reserved. No part of this document may be reproduced, stored in a retrieval system, or transmitted in any form, or by any means without the prior written permission of the author.

### Worm Attack: Characteristics

#### Attack procedures

- Each worm has its *specific attack procedure* to compromise the network service of the victim.
- Invariant signature
  - The worm payload has *inevitable invariant exploit bytes*.
- Outbreak
  - *High* traffic volume
  - Address dispersion
    - Due to the wide spreading, the infected host selects a wide range of IP destination as next targets.
  - Zero-wait spreading
    - A victim launches the same attack as soon as it is infected.
  - Epidemic spreading
    - Three phases: slow start, fast spread, slow finish





## Problems

- Internet worms observed in the literature posses sophisticated and complex behaviors.
  - Target on specific service/application (employing certain communication protocols).
  - The entire course of attack undergoes *a series of actions* for a certain period of time.
- Per-packet or per-connection monitoring is insufficient.
- Procedure or behavior-based monitoring is necessary.

## Problems? (cont'd)

- Internet worms propagate rapidly and cause severe damages.
- Worst, once compromising target host, they *can secretly transplant any other programs for future attacks*.
- An early detection system is necessary and important.
  - avoid severe damages
  - mitigate the threats as early as possible

# **Rapid Epidemic Infection**

- So ... what is the solution to a worm that doubles its infection rate every 8.5 seconds?
- Statistical-based (aka. behavior-based) anomaly detection.

# Statistical Intrusion Detection

- Target
- Profiling (normal behavior)
- Measure(s) (a vector of statistics)
- Deductive process
- False positive and false negative

Information used in stateful inspection technology (1/2)

- Communication Information
  - Information from all seven layers in the packet
- Communication State
  - derived from *past* communications
  - e.g.,
    - Save the outgoing PORT command of an FTP session; used to verify an incoming FTP data connection.

Information used in stateful inspection technology (2/2)

#### **State Information** (context basis)

- derived from *past* communications and *other* applications.
- used in making the control decision for *new* communication attempts.
- e.g., a previously authenticated user would be allowed access through the firewall for authorized services only.

# Stateful Inspection

- Packets are <u>intercepted</u> at the network layer.
- Packets are *examined* from <u>all</u> communication layers and relevant data are extracted only.
- These data are analyzed to derive communicationderived state and application-derived state and context info
- The system <u>maintains</u> this information in dynamic state tables for evaluating subsequent connection attempts.
- This provides cumulative data against which subsequent communication attempts can be evaluated.

# Types of Firewalls

Packet-filtering

Stateful inspection firewalls

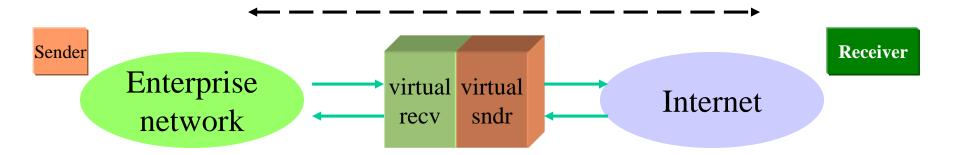
Application-level gateway

**Copyright 2014 Yeali S. Sun.** All rights reserved. No part of this document may be reproduced, stored in a retrieval system, or transmitted in any form, or by any means without the prior written permission of the author.

# Application-Level Gateway

Better security than packet filtering
Service RELAY

- also known as **proxy server**
- e.g., offering controlled TELNET, FTP, and SMTP access.



**Copyright 2014 Yeali S. Sun.** All rights reserved. No part of this document may be reproduced, stored in a retrieval system, or transmitted in any form, or by any means without the prior written permission of the author.

#### Application-Level Gateway (cont'd)

- Application gateways *breaks* the client/server model:
  - one from the client to the firewall and
  - one from the firewall to the server.
- <u>To log and control all incoming and outgoing</u> traffic
  - e.g., restrict outbound FTP traffic to authorized individuals (user authentication)
  - support only <u>specific features</u> of an application that the administrator considers acceptable.

#### Application-Level Gateway (cont'd)

#### Authentication server for *inbound* services

- Users gain access to an internal network by going through a process that establishes session state, user authentication, and authorization policy.
- Provides strong security because the session flow is retained at the *application* layer.

#### Performance is a major issue!

- Maintaining session states is CPU intensive.
- Can handle only a limited number of sessions at one time.
- Must at least compatible with line speed (packet per second (pps)).

### Comparisons

Firewall Capability	Packet filters	Application- level gateway	Stateful inspection
Communication Information	Partial	Partial	Yes
Communication -derived State	No	Partial	Yes
Application- derived State	No	Yes	Yes
Information Manipulation	Partial	Yes	Yes

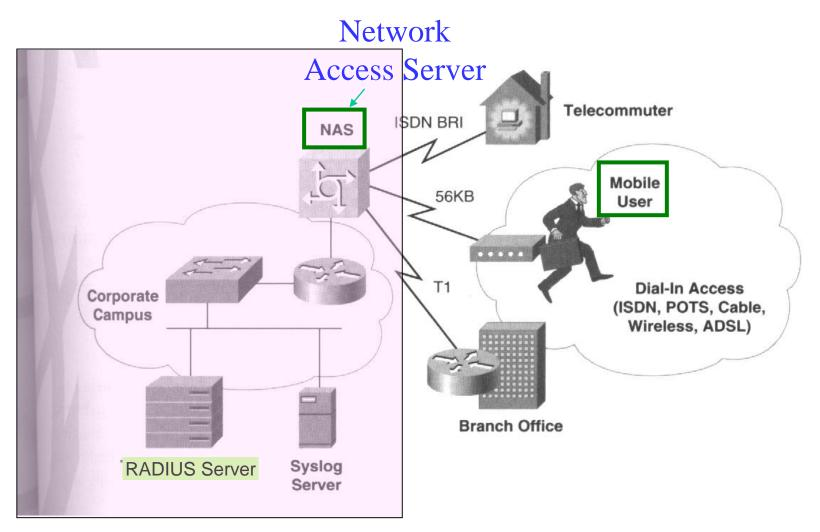
**Copyright 2014 Yeali S. Sun.** All rights reserved. No part of this document may be reproduced, stored in a retrieval system, or transmitted in any form, or by any means without the prior written permission of the author.

### Proxy Server with User Authentication

- Proxy server challenges a user initially at the application layer.
- May integrate with an industry-standard user authentication database, e.g.,
  - Terminal Access Controller Access Control System (TACACS)+
  - Remote Authentication Dial-In User Service (RADIUS)

Once passed, the firewall shifts the session flow, and all traffic thereafter flows directly between the two parties while maintaining session state, e.g., VPN.

## Access from the Internet



**Copyright 2014 Yeali S. Sun.** All rights reserved. No part of this document may be reproduced, stored in a retrieval system, or 93 transmitted in any form, or by any means without the prior written permission of the author.

#### **Bastion Host**

**Copyright 2014 Yeali S. Sun.** All rights reserved. No part of this document may be reproduced, stored in a retrieval system, or transmitted in any form, or by any means without the prior written permission of the author.

## **Bastion Host**

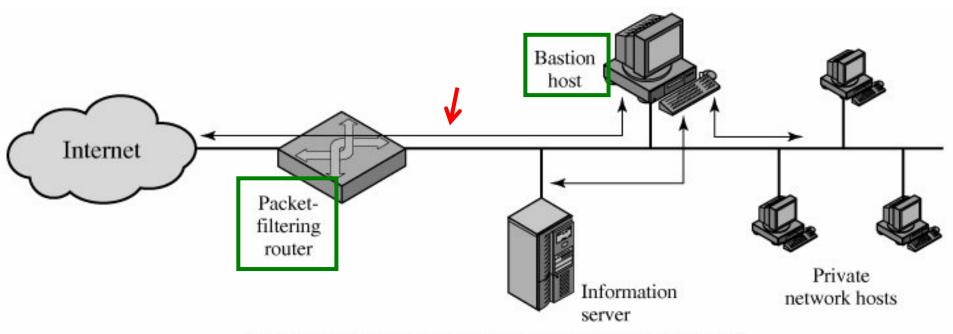
- It is a system identified by the firewall administrator as a <u>critical strong point</u> in the network's security.
- It is suitable to serve as application level gateways

### **Bastion Host: Characteristics**

- Secure version of <u>operating system</u>
- Only the <u>services</u> that the network administrator considers essential are installed
- May require user authentication before a user is allowed to access to the proxy services.
- Maintains detailed *audit* info by <u>logging</u> all traffic, each connection and its duration.
  - Audit log is important to discover and terminate intruder attacks.
- Each proxy module is independent and separately managed.

**Copyright 2014 Yeali S. Sun.** All rights reserved. No part of this document may be reproduced, stored in a retrieval system, or 96 transmitted in any form, or by any means without the prior written permission of the author.

# Single-homed bastion host

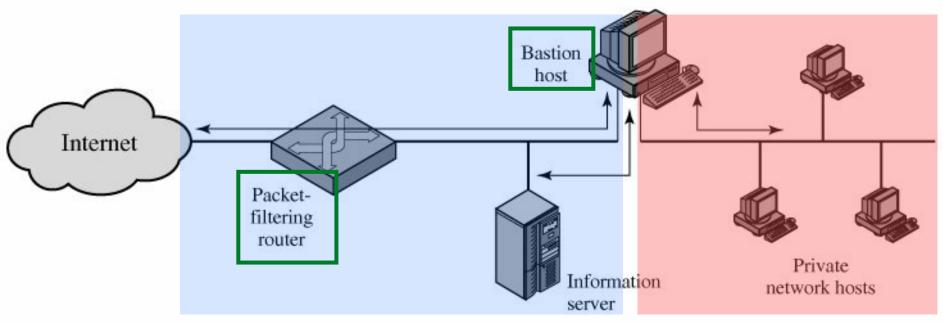


(a) Screened host firewall system (single-homed bastion host)

#### The router

- for inbound traffic, only allows IP packets <u>destined for the bastion host</u>.
- for outbound traffic, only allows IP packets sent <u>from</u> the bastion host.
- Bastion host: <u>Authentication</u> and <u>proxy</u> functions.
- They are on the *same* network
- If router is comprised, door is opened up.

#### Dual-homed bastion system

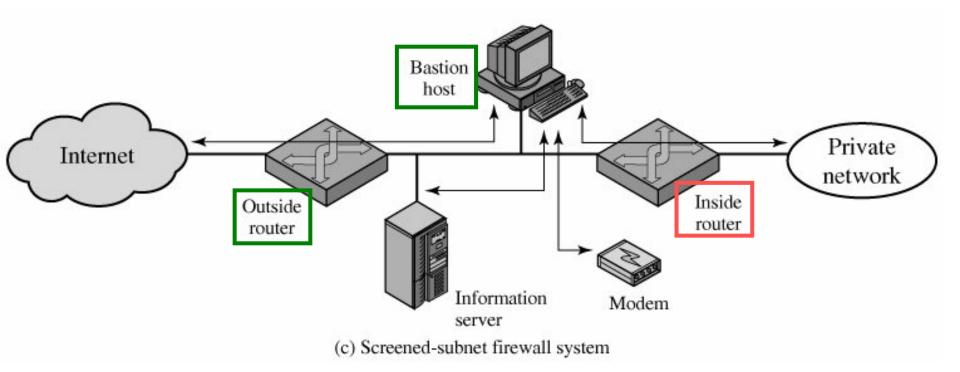


(b) Screened host firewall system (dual-homed bastion host)

# *Two* physically separate networks Bastion host serves as a gateway

**Copyright 2014 Yeali S. Sun.** All rights reserved. No part of this document may be reproduced, stored in a retrieval system, or 98 transmitted in any form, or by any means without the prior written permission of the author.

## Screened subnet firewall

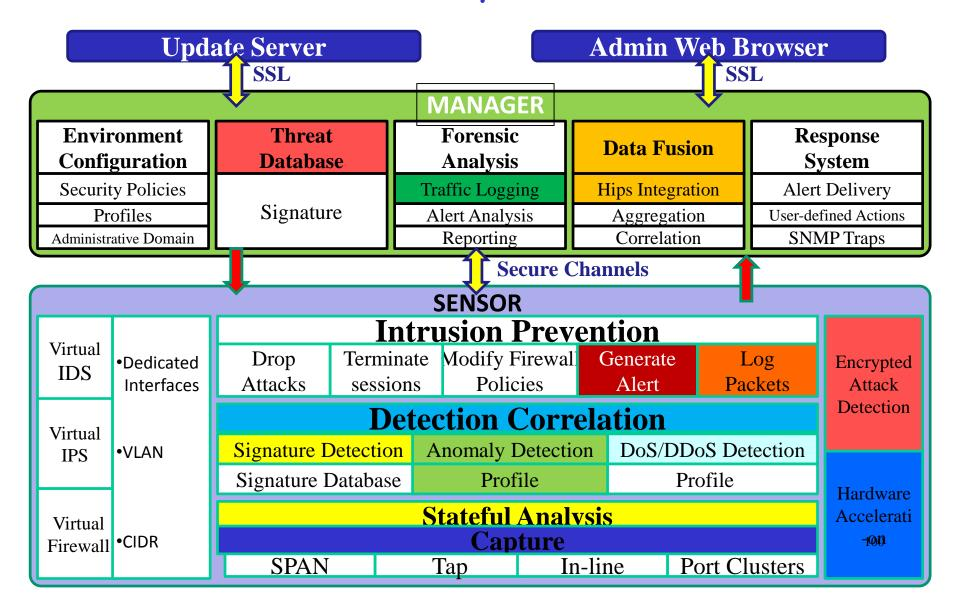


#### Two packet-filtering routers and a bastion host.


**Copyright 2014 Yeali S. Sun.** All rights reserved. No part of this document may be reproduced, stored in a retrieval system, or 99 transmitted in any form, or by any means without the prior written permission of the author.

UDP High Ports (1024+)	Command channel	NSM →Sensor
UDP 8500	Command channel	NSM →Sensor

#### Intrusion Prevention System Architecture



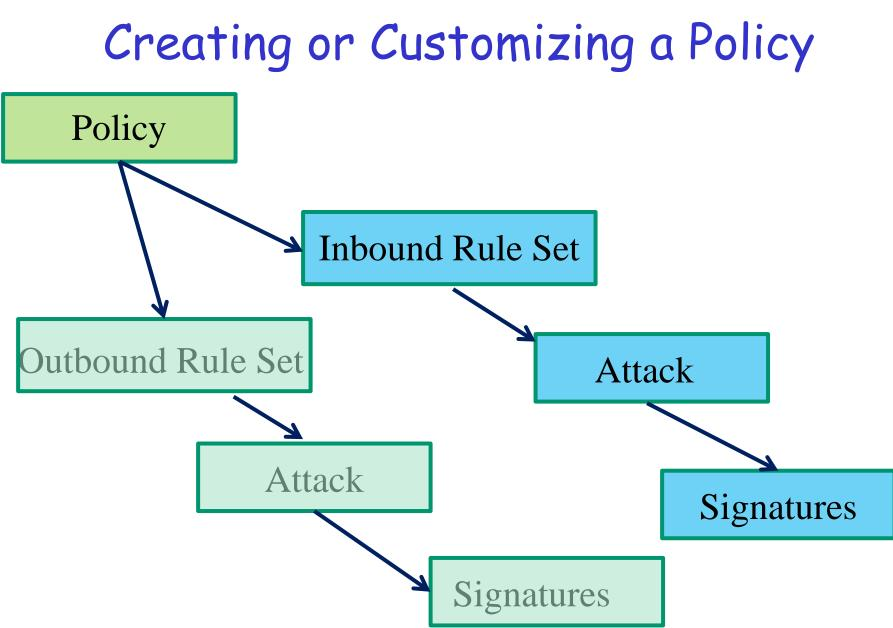
## M-8000 (outer)



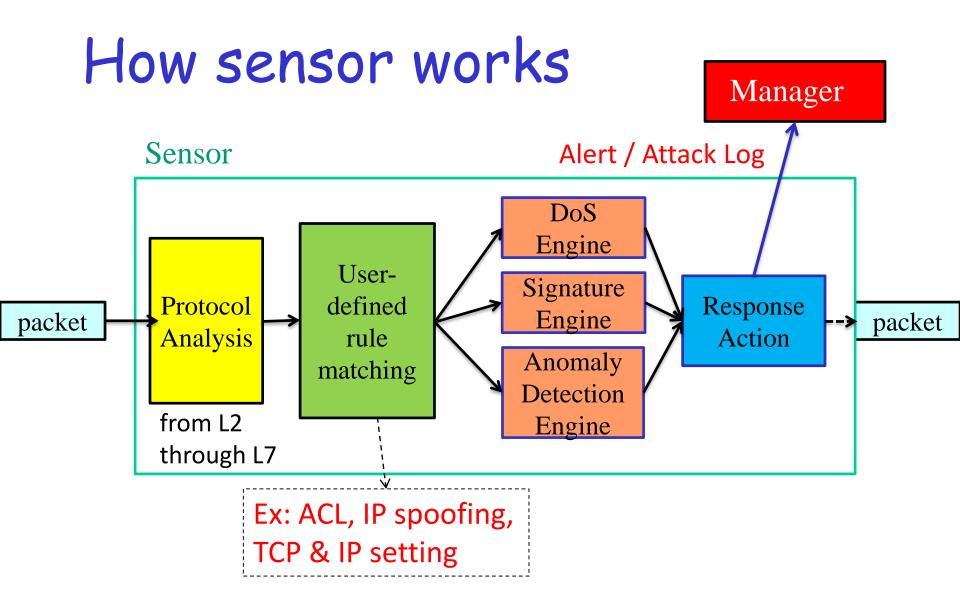
- 1. Management port (on M-8000 P only)
- 2. Console port
- 3. Auxiliary port
- 4. SFP Gigabit Ethernet Monitoring ports
- 5. XFP Gigabit Ethernet Monitoring ports
- 6. XFP Interconnect ports

- 7. Response port (on M-8000 S only)
- 8. Fail-Open Control ports
- 9. External Compact Flash port
- 10. Power Supply A
- 11. Power Supply B
- 12. 10/100/1000 Interconnect ports

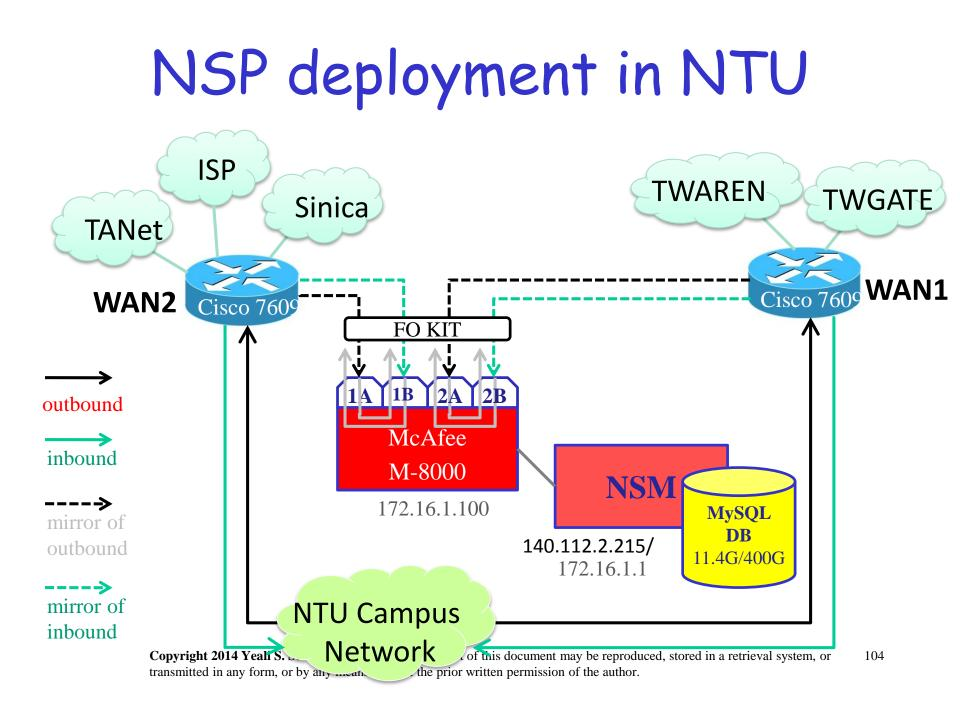
**Copyright 2014 Yeali S. Sun.** All rights reserved. No part of this document may be reproduced, stored in a retrieval system, or 101 transmitted in any form, or by any means without the prior written permission of the author.

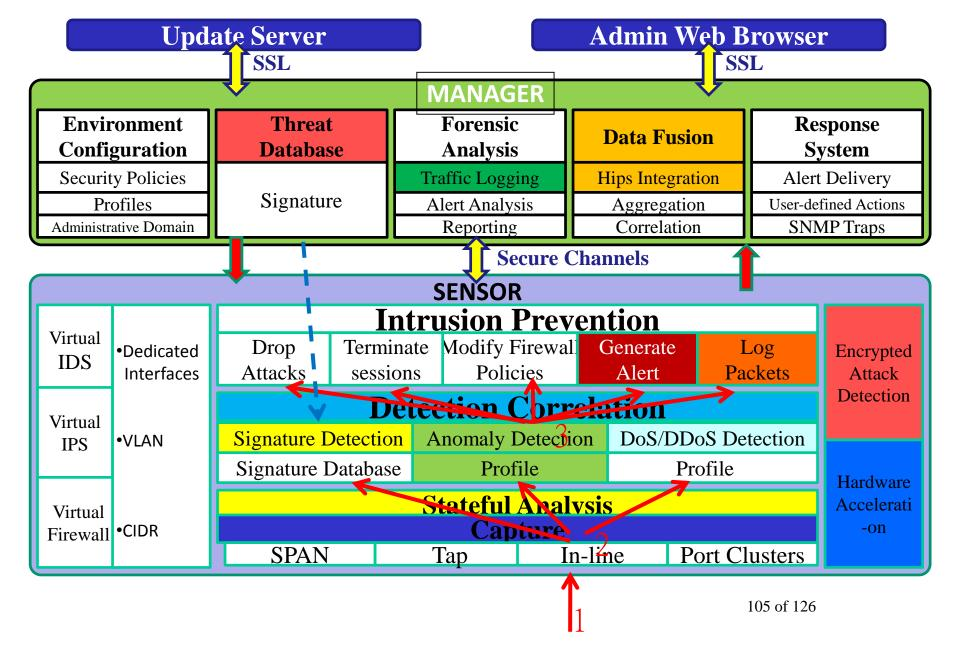


**Copyright 2014 Yeali S. Sun.** All rights reserved. No part of this document may be reproduced, stored in a retrieval system, or 102 transmitted in any form, or by any means without the prior written permission of the author.



**Copyright 2014 Yeali S. Sun.** All rights reserved. No part of this document may be reproduced, stored in a retrieval system, or 103 transmitted in any form, or by any means without the prior written permission of the author.





Copyright 2014 Yeali S. Sun. All rights reserved. No part of this document may be reproduced, stored in a retrieval system, or10transmitted in any form, or by any means without the prior written permission of the author.5

#### 網路管理

- 現今企業組織所面臨的問題:
- 區域網路眾多節點中內,若懷疑某網段有異常 情形時,多用「猜測」及「換換看」的除錯方 式,完全無法達到網管效率
- 無線網路的架設,因無實體線路存在,若某網
   段有異常情形時,不知從何查起
- 無法即時針對網路流量進行分析,即時除錯

**Copyright 2014 Yeali S. Sun.** All rights reserved. No part of this document may be reproduced, stored in a retrieval system, or 106 transmitted in any form, or by any means without the prior written permission of the author.

### 網路管理 (cont'd)

#### ■網路分析儀(Protocol Analyzer)

■網管模組及網路連接器

■當網管人員發現或懷疑某區段網路有異常時,

■可將Protocol Analyzer接上網路,

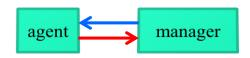
■即時的分析該網段的流量及資料封包,

並藉由"專家系統"快速的找出網路問題所在, 並獲得可能解決方法的提示

**Copyright 2014 Yeali S. Sun.** All rights reserved. No part of this document may be reproduced, stored in a retrieval system, or 107 transmitted in any form, or by any means without the prior written permission of the author.

## 網路管理 (cont'd)

#### ■ RMON2的Agent



■利用management station 連接遠端的 management agent進行跨網際的網路分析及 除錯

#### MIB (Management Information Base)

利用RMON作網路的使用分析,對於網路的 長期使用規劃可以提供正確而有效的分析數 據

**Copyright 2014 Yeali S. Sun.** All rights reserved. No part of this document may be reproduced, stored in a retrieval system, or 108 transmitted in any form, or by any means without the prior written permission of the author.

#### Denial of Service Attacks

**Copyright 2014 Yeali S. Sun.** All rights reserved. No part of this document may be reproduced, stored in a retrieval system, or transmitted in any form, or by any means without the prior written permission of the author.

### Introduction

- Motivated by the widely known February 2000 distributed attacks on Yahoo!, Amazon.com, CNN.com, and other major Web sites.
- A denial of service is characterized by an explicit attempt by an attacker to prevent legitimate users from using resources.
- Even though denial of service attacks have existed for some time, their recent distributed formats have made these attacks *more difficult to prevent*.

# Characteristics of DoS Attacks

- Examples of denial of service attacks include:
  - Attempts to "flood" a network, thereby preventing legitimate network traffic.
  - Attempts to <u>disrupt connections</u> between two machines thereby preventing access to a service.
  - Attempts to prevent a particular individual from accessing a service.
  - Attempts to <u>disrupt service</u> to a specific system or person.

Attacks that Exploit Vulnerability of TCP and IP Protocols!

**Copyright 2014 Yeali S. Sun.** All rights reserved. No part of this document may be reproduced, stored in a retrieval system, or transmitted in any form, or by any means without the prior written permission of the author.

# Example Attacks

- IP Spoofing Attacks
- Source Routing Attacks
- Tiny Fragments Attacks
- Stateful inspection
- Sequence number prediction
- TCP SYN flooding
- The Land Attack IP DOS

Snipping

### Example #1: IP Spoofing Attack

- Attacker 可以自行填寫送出的 IP packet中 source address 的欄位。
- victim 無法知道真正的攻擊來源。
- How to do IP spoofing?
  - Use raw socket
  - 自行算出該 raw packet 的 checksum,以避免 被當成有問題的封包,而被 drop。

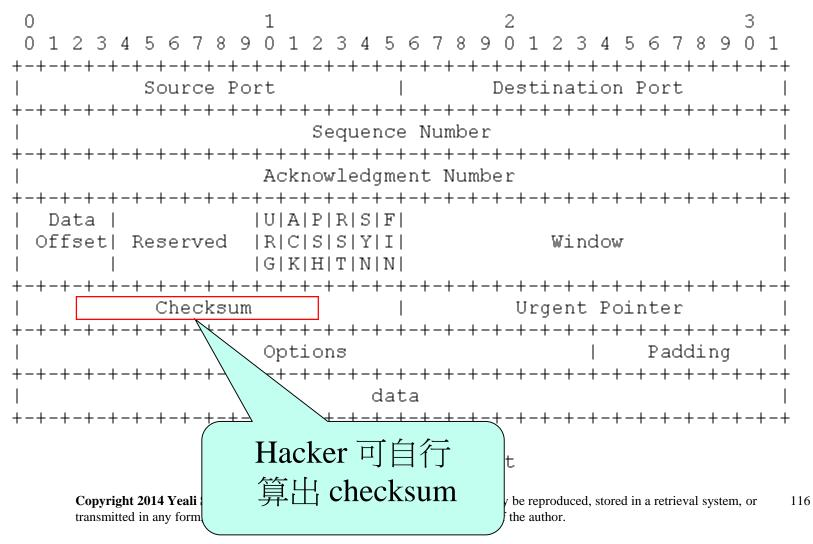
### Example #1: IP Spoofing Attack -IP Header

0 3 1 0 8 9 9 Total Length lVersionl IHL|Type of Service| Identification |Flags| Fragment Offset Header Checksum Time to Live Protocol Source Address Destination Address Options Padding -+-+-+-+-+-+ Examp er Hacker 可自行 算出 checksum Copyright 2014 Yeali S. Sun. All rights reserved. The part of this accument may 115 be reproduced, stored in a retrieval system, or

transmitted in any form, or by any means without the prior written permission of the author.

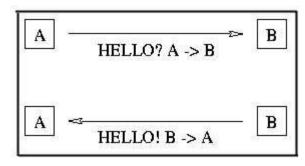
#### Example #1: IP Spoofing Attack -

#### TCP Header

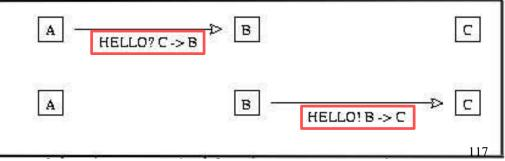


#### Example #1: IP Spoofed Denial-of-Service Attack - "Smurf"

- Use <u>forged</u> ICMP echo request packets sent to IP broadcast addresses.
  - The victim source is flooded with simultaneous replies (1998).
- ICMP Echo/Reply



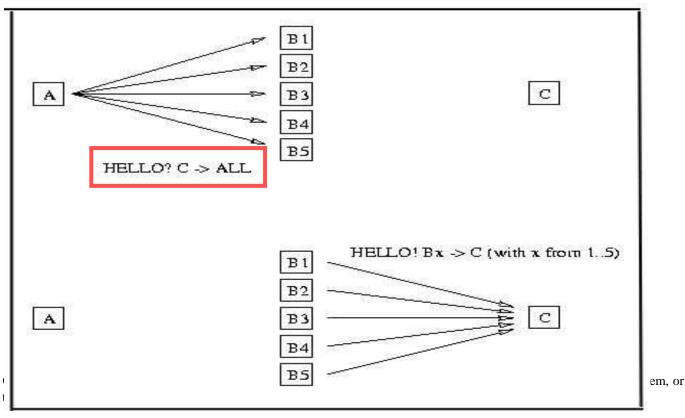
Spoofing Source address



transmitted in any form, or by any means without the prior written permission of the author.

#### Example #1: IP Spoofed Denial-of-Service Attack - "Smurf"

Sending a large amount of ICMP echo traffic to a set of IP broadcast address with a specified spoofing source address.



118

#### Example #1: IP Spoofed Denial-of-Service Attack – auto tools

- Automated tools are used to send <u>attacks</u> to multiple *intermediaries* at the same time.
  - Causing all of the intermediaries to direct their responses to the *same victim*.
- <u>Tools</u> looking for potential intermediaries in attacks.
  - *Routers* that do not filter broadcast traffic (broadcast/multicast storming) and *networks* where multiple hosts respond.

#### Example #1: IP Spoofed Denial-of-Service Attack - performance degradation

- Both the intermediary and victim of the attack may suffer degraded network performance - both on their internal networks or on their connection to the Internet.
- Performance may be degraded to the point that the network cannot be used, i.e. *denial of service*.

# Example Attacks

- IP Spoofing Attacks
- Source Routing Attacks
- Tiny Fragments Attacks
- Stateful inspection
- Sequence number prediction
- TCP SYN flooding
- The Land Attack IP DOS

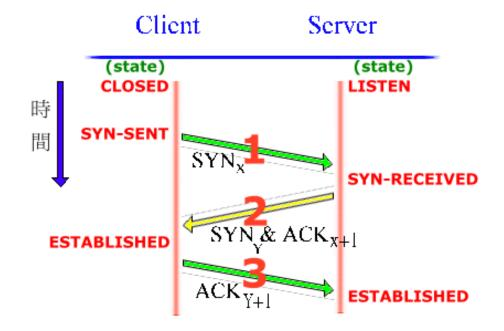
Snipping

#### Example #2: IP-spoofed TCP SYN Flooding Attack

Any system connected to the Internet and providing TCP-based network services (such as a Web server, FTP server, or mail server) is potentially subject to this attack.
 The attack itself is fundamental to the TCP protocol used by all systems.

### Example #2: IP-spoofed TCP SYN Flooding Attack

#### TCP connection establishment



**Copyright 2014 Yeali S. Sun.** All rights reserved. No part of this document may be reproduced, stored in a retrieval system, or 123 transmitted in any form, or by any means without the prior written permission of the author.

### Example #2: IP-spoofed TCP SYN Flooding Attack

■大量的 SYN packet 送往攻擊主機

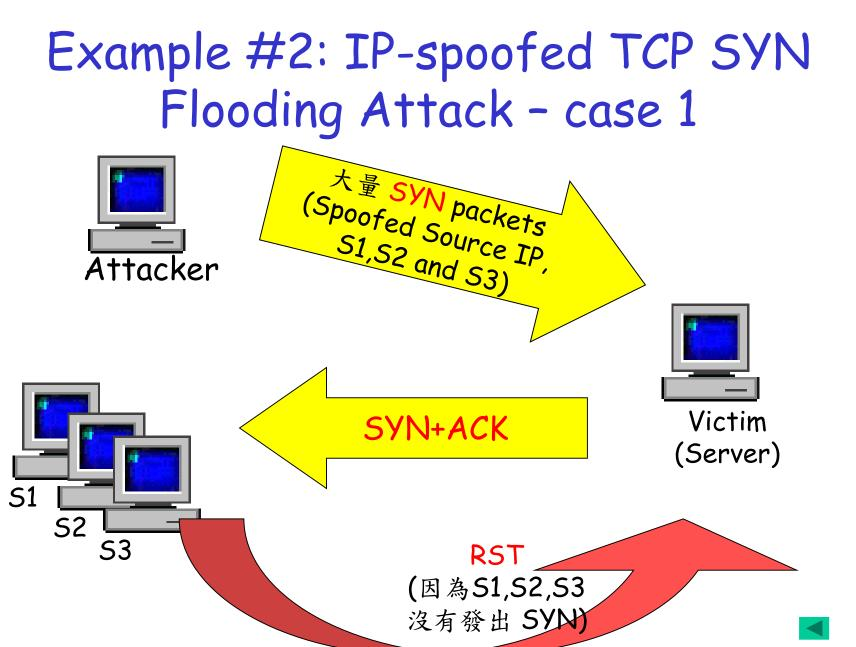
被攻擊主機通常會保留SYN 5~15個連線
 連線通常會被保留在系統的queue中,等
 待連線成功,或者等到timeout時間到達

(一般為75秒)

■ 假如系統接收 connection 的 buffer 滿了, 則新進來的 SYN 會被 drop 掉

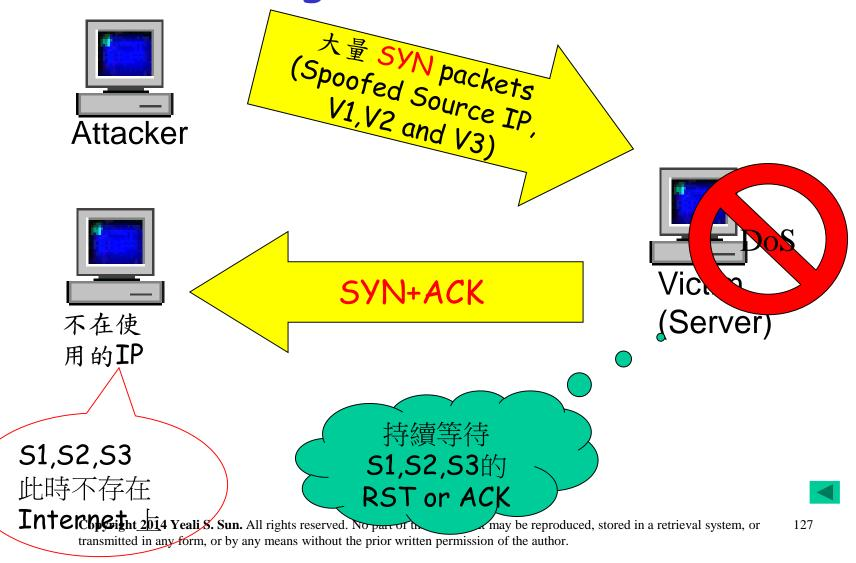
### Example #2: IP-spoofed TCP SYN Flooding Attack

- Attacker 要在送出的 SYN packet上 spoof 來源 IP, 而且這個 IP 要是當時沒有機器使用的 IP。
  - Victim 會對 spoofed source IP 回 SYN+ACK。
  - 如果 spoofing 的 IP 存在,則會回 RST。Victim 收到 RST 會將 queue 中的SYN清除 (<u>example 1</u>)。
  - 如果 spoofing 的 IP 不存在,則 victim 則會等候,造成 DoS (example 2)。
- 因此,選擇當時沒有機器在使用的 IP,可以讓 victim 收不到 RST,而持續等待正常的 ACK, 造成 victim 資源浪費。



**Copyright 2014 Yeali S. Sun.** All rights reserved. No part of this document may be reproduced, stored in a retrieval system, or 126 transmitted in any form, or by any means without the prior written permission of the author.

#### Example #2: IP-spoofed TCP SYN Flooding Attack - case 2



# Example Attacks

- IP Spoofing Attacks
- Source Routing Attacks
- Tiny Fragments Attacks
- Stateful inspection
- Sequence number prediction
- SYN flooding
- The Land Attack IP DOS
- Snipping

### Example #3: The Land/ Latierra Attack

- Attacker sends a packet to a victim machine with the source host/port the same as the destination host/port (IP Spoofing).
- Victim 收到此來源與目的位址相同的封包時, 會無法 正常處理。
- 因為各家作業系統對於這個部分的implementation不同, 造成不同結果:
  - Crash/hang
  - Slow down
- 防止方法:安裝各系統提供的修正更新檔案。

**Copyright 2014 Yeali S. Sun.** All rights reserved. No part of this document may be reproduced, stored in a retrieval system, or 129 transmitted in any form, or by any means without the prior written permission of the author.

# Example Attacks

- IP Spoofing Attacks
- Source Routing Attacks
- Tiny Fragments Attacks
- Stateful inspection
- Sequence number prediction
- SYN flooding
- The Land Attack IP DOS

#### Snipping

# Example #4: Snipping

■ 假設在同一網路上, ×與>透過網路在通訊,
同時間A正在竊聽之間的訊息

■ A可以得到X或Y的 TCP sequence number

■ 接著A送出含有正確的TCP sequence number的 RST packet到X或Y

(spoofed IP packet with X or Y)

■將導致原本X與Y之間的連線中斷-cut off (snip) an on-going TCP connection

# Denial of Service

依照攻擊模式分類:

■ 頻寬阻絕

- UDP Flood Attack
- ICMP Flood Attack
- ICMP Smurf Flood Attack

■ 伺服器癱瘓

- TCP SYN Attack
- File/Socket Descriptor, CPU, Disk, Process 使用過量
- 而這些攻擊,通常都會將自己的來源 IP 隱藏 (IP Spoofing)。

**Copyright 2014 Yeali S. Sun.** All rights reserved. No part of this document may be reproduced, stored in a retrieval system, or 132 transmitted in any form, or by any means without the prior written permission of the author.

# Distributed Denial of Service Attacks

**Copyright 2014 Yeali S. Sun.** All rights reserved. No part of this document may be reproduced, stored in a retrieval system, or transmitted in any form, or by any means without the prior written permission of the author.

# DoS and DDoS

#### Denial of Service (DoS) :

■這種情形就如同某公司電話總機同一時間被 一個人,不停的撥進電話,佔據有限的線路, 導致其他正常使用者沒辦法接通。

#### ■ Distributed DoS (分散式阻絕服務):

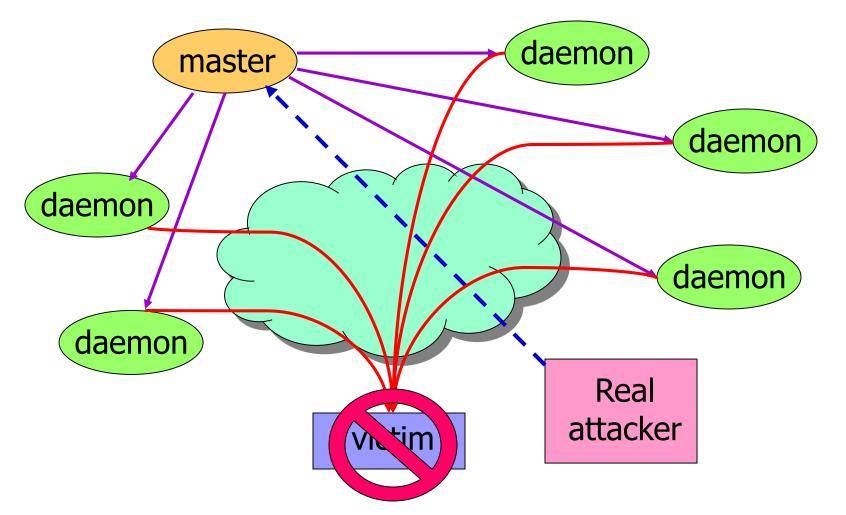
■這種情形就如同某公司電話總機同一時間被 一群人,從各地不停的撥進電話,佔據有限 的線路,導致其他正常使用者沒辦法。

# Distributed Denial of Service (DDoS)

Tools utilize distributed technology to create <u>large</u> <u>networks of hosts</u> capable of launching large coordinated packet flooding denial of service attacks.

#### Examples

- Trinoo
- Tribe flood network (TFN)
- Stacheldraht
- Shaft
- TFN2K
- etc.



The *four* components of a distributed denial of service attack: <u>a real attacker</u>, a <u>control master program</u>, <u>attack</u> <u>daemon</u> and the victim

**Copyright 2014 Yeali S. Sun.** All rights reserved. No part of this document may be reproduced, stored in a retrieval system, or 136 transmitted in any form, or by any means without the prior written permission of the author.

# A DDoS attack is composed of four elements ...

#### Victim

• The **target host** that has been chosen to receive the brunt of the attack.

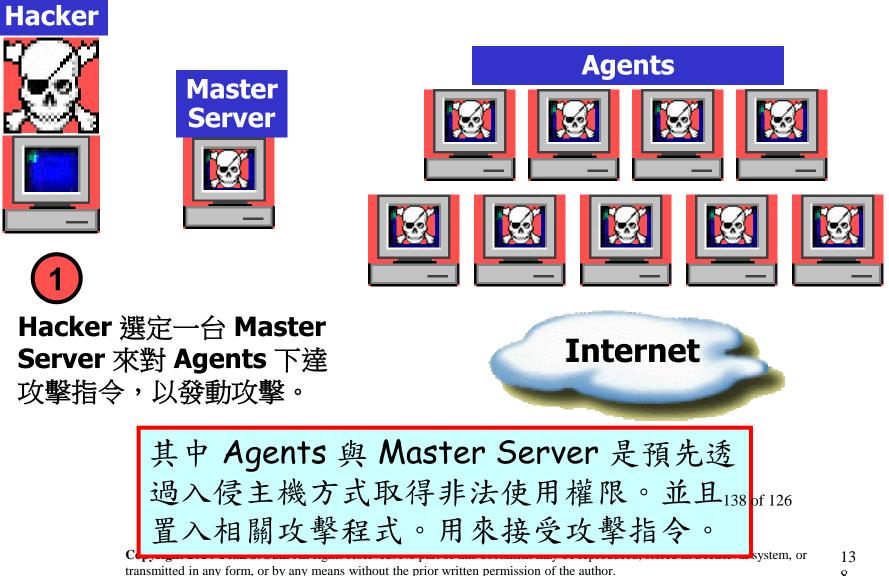
#### Attack daemon agents

- These are agent programs that **actually conduct the attack** on the target victim.
- Deploying these attack daemons requires the attacker to *gain access* and infiltrate (break through secretly) the host computer.
- Control master program
  - Its task is to **coordinate the attack**.

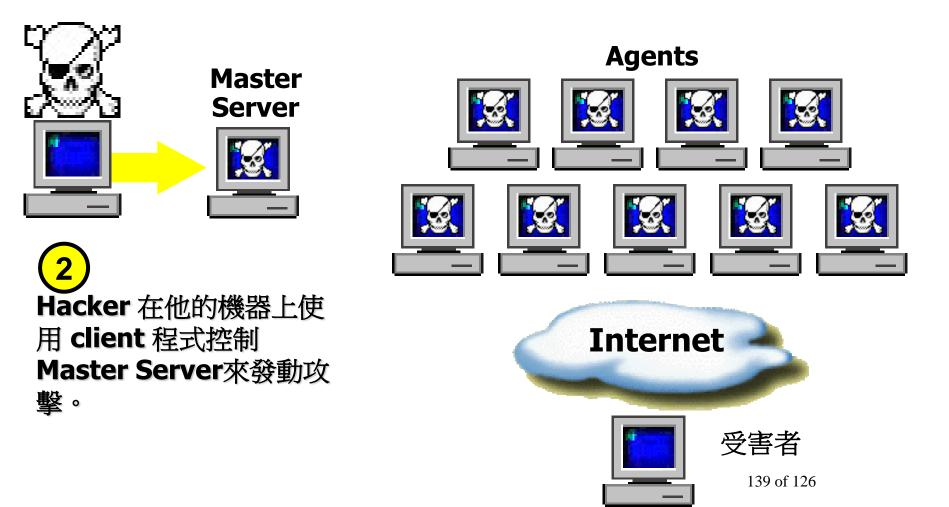
#### Real attacker

• By using a control master program, the real attacker can stay behind the scenes of the attack.

# DDoS Attack (1/4)

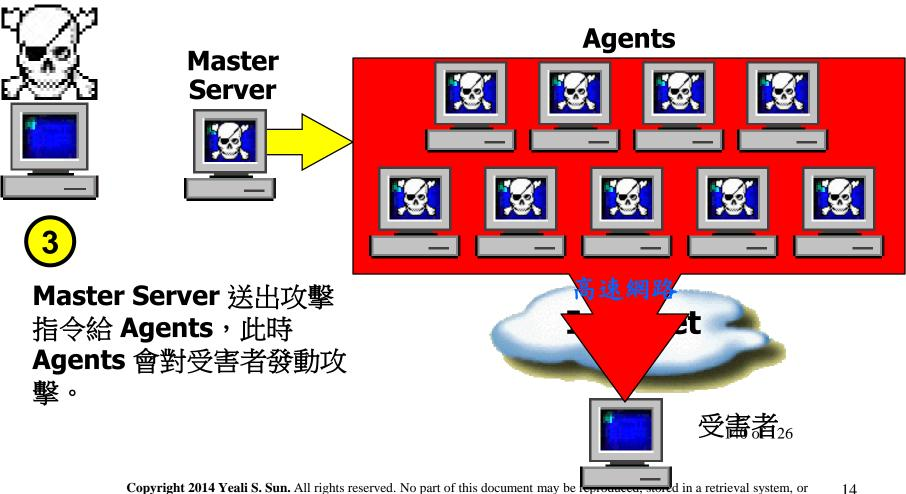


### DDoS Attack (2/4)



Copyright 2014 Yeali S. Sun. All rights reserved. No part of this document may be reproduced, stored in a retrieval system, or13transmitted in any form, or by any means without the prior written permission of the author.9

# DDoS Attack (3/4)



**Copyright 2014 Yeali S. Sun.** All rights reserved. No part of this document may be reproduced, stored in a retrieval system, of transmitted in any form, or by any means without the prior written permission of the author.

# DDoS Attack (4/4)



Master Server



4 受害者此時無法對 正常使用者提供任何的 服務。

# 

Agents

#### **Request Denied**

ht 2014 Yeali S. Sun. All rights reserved. No part of this document may be 正常使用增加 any form, or by any means without the prior written permission of the author.

14 1

受害者26

d in a retrieval system, or

# Attack scenario

- Attacker -> Master : "execute" message
- Master -> Daemons : command
- Daemons -> Victim : attack
- The attacker must study the target's network topology and search for *bottlenecks* and *vulnerabilities* that can be exploited during the attack.

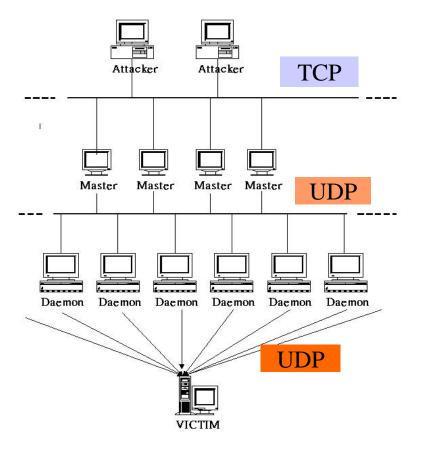
### Trinoo

- A distributed tool used to launch coordinated UDP flood denial of service attacks from many sources.
  - A trinoo network consists of <u>a small number of</u> <u>servers</u>, or *masters*, and <u>a large number of clients</u>, <u>or *daemons*</u>.

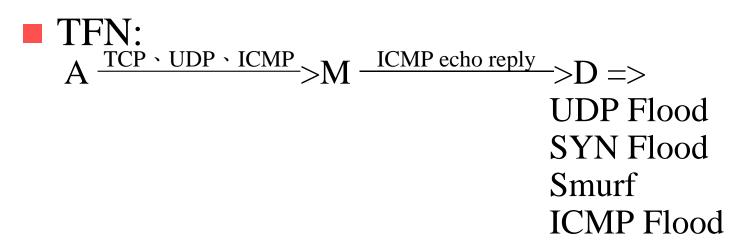
# Trinoo (cont'd)

#### Scenario

- An intruder connects to a trinoo master and instructs that master to launch a denial of service attack against one or more IP addresses.
- The trinoo master communicates with the daemons giving instructions to attack one or more *IP addresses* for a specified *period* of time.
- intruder --> master; destination port 27665/tcp
- master ---> daemons; destination port 27444/udp
- daemons ---> UDP flood to target with randomized destination ports



### DDoS Attacks (1/2)

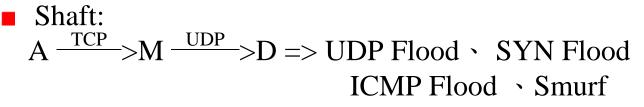


#### Stacheldraht:

# $\begin{array}{l} A \xrightarrow{TCP} M \xrightarrow{TCP \cdot ICMP} D => UDP \ Flood \cdot SYN \ Flood \\ (encrypted) & ICMP \ Flood \cdot Smurf \end{array}$

**Copyright 2014 Yeali S. Sun.** All rights reserved. No part of this document may be reproduced, stored in a retrieval system, or 145 transmitted in any form, or by any means without the prior written permission of the author.

### DDoS Attacks (2/2)



• It has the ability to <u>switch control</u> master servers and ports <u>in</u> real time.

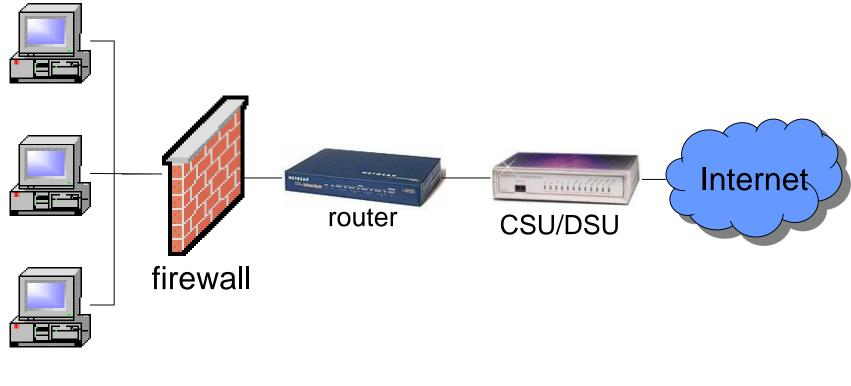
TFN2K: A <u>TCP · UDP · ICMP</u> >M <u>TCP · UDP · ICMP</u> >D =>Smurf (encrypted by a key-based CAST-256) UDP Flood SYN Flood ICMP Flood

- Many observers have stated that there are currently <u>no</u> successful defenses against a fully distributed denial of service attack.
- Nevertheless, there are numerous <u>safety measures</u> to make the network more secure.

- (1) Filtering Routers:
  - Filtering all packets entering and leaving the network protects the network from attacks.
  - The measure requires installing ingress and egress packet filters on all routers.

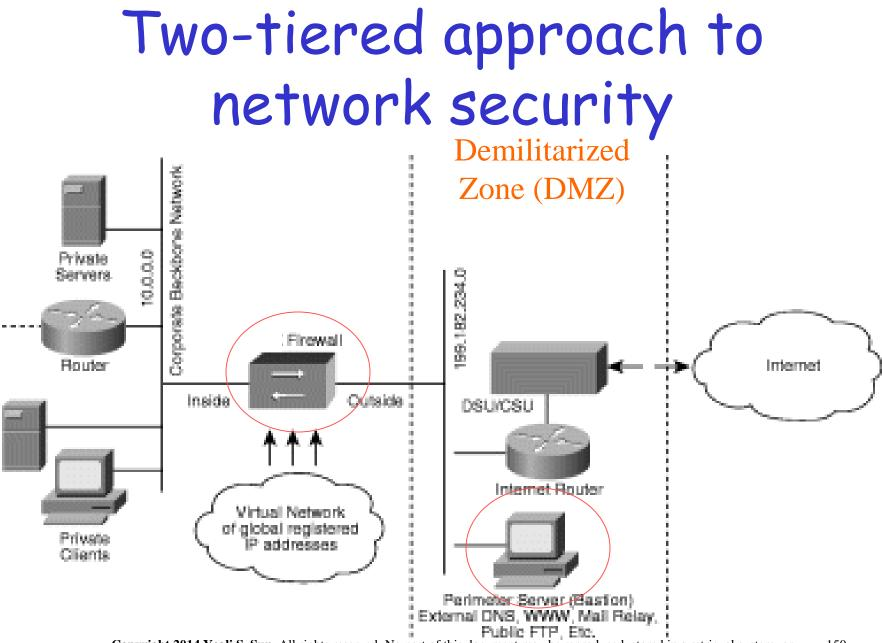
#### IP Traceback

### Packet-Filtering in a Standalone Firewall



LAN

**Copyright 2014 Yeali S. Sun.** All rights reserved. No part of this document may be reproduced, stored in a retrieval system, or 149 transmitted in any form, or by any means without the prior written permission of the author.



**Copyright 2014 Yeali S. Sun.** All rights reserved. No part of this document may be reproduced, stored in a retrieval system, or 150 transmitted in any form, or by any means without the prior written permission of the author.

### (2) Disabling IP Broadcasts:

By disabling IP broadcasts, host computers can no longer be used as amplifiers in ICMP Flood and Smurf attack.

"Traceroute"



- (3) Applying Security Patches:
  - Hosts must be updated with the latest security patches and techniques.
  - Example: Program bugs
    - Web program -- escape code.
    - Buffer overflow

(4) Disable Unused Services:

If network services are unneeded or unused, the service should be disable to prevent tampering and attacks.

### (5) Performing Intrusion detection

- Network *monitoring* is a very good preventive way of guarding against denial of service attacks.
- By *monitoring* traffic patterns, a network can determine when it is under attack, and take the required step to defend itself.
   Passive, off-line

- (6) IETF's IP Security Authentication Header/ Encapsulating Security Payload (AH /ESP) protocols/algorithms to authentication and encrypt data packets.
  - Allows companies to create a virtual private network (VPN) across the Internet or any other packet network.

### Conclusion

- Hackers/Intruders will keep hacking and intruding.
- Administrators should keep systems/networks working.
- Firewall serves as the first-line protection.
- Firewall products mainly differ in their performances

### The end. 😳

**Copyright 2014 Yeali S. Sun.** All rights reserved. No part of this document may be reproduced, stored in a retrieval system, or transmitted in any form, or by any means without the prior written permission of the author.

## Network Address Translation

- NAT, RFC 1631
- To alleviate the problem of IP address depletion
- Address reuse by private networks
  - To map the reusable IP addresses of the leaf domain to the globally unique ones required for communication with hosts on other networks.
- Many proxy server (firewall, router) provides NAT functionality.

## Dynamic Address Allocation

- Mapping between local and global addresses is done dynamically.
- An Internet-bound packet sent by a host on the inside network follows default routes to the inside interface of the Firewall.
- Upon receipt of the outbound packet, the source address is extracted and compared to an internal table of existing translations.
- If the inside host's address does not appear in the translation table, a new entry is created for the host.

## Dynamic Address Allocation (cont'd)

- A a globally unique IP number from the pool of available addresses is assigned to the host.
- The actual translation is accomplished by changing the source address of the packet to this "legal" address.
- The checksums are updated.

• After a user-configurable timeout period, during which there have been no translated packets for a particular address mapping, the entry is removed and the global address is freed for use by another inside host.

**Copyright 2014 Yeali S. Sun.** All rights reserved. No part of this document may be reproduced, stored in a retrieval system, or 160 transmitted in any form, or by any means without the prior written permission of the author.

## FTP Example

- Packet filters have two choices with regard to outbound FTP connections.
- Either leave the entire upper range (greater than 1023) of ports open which allows the file transfer session to take place over the dynamically allocated port, but exposes the internal network, or they can shut down the entire upper range of ports to secure the internal network which blocks other services.
- This trade-off between application support and security is not acceptable to users today.

### Remote Address Dial-In User Service (RADIUS)

**Copyright 2014 Yeali S. Sun.** All rights reserved. No part of this document may be reproduced, stored in a retrieval system, or transmitted in any form, or by any means without the prior written permission of the author.

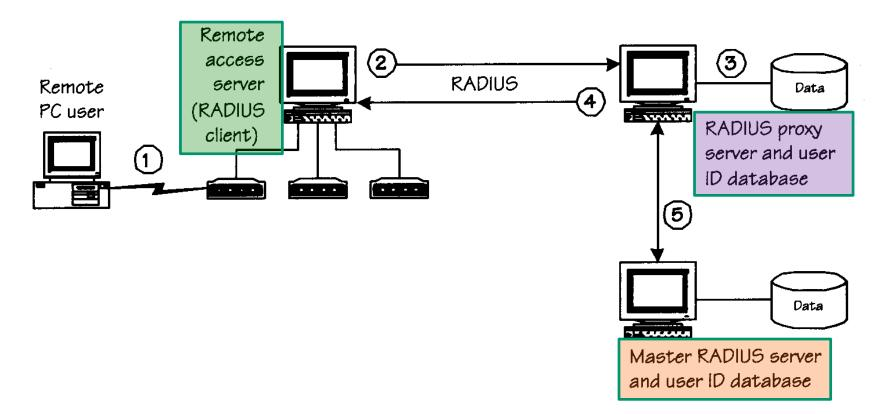
### RADIUS

- Remote Address Dial-In User Service (RADIUS)
- An access server authentication and accounting protocol
- RFC2058 (protocol specification) and RFC 2059 (accounting)
- Use UDP protocol
  - RADIUS implementation provides the functions of server availability, retransmission and timeouts

# RADIUS (cont'd)

#### A client/server protocol

- client: Network Access Server (NAS)
- server: a daemon process running on some UNIX or NT machine
- Server can act as a proxy to RADIUS server



(1) User dials in to remote access server.

Back

2 Using the RADIUS protocol, the remote access server, a RADIUS client, sends requests for authentication/ authorization to the proxy server. 3) The authentication server checks request against its user ID database. (4) Via RADIUS, the proxy server instructs the remote access server to grant (or deny) the user access.

**5** The Master RADIUS server periodically updates the user database in the proxy server as heeded₅

FIGURE 6.6 Interactions among a RADIUS server, proxy server, and clients.