

#### An Introduction to the Z Notation

(Based on [J.Woodcock and J.Davies 1996; J.M. Spivey 1998])

Willy Chang

Dept. of Information Management National Taiwan University

December 4, 2014

#### **Agenda**



- 😚 What Is Formal Specification
- 😚 What Is Z Notation
  - Mathematical Language
  - 🌻 Schema Language
- 📀 Example: the Birthday Book
- 😚 Strengthening the Specification
- 😚 Implementing the Birthday Book

#### What is Formal Specification



- Use mathematical notation to describe in a precise way the properties which an information system must have, without unduly constraining the way in which these properties are achieved.
- Formal specifications describe what the system must do without saying how it is to be done.
- A formal specification can serve as a single, reliable reference point for those
  - 🌻 who investigate the customer's needs,
  - 🌻 who implement programs to satisfy those needs,
  - 🌻 who test the results, and
  - 🌞 who write instruction manuals for the system.

#### **Specification Qualities**



A good specification should be

- abstract and complete.
- 😯 clear and unambiguous.
- 😚 concise and comprehensible.
- easy to maintain and cost-effective.

#### **Agenda**



- 📀 What Is Formal Specification
- 🚱 What Is Z Notation
  - Mathematical Language
  - 🌻 Schema Language
- 📀 Example: the Birthday Book
- 😚 Strengthening the Specification
- 😚 Implementing the Birthday Book

#### What is Z Notation



- Z (pronounced Zed) is a formal specification language used for describing and modeling computing systems.
- The Z notation is based on
  - The mathematical language is used to describe objects and their properties. (e.g., sets, logic, and relations)
  - Mathematical objects and their properties can be collected together in schema. The schema language is used to describe the state of a system, and the ways in which that state may change.
  - The theory of refinement: the mathematical data types of specification to be implemented by more computer-oriented data type in a design.

#### What is Z Notation



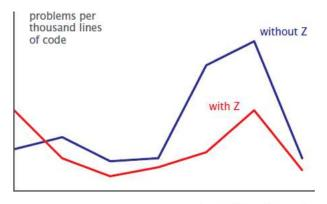
#### We can use Z to

- describe data structures.
- 😚 model system state.
- 😚 explain design intentions.
- 📀 verify development steps.

#### What is Z Notation



#### Qualitative Results



stage of development

### Mathematical Language



- Sets
- Relations
- Functions
- Numbers and finiteness



- Set comprehension: Given any non-empty set s, we can define a new set by considering only those elements of s that satisfy some property p.
- $\odot$  Denote the set of elements x in s that satisfy predicate p.

$$\{x: s \mid p\}$$

Example: suppose that a red car is seen driving away from the scene of a crime. If *Person* denotes the set of all people, then the set to consider is given by

 $\{x : Person \mid x \text{ drives a red car}\}$ 



- Term comprehension:
  - We may also describe a set of objects constructed from certain elements of a given set.
- Denote the set of all expressions e such that x is drawn from s and satisfies p.

$$\{x: s \mid p \bullet e\}$$

Example: In order to pursue their investigation of the crime, the authorities require a set of addresses to visit. This set is given by

 $\{x : Person \mid x \text{ drives a red car} \bullet address(x)\}$ 



◆ A comprehension without a term part is equivalent to one in which the term is the same as the bound variable:

$$\{x: s \mid p\} == \{x: s \mid p \bullet x\}$$

The comprehension without a predicate part is equivalent to the one with the predicate true:

$$\{x:s\bullet e\} == \{x:s\mid true\bullet e\}$$



 $\odot$  Denote the set of expression e formed as x and y range over a and b, respectively, and satisfy predicate p.

$$\{x:a;\ y:b\mid p\bullet e\}$$

Example: an eyewitness account has established that the driver of the red car had an accomplice, and that this accomplice left a copy of the Daily Mail at the scene:

```
\{x : Person; \ y : Person \mid x \text{ is associated with } y \land x \text{ drives a red car} \land y \text{ reads the Daily Mail } \bullet x\}
```



Power set:

If a is a set, then the set of all subsets of a is called the *power* set of a, and written  $\mathbb{P}$  a.

- Example:
  - $P \{x,y\} = \{ \emptyset, \{x\}, \{y\}, \{x,y\} \}$
  - $# \{1,2,3,4\} \in \mathbb{P} \mathbb{N}$



Cartesian product :

If X and Y are sets, then the Cartesian product  $X \times Y$  is the set of all possible ordered pairs (x,y), where x is an element of X and y is an element of Y:

$$X \times Y = \{(x, y) \mid x \in X \text{ and } y \in Y\}$$

Example:



Types:

A type is a maximal set, at least within the confines of the current specification.

The Z notation has a single built-in type: the set of all integers  $\mathbb{Z}$ :

$$\mathbb{Z} = \{...,-3,-2,-1,0,1,2,3,...\}$$

- $\bullet$  Any other types may be constructed from  $\mathbb{Z}$ , or from user-defined basic types.
- Every expression that appears in Z specification is associated with a unique type, and if the expression is defined, then the value of the expression is a member of its type.



Binary relations

Denotes the set of all relations between X and Y:

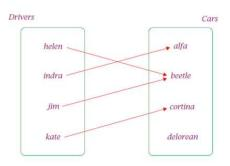
$$X \leftrightarrow Y == \mathbb{P}(X \times Y)$$

Maplet

The pair (x,y) can be written as  $x \mapsto y$ .

$$\begin{bmatrix}
[X,Y] \\
-\mapsto -: X \times Y \to X \times Y \\
\forall x: X; y: Y \bullet x \mapsto y = (x,y)
\end{bmatrix}$$





 $\_drives\_: Drivers \leftrightarrow Cars$ 

 $drives = \{helen \mapsto beetle, indra \mapsto alfa, jim \mapsto beetle, kate \mapsto cortina\}$ 





For a relation

$$R: X \leftrightarrow Y$$

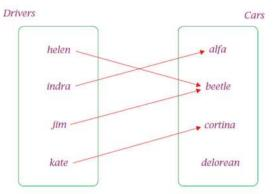
its domain and range could be represented as:

$$\mathrm{dom}\, R = \{x: X;\ y: Y\mid x\mapsto y\in R\bullet x\}$$

$$\operatorname{ran} R = \{x : X; \ y : Y \mid x \mapsto y \in R \bullet y\}$$



Omain and Range Example: Function-Drives



 $dom\ drives = \{helen, indra, jim, kate\}$   $ran\ drives = \{alfa, beetle, cortina\}$ 



Omain Subtraction

$$A \triangleleft R = \{x : X; \ y : Y \mid x \mapsto y \in R \land x \notin A \bullet x \mapsto y\}$$

 $\{Indra \mapsto alfa, Jim \mapsto beetle, Kate \mapsto cortina\}$ 



- **③** Domain dom  $R = \{x : X; \ y : Y \mid x \mapsto y \in R \bullet x\}$
- $\P$  Range  $\operatorname{ran} R = \{x : X; \ y : Y \mid x \mapsto y \in R \bullet y\}$
- Observation Domain Restriction  $A \lhd R = \{x : X; \ y : Y \mid x \mapsto y \in R \land x \in A \bullet x \mapsto y\}$
- Range Restriction  $R \triangleright B = \{x : X; \ y : Y \mid x \mapsto y \in R \land y \in B \bullet x \mapsto y\}$
- Range Subtraction  $R \triangleright B = \{x : X; \ y : Y \mid x \mapsto y \in R \land y \notin B \bullet x \mapsto y\}$

# Mathematical Language: Functions



#### Partial functions

From X to Y is a relation that maps each element of X to at most one element of Y. The element of Y, if it exists, is written f(x).

$$X \to Y == \{f : X \leftrightarrow Y \mid \forall x : X; \ y_1, y_2 : Y \bullet (x \mapsto y_1) \in f \land (x \mapsto y_2) \in f \Rightarrow y_1 = y_2\}$$

#### Total functions

The set of total functions are partial functions whose domain is the whole of X. They relate each element of X to exactly one element of Y.

$$X \rightarrow Y == \{f : X \rightarrow Y \mid \text{dom } f = X\}$$



### Mathematical Language: Functions



- Partial Functions: each element of the source set is mapped to at most one element of the target.
  - Total Functions: each element of the source set is mapped to some element of the target.
- Injective (1 to 1): each element of the domain is mapped to a different element of the target.
  - $\stackrel{\longleftarrow}{=} \longrightarrow : partial, injective functions$
  - 🌞 퍼 : total, injective functions
- Surjective (onto): the range of the function is the whole of the target
  - 🌻 🛶 : partial, surjective functions
  - 🌻 🛶 : total, surjective functions
- Bijective (1 to 1 correspondence): both injective and surjective
  - 🌻 → : total, bijective functions

### Mathematical Language: Functions



Overriding

If f and g are functions of the same type, then  $f \oplus g$  is a function that agrees with f everywhere outside the domain of g; but agrees with g where g is defined.

$$\begin{bmatrix}
 [X, Y] \\
 - \oplus - : (X \leftrightarrow Y) \times (X \leftrightarrow Y) \rightarrow (X \leftrightarrow Y) \\
 \forall f, g : X \leftrightarrow Y \bullet \\
 f \oplus g = (\text{dom } g \lessdot f) \cup g
 \end{bmatrix}$$

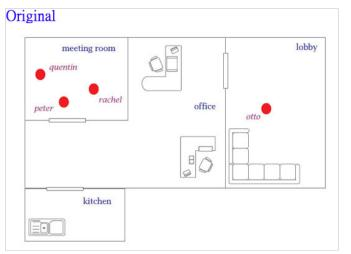
$$names' = names \oplus \{i \mapsto v\}$$

# **Overriding**



Take this function for example:

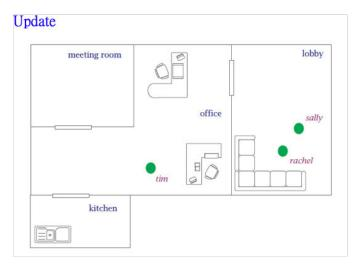
where\_is  $\in$  Person  $\Rightarrow$  Location



### **Overriding**



 $update = \{rachel \rightarrow lobby, sally \rightarrow lobby, tim \rightarrow office\}$ 

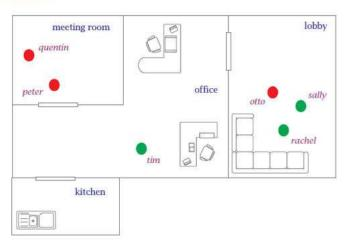


### **Overriding**



#### $where\_now = where\_is \oplus update$

#### Override



# Mathematical Language: Numbers and finiteness

Natural numbers

$$\mathbb{N} == \{ n : \mathbb{Z} \mid n \geq 0 \}$$

Strictly positive integers

$$\mathbb{N}_1 == \mathbb{N} \setminus \{0\}$$

#### **Agenda**



- 😚 What Is Formal Specification
- 😚 What Is Z Notation
  - Mathematical Language
  - 🌞 Schema Language
- 📀 Example: the Birthday Book
- Strengthening the Specification
- 😚 Implementing the Birthday Book



We can write the text of a schema in one of two the following two forms:

```
__Name _____
declaration
constraint
```

or

$$Name \stackrel{\frown}{=} [declaration \mid constraint]$$



$$Name = [a : \mathbb{Z}; c : \mathbb{P} \mathbb{Z} \mid c \neq \phi \land a \in c]$$

#### Name

 $a:\mathbb{Z}$ 

 $c: \mathbb{P} \mathbb{Z}$ 

 $c \neq \phi$   $a \in c$ 



We can use the language of schemas to describe the state of a system, and operation upon it.

Suppose that the state of a system is modeled by the following schema

State			
a : A			
b : B			
	_		
P			



To describe an operation upon the state, we use two copies of *State*: one representing the state before the operation; the other representing the state afterwards.

State'	
a' : A	
b' : B	
P[a'/a, b'/b]	
[ / / / ]	

The constraint part of the schema is modified to reflect the new names of the state variables.



Then we can describe an operation by including both *State* and *State*' in the declaration part of a schema. For example,

$\_$ Operation		
Operation   State		
State'		
i? : I		
o! : O		

The behavior of the operation is described in the constraint part of the schema.

Note that the schema also includes an input component of type *I* and an output component of type *O*.



When a schema name appears in a declaration part of a schema, the result is a merging of declarations and a conjunction of constraints.

OperationOne	
State	
State'	
_ Operation Two	
OperationTwo a, a': A	
b, b' : B	
D	
P[a'/a,b'/b]	



 $\Delta$  *Schema* can be applied whenever we wish to describe an operation that may change the state.

 $_{\Delta}$  Schema  $_{\Delta}$  Schema Schema'

**E** Schema can be applied whenever we wish to describe an operation that does not change the state.

 $\Xi$  Schema  $\Delta$  Schema heta Schema = heta Schema'

Note: heta here means the valuation of variables in the schema.



- Different aspects of the state can be described as separate schemas; these schemas may be combined in various ways using schema operators:
  - The logical schema operators:

V \_\_

∀

 $\exists$ 

The relational schema operators:

 $_{\S}$  —Sequential composition

 $\gg$  – Piping



- $\bullet$  If S and T are two schemas, then their conjunction  $S \wedge T$  is a schema
  - 🌻 whose declaration is a merge of the two declarations.
  - 🐡 whose constraint is a conjunction of the two constraints.
- $\bigcirc$  Their disjunction  $S \lor T$  is a schema
  - 🌻 whose declaration is a merge of the two declarations.
  - 🌻 whose constraint is a disjunction of the two constraints.





The schema  $S \wedge T$  (conjunction) is equivalent to

```
__S ∧ T _____
a : A
b : B
c : C
P ∧ Q
```

The schema  $S \vee T$  (disjunction) is equivalent to

### **Agenda**



- 😚 What Is Formal Specification
- 😚 What Is Z Notation
  - Mathematical Language
  - 🌻 Schema Language
- 📀 Example: the Birthday Book
- 😚 Strengthening the Specification
- 😚 Implementing the Birthday Book



#### Basic three functions:

- Add new birthday-name record.
- 📀 Find the birthday of a person.
- Give a date, return names of people whose birthday is exactly that day.



Given basic types:

[NAME, DATE]

Use a schema to describe the state of the birthday book:

```
BirthdayBook.
known · ℙ NAMF
birthday : NAME → DATE
known = dom birthday
```

- 😚 known is the set of names with birthdays recorded.
- birthday is a function when applied to certain names, gives the birthdays associated with them.
- fraction is relationship which is true in every state of the system.



One possible state of the system has three people in the set *known*, with their birthdays recorded by the function *birthday*:

```
known = \{Cindy, Randy, John\}

birthday =

\{Cindy \mapsto 7/5,

Randy \mapsto 11/5,

John \mapsto 6/2\}.
```

The invariant is satisfied, because *birthday* records a date for exactly the three names in *known*.



BirthdayBook \_

known :  $\mathbb{P}$  NAME

 $birthday: NAME \rightarrow DATE$ 

known = dom birthday

BirthdayBook'

 $known' : \mathbb{P} NAME$ 

 $birthday' : NAME \rightarrow DATE$ 

 $known' = dom \ birthday'$ 



Specify an operation to add new birthday-name record:

```
\_AddBirthday \_\_\_\_
\Delta BirthdayBook
name?: NAME
date?: DATE
name? \notin known
birthday' = birthday \cup \{name? \mapsto date?\}
```



We can prove  $known' = known \cup \{name?\}$  from the specification of AddBirthday, using the invariants on the state before and after the operation:

#### known'

```
= \operatorname{dom} \operatorname{birthday'} \qquad \qquad [\operatorname{invariant\ after}] \\ = \operatorname{dom}(\operatorname{birthday} \cup \{\operatorname{name?} \mapsto \operatorname{date?}\}) \\ \qquad \qquad [\operatorname{spec.\ of\ } \operatorname{AddBirthday}] \\ = \operatorname{dom} \operatorname{birthday} \cup \operatorname{dom} \{\operatorname{name?} \mapsto \operatorname{date?}\} \\ \qquad \qquad [\operatorname{fact\ about\ dom}] \\ = \operatorname{dom} \operatorname{birthday} \cup \{\operatorname{name?}\} \qquad \qquad [\operatorname{fact\ about\ dom}] \\ = \operatorname{known} \cup \{\operatorname{name?}\}. \qquad \qquad [\operatorname{invariant\ before}]
```

Note: Laws of Domain  $\operatorname{dom}\{Q \cup R\} = \operatorname{dom}\{Q\} \cup \operatorname{dom}\{R\}$   $\operatorname{dom}\{x_1 \mapsto y_1,..,x_1 \mapsto x_n\} = \{x_1,..,x_n\}$ 

- 4 ロ ト 4 個 ト 4 恵 ト 4 恵 ト - 夏 - か Q ()



#### Find the birthday of a person:



Give a date, return names of people whose birthday is exactly that day.

Remind

*∃BirthdayBook* today?: DATE

names! · P NAMF

 $names! = \{n : known \mid birthday(n) = today?\}$ 



To finish the specification, we must say what state the system is in when it is first started. This is the initial state of the system, and it also is specified by a schema:

### **Agenda**



- 😚 What Is Formal Specification
- 😚 What Is Z Notation
  - Mathematical Language
  - 🌻 Schema Language
- 😚 Example: the Birthday Book
- Strengthening the Specification
- 😚 Implementing the Birthday Book



- A correct implementation of our specification will faithfully record birthdays and display them, so long as there are no mistakes in the input. But the specification has a serious flaw:
  - 🌻 add a birthday for someone already known to the system.
  - 🌻 find the birthday of someone not known.
- The specification we have described clearly and concisely the behavior for correct input, and modifying it to describe the handling of incorrect input could only make it obscure.



- Better solution :
  - describe, separately from the first specification, the errors which might be detected and the desired responses to them.
  - # use schema operators (e.g.,  $\land$ ,  $\lor$ ) to combine the two descriptions into a stronger specification.
- Add an extra output *result*! to each operation on the system. When an operation is successful, this output will take the value *ok*, but it may take other values when an error is detected. The following free type definition defines *REPORT* to be a set containing exactly these three values:

 $REPORT ::= ok \mid already\_known \mid not\_known$ 

### Free Type



- Free type adds nothing to the power of Z, but it makes it easier to describe recursive structures such as lists and trees.
- $\bigcirc$  A *free type T* is defined as follows:

$$T ::= c_1 \mid ... \mid c_m \mid d_1 \langle \langle E_1 \rangle \rangle \mid ... \mid d_n \langle \langle E_n \rangle \rangle$$

where disjoint  $\langle \{c_1\}, ..., \{c_m\}, \operatorname{ran} d_1, ..., \operatorname{ran} d_n \rangle$ ,  $c_1, ..., c_m$  are constant expressions,  $d_1, ..., d_m$  are constructor functions, and

 $E_1, ..., E_m$  are expressions that may depend on set T.

#### Free Type Example



- Example:
  - The following free type definition, with seven distinct constants, is a structure of colors of the rainbow:

$$\textit{Colors} ::= \textit{red} \mid \textit{orange} \mid \textit{yellow} \mid \textit{green} \mid \textit{blue} \mid \textit{indigo} \mid \textit{violet}$$

The following *free type* definition introduces a new type constructed using a single constant zero and a single constructor function succ:

$$nat ::= zero \mid succ \langle \langle nat \rangle \rangle$$

This type has a structure which is exactly that of the natural numbers (zero corresponds to 0, and succ corresponds to the function +1).



We can define a schema Success which just specifies that the result should be *ok*:

```
__Success_____
result! : REPORT
result! = ok
```

Then we can combine AddBirthday operation with Success by conjunction operator  $\land$ :

#### AddBirthday ∧ Success

This describes an operation for correct input.



Here is an operation which produces the report *already\_known* when its input *name*? is already a member of *known*:

```
AlreadyKnown

≡BirthdayBook

name? : NAME

result! : REPORT

name? ∈ known

result! = already_known
```

We can combine this description with the previous one to give a specification for a robust version of *AddBirthday*:

 $RAddBirthday \cong (AddBirthday \land Success) \lor AlreadyKnown.$ 



```
RAddBirthday.
\Delta Birthday Book
name? · NAMF
date?: DATE
result!: REPORT
(name? ∉ known ∧
    birthday' = birthday \cup \{name? \mapsto date?\} \land
    result! = ok) \lor
(name? \in known \land
    birthday' = birthday \land
    result! = already\_known)
```



A robust version of the *FindBirthday* operation must be able to report if the input name is not known:

```
NotKnown

EBirthdayBook

name?: NAME

result!: REPORT

name? ∉ known

result! = not_known
```

The robust operation either behaves as described by *FindBirthday* and reports success, or reports that the name was not known:

 $\textit{RFindBirthday} \ \widehat{=} \ (\textit{FindBirthday} \ \land \ \textit{Success}) \ \lor \ \textit{NotKnown}.$ 



The *Remind* operation never results in an error, so the robust version need only add the report of success.

 $RRemind \cong Remind \land Success$ 

### **Agenda**



- 😚 What Is Formal Specification
- 😚 What Is Z Notation
  - Mathematical Language
  - 🌻 Schema Language
- 😚 Example: the Birthday Book
- Strengthening the Specification
- 😚 Implementing the Birthday Book



- When a program is developed from a specification, two sorts of design decision usually need to be taken:
  - The data described by mathematical data types in the specification must be implemented by data structures of the programming language
  - The operations described by predicates in the specification must be implemented by algorithms expressed in a programming language
- Refinement:
  - Data refinement relates an abstraction data type (e.g., sets) to a concrete data type (e.g., arrays).
  - Operation refinement converts a specification of an operation on a system into an implementable program (e.g., a procedure).



• We choose to represent the birthday book with two arrays, which might be declared by:

names: array [1..] of NAME dates: array [1..] of DATE

 $\bullet$  These arrays can be modeled mathematically by functions from the set  $\mathbb{N}_1$  of strictly positive integers to *NAME* or *DATE*:

 $names : \mathbb{N}_1 \to NAME$  $dates : \mathbb{N}_1 \to DATE$ 



The element names[i] of the array is simply the value names(i) of the function, and the assignment names[i] := v is exactly described by the specification:

$$names' = names \oplus \{i \mapsto v\}$$



We describe the state space of the program as a schema. There is another variable *hwm* (for 'high water mark'); it shows how much of the arrays is in use.

BirthdayBook

 $known: \mathbb{P} NAME$ 

 $birthday: NAME \rightarrow DATE$ 

known = dom birthday

BirthdayBook1

 $\begin{array}{l} \textit{names} : \mathbb{N}_1 \rightarrow \textit{NAME} \\ \textit{dates} : \mathbb{N}_1 \rightarrow \textit{DATE} \end{array}$ 

 $hwm: \mathbb{N}$ 

 $\forall i, j : 1..hwm \bullet i \neq j \Rightarrow names(i) \neq names(j)$ 



We can document this with a schema Abs (abstraction schema) that defines the abstraction relation between the abstract state space BirthdayBook and the concrete state space BirthdayBook1:

```
Abs = BirthdayBook \\ BirthdayBook1 \\ \hline known = \{i : 1..hwm \bullet names(i)\} \\ \forall i : 1..hwm \bullet birthday(names(i)) = dates(i) \\ \hline
```



To add a new name, we increase *hwm* by one, and fill in the name and date in the arrays:

```
\triangle AddBirthday1 \triangle BirthdayBook name?: NAME date?: DATE \forall i: 1...hwm ullet name? 
eq names(i) hwm' = hwm + 1 names' = names \oplus \{hwm' \mapsto names?\} dates' = dates \oplus \{hwm' \mapsto date?\}
```

```
Note: Relationships of AddBirthday name? \notin known birthday' = birthday \cup {name? \mapsto date?}
```

### **Correct Implementation**



- Suppose Aop is a schema describing a specification and Cop is a schema describing the action of a program. Abs relates abstract and concrete states.
- A concrete schema is a correct implementation of abstract schema when
  - pre Aop ∧ Abs ⇒ pre Cop (ensures that the concrete operation terminates whenever the abstract operation is guaranteed to terminate)
  - pre Aop ∧ Abs ∧ Cop ⇒ (∃ Astate' Abs' ∧ Aop ) (ensures that the state after the concrete operation represents one of those abstract states in which the abstract operation could terminate)
- In this situation we shall write Spec 

  Ref
  (The sign '

  '

  is the sign of refinement relation.)



- To show that AddBirthday1 is a correct implementation of AddBirthday, we have the following two proof obligations.
  - $\ref{pre}$  pre AddBirthday  $\land$  Abs  $\Rightarrow$  pre AddBirthday1
  - $t ilde{*}$   $\mathsf{pre}\ \mathsf{AddBirthday} \land \mathsf{Abs} \land \mathsf{AddBirthday}1 \Rightarrow \mathsf{Abs'} \land \mathsf{AddBirthday}$

#### The First Statement



- The pre AddBirthday is name? ∉ known.
  The pre AddBirthday1 is
  ∀ i : 1..hwm names? ≠ names(i).
  Abs tells us that known = {i : 1..hwm names(i)}.
- **⊙** This given  $name? \notin known \land known = \{i : 1..hwm names(i)\}$   $\Rightarrow \forall i : 1..hwm names? \neq names(i)$
- So the first proof obligation pre AddBirthday  $\land$  Abs  $\Rightarrow$  pre AddBirthday 1 is true.

#### The Second Statement



- Think about the concrete states before and after an execution of AddBirthday1, and the abstract states they represent according to Abs.
- The two concrete states are related by AddBirthday1, and we must show that the two abstract states are related as prescribed by AddBirthday:

Prove that  $birthday' = birthday \cup \{name? \mapsto date?\}$ 

# The Second Statement (Cont'd)



The domains of these two functions are the same, because

```
dom birthday'
    = known'
                                                    [invariant after]
    = \{i : 1..hwm' \bullet names'(i)\}
                                                       [from Abs']
    = \{i : 1..hwm \bullet names'(i)\} \cup \{names'(hwm')\}
                                                 [hwm'=hwm+1]
    = \{i : 1..hwm \bullet names(i)\} \cup \{names?\}
                     [names' = names \oplus \{ hwm' \mapsto names? \}]
    = known \cup \{names?\}
                                                        [from Abs]
    = dom birthday \cup \{names?\}
                                                  [invariant before]
```

Note: Laws of Domain  $dom\{x_1 \mapsto y_1, ..., x_1 \mapsto x_n\} = \{x_1, ..., x_n\}$ 

# The Second Statement (Cont'd)



There is no change in the part of arrays which was in use before the operation.

So for all i in the range 1..hwm:

$$names'(i) = names(i) \land dates'(i) = dates(i)$$

ullet For any i in this range,

```
birthday'(names'(i))
= dates'(i) [from Abs']
= dates(i) [dates unchanged]
= birthday(names(i)) [from Abs]
```

# The Second Statement (Cont'd)



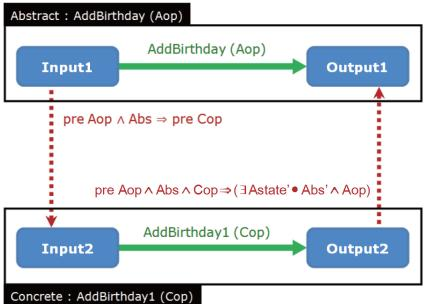
• For the new name, stored at index hwm' = hwm + 1

```
birthday'(names?)
= birthday'(names'(hwm[mames'(hwm') = name?]
= dates'(hwm') [from Abs']
= date? [spec. of Addbirthday1]
```

- The second proof obligation pre
   AddBirthday ∧ Abs ∧ AddBirthday 1 ⇒ Abs' ∧ AddBirthday is also true.
- It shows that both of the proof obligation is true, so we can conclude that AddBirthday1 is a correct implementation of AddBirthday.

# Refinement of the Birthday Book







The second operation, *FindBirthday*, is implemented by the following operation, again described in terms of the concrete state:

```
FindBirthday1
\Xi BirthdayBook
name?: NAME
date!: DATE
\exists i: 1...hwm \bullet name? = names(i) \land date! = dates(i)
```

#### Check the pre-conditions and output

```
date! = dates(i) [spec. of FindBirthday1]
= birthday(names(i)) [from Abs]
= birthday(name?) [spec. of FindBirthday1]
```

Note: Relationships of FindBirthday name?  $\in$  known date! = birthday(name?)



The operation *Remind* poses a new problem, because its output cards is a set of names. Here is a schema *AbsCards* that defines the abstraction relation:

```
AbsCards \_ cards: \mathbb{P}\ NAME cardlist: \mathbb{N}_1 \rightarrow NAME ncards: \mathbb{N} cards = \{i: 1..ncards \bullet cardlist(i)\}
```



The concrete operation can now be described: it produces as outputs *cardlist* and *ncards*:

```
Remind1 EBirthdayBook1 today?: DATE cardlist!: \mathbb{N}_1 \rightarrow NAME ncards!: \mathbb{N} \{i: 1..ncards! \bullet cardlist!(i)\} = \{j: 1..hwm \mid dates(j) = today? \bullet names(j)\}
```

```
Note: Relationships of Remind names! = \{n : known \mid birthday(n) = today?\}
```



The initial state of the program has hwm = 0:

```
__InitBirthdayBook1 ____
BirthdayBook1
hwm = 0
```

#### known

Note: Relationships of *InitBirthdayBook*  $known = \emptyset$ 





Thank you for listening