

Turing Machines

(Based on [Sipser 2006, 2013])

Yih-Kuen Tsay

Department of Information Management National Taiwan University

Turing Machines



- Finite and pushdown automata are too restricted to serve as models of general-purpose computers.
- ◆ A Turing machine is similar to a finite automaton but with an unlimited and unrestricted memory—an infinite tape. It has a tape head that can read and write symbols and move around on the tape.
- A Turing machine can do everything that a real computer (as we know it) can do.
- Nonetheless, there are problems that no Turing machines, and hence no real computers, can solve.

Turing Machines (cont.)



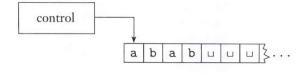


FIGURE **3.1** Schematic of a Turing machine

An Example Turing Machine



Let $B = \{w \# w \mid w \in \{0,1\}^*\}$. A Turing machine M_1 for B may work as follows:

- Scan the input to be sure that it contains a single # symbol. If not, reject.
- Zig-zag across the tape to corresponding positions on either side of the # symbol to check whether these positions contain the same symbol. If they do not, *reject*.
 Cross off symbols as they are checked.
- 3. When all symbols to the left of # have been crossed off, check for any remaining symbols to the right of the #. If any symbols remain, *reject*; otherwise, *accept*.






FIGURE 3.2 Snapshots of Turing machine M_1 computing on input 011000#011000

Formal Definition of a TM



Definition (3.3)

A **Turing machine** is a 7-tuple $(Q, \Sigma, \Gamma, \delta, q_0, q_{\text{accept}}, q_{\text{reject}})$, where Q, Σ , and Γ are all finite sets and

- 1. Q is the set of states,
- 2. Σ is the input alphabet, where the *blank* symbol $\square \notin \Sigma$,
- 3. Γ is the tape alphabet, where $\Box \in \Gamma$ and $\Sigma \subseteq \Gamma$,
- 4. $\delta: Q \times \Gamma \longrightarrow Q \times \Gamma \times \{L, R\}$ is the transition function,
- 5. $q_0 \in Q$ is the start state,
- 6. $q_{\text{accept}} \in Q$ is the accept state, and
- 7. $q_{\text{reject}} \in Q$ is the reject state.

Configurations of a TM



- As a TM computes, changes occur in
 - 1. the current state,
 - 2. the current tape contents, and
 - 3. the current head location.
- A setting of these three items is called a **configuration** of the TM.
- We write uqv to denote the configuration where
 - the current state is q,
 - 2. the current tape contents is uv, and
 - 3. the current head location is the first symbol of v.

(The tape contains only blanks following the last symbol of v.)

Configurations of a TM (cont.)



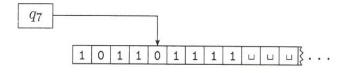


FIGURE 3.4

A Turing machine with configuration $1011q_701111$

Configurations of a TM (cont.)



- $\bigcirc q_0 w$ is the *start configuration* on input w.
- $ightharpoonup uq_{
 m reject} v$ is a rejecting configuration.
- Accepting and rejecting configurations are halting configurations.

Computation of a TM



Configuration C_1 yields configuration C_2 if the Turing machine can legally go from C_1 to C_2 in a single step:

- 1. uaq_ibv yields uq_jacv if $\delta(q_i,b)=(q_j,c,L)$.
- 2. uaq_ibv yields $uacq_jv$ if $\delta(q_i,b)=(q_j,c,R)$.
- 3. q_ibv yields q_jcv if $\delta(q_i,b)=(q_j,c,L)$.
- 4. q_ibv yields cq_jv if $\delta(q_i,b)=(q_j,c,R)$.

(uaq_i is considered equivalent to $uaq_{i\sqcup}$.)

Computation of a TM (cont.)



- A Turing machine *accepts* input w if a sequence of configurations C_1, C_2, \ldots, C_k exists where
 - 1. C_1 the start configuration on w,
 - 2. C_i yields C_{i+1} , and
 - 3. C_k is an accepting configuration.
- The collection of strings that M accepts is the language of M, or the language recognized by M, denoted L(M).

Decidable Languages



Definition (3.5)

A language is **Turing-recognizable** (also called *recursively* enumerable) if some Turing machine recognizes it.

- A Turing machine can fail to accept an input by entering the q_{reject} state and rejecting, or by looping (not halting).
- 😚 A machine is called a *decider* if it halts on all inputs. A decider that recognizes some language is said to *decide* the language.

Definition (3.6)

A language is **Turing-decidable**, or simply **decidable** (also called recursive), if some Turing machine decides it.

Example Turing Machines



 $A = \{0^{2^n} \mid n \ge 0\}$. A decider M_2 for A can be defined to work as follows:

- 1. Sweep left to right across the tape, crossing off every second 0.
- 2. If in stage 1 the tape contained a single 0, accept.
- 3. If in stage 1 the tape contained more than one 0 and the number of 0s was odd, *reject*.
- 4. Return head to the left-hand end of the tape.
- 5. Go to stage 1.



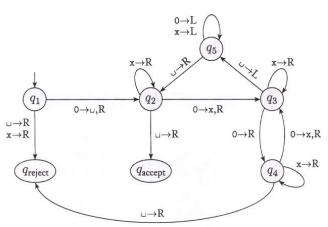


FIGURE 3.8 State diagram for Turing machine M_2



 $B = \{w \# w \mid w \in \{0,1\}^*\}$. A decider M_1 for B can be defined to work as follows:

- Scan the input to be sure that it contains a single # symbol. If not, reject.
- Zig-zag across the tape to corresponding positions on either side of the # symbol to check whether these positions contain the same symbol. If they do not, *reject*.
 Cross off symbols as they are checked.
- 3. When all symbols to the left of the # have been crossed off, check for any remaining symbols to the right of the #. If any symbols remain, *reject*; otherwise, *accept*.



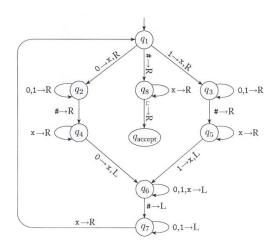


FIGURE 3.10 State diagram for Turing machine M_1



$$C = \{a^i b^j c^k \mid i \times j = k \text{ and } i, j, k \ge 1\}$$
. A decider M_3 for C :

- 1. Scan the input to be sure that it is a member of $aa^*bb^*cc^*$ and reject if it isn't.
- 2. Return the head to the left-hand end of the tape.
- 3. Cross off an *a* and scan to the right until a *b* occurs. Shuttle between the *b*'s and *c*'s, crossing off one of each until all *b*'s are gone.
- 4. Restore the crossed off *b*'s and repeat Stage 3 if there is another *a* to cross off.
- 5. If all a's and c's are crossed off, accept; otherwise, reject.



$$E = \{ \#x_1 \#x_2 \# \cdots \#x_l \mid x_i \in \{0, 1\}^* \text{ and } x_i \neq x_j \text{ (for } i \neq j) \}.$$

- 1. Place a mark on top of the leftmost tape symbol. If that symbol was not a #, *reject*.
- 2. Scan right to the next # and place a second mark on top of it. If no # occurs before a blank, accept.
- 3. Compare, by zig-zagging, the two strings to the right of the marked #'s. If they are equal, *reject*.
- 4. Move the second mark to the next # symbol. If not doable, move the first mark to the next # to its right and the second mark to the # after that. If not doable, accept.
- 5. Go to Stage 3.

Variants of Turing Machines



- Alternative definitions of Turing machines abound, including versions with *multiple tapes* or with *nondeterminism*. They are called *variants* of the Turing machine model.
- The original model and its reasonable variants all have the same power—they recognize the same class of languages.
- To show that two models are equivalent, we simply need to show that we can *simulate* one by the other.

Multitape Turing Machines



- A *multitape Turing machine* is like an ordinary Turing machine with several tapes.
- Each tape has its own head for reading and writing. Initially the input appears on tape 1 and the others start out blank.
- The transition function is changed to allow for reading, writing, and moving the heads on all the tapes simultaneously. Formally,

$$\delta: Q \times \Gamma^k \longrightarrow Q \times \Gamma^k \times \{L, R, S\}^k,$$

where k is the number of tapes.

Multitape Turing Machines (cont.)



Theorem (3.13)

Every multitape Turing machine has an equivalent single-tape Turing machine.

A single tape TM S can simulate a k-tape M:

1. S "formats" its tape to represent all k tapes of M:

$$\# \overset{\bullet}{w_1} w_2 \cdots w_n \# \overset{\bullet}{\sqcup} \# \overset{\bullet}{\sqcup} \# \cdots \#$$

- 2. To simulate a single move of M, S scans its tape to determine the symbols under the virtual heads. Then S makes a second pass to update the tapes according to M's transition function.
- 3. Whenever a virtual head is moved to the right onto a #, S writes a blank symbol on this tape cell and shifts the tape contents from this cell one unit to the right.

Multitape Turing Machines (cont.)



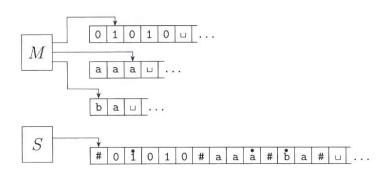


FIGURE **3.14**Representing three tapes with one

Nondeterministic Turing Machines



- A nondeterministic Turing machine is defined in the expected way.
- 🕝 The transition function of a nondeterministic TM has the form

$$\delta: Q \times \Gamma \longrightarrow \mathcal{P}(Q \times \Gamma \times \{L, R\}).$$

- The computation of a nondeterministic TM is a tree whose branches correspond to different possibilities for the machine.
- If some branch of the computation leads to the accept state, the machine accepts its input.

23 / 38



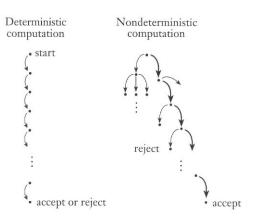


FIGURE 1.28

Deterministic and nondeterministic computations with an accepting branch



Theorem (3.16)

Every nondeterministic TM has an equivalent deterministic TM.

- The idea is to have a deterministic TM *D* try all possible branches of the given nondeterministic TM *N*'s computation.
- \bigcirc D searches, in a breadth first manner, N's computation tree for an accepting configuration.






FIGURE **3.17** Deterministic TM D simulating nondeterministic TM N



D has three tapes:

- lacksquare Tape 1 always contains the input string and is never altered.
- Tape 2 maintains a copy of N's tape on some branch of its nondeterministic computation.
- ◆ Tape 3 keeps track of D's location in N's nondeterministic computation tree.

Enumerators



- Some people use the term recursively enumerable language for Turing-recognizable language.
- An enumerator is a Turing machine with an attached printer. Every time the Turing machine wants to add a string to the output list, it sends the string to the printer.
- The language enumerated by an enumerator E is the collection of all the strings that E eventually prints out.
- Moreover, E may generate the strings of the language in any order, possibly with repetitions.

Enumerators (cont.)



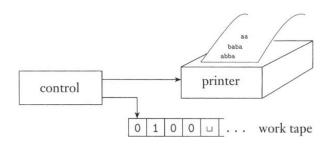


FIGURE **3.20** Schematic of an enumerator

Enumerators (cont.)



Theorem (3.21)

A language is Turing-recognizable if and only if some enumerator enumerates it.

To recognize the language enumerated by E, a TM M works as follows:

- 1. Run E. Every time that E outputs a string, compare it with the input w.
- 2. If w appears in the output of E, accept.

Enumerators (cont.)



To enumerate the language recognized by M, an enumerator E works as follows:

- 1. Repeat Steps 2 and 3 for $i = 1, 2, 3, \ldots$
- 2. Run M for i steps on each input, s_1, s_2, \ldots, s_i .
- 3. If any computations accept, print out the corresponding s_j .

Hilbert's Tenth Problem



- A polynomial is a sum of terms, where each term is a product of variables and a constant.
- For example, $6x^3yz^2 + 3xy^2 x^3 10$ is a polynomial with four terms over variables x, y, and z.
- Let $D = \{p \mid p \text{ is a polynomial with an integral root}\}.$
- Hilbert's tenth problem (rephrased): "Is there an algorithm for determining D?"
- Proving that no algorithm exists for a particular task requires a precise definition of algorithm.



10. Determination of the solvability of a Diophantine equation. Given a diophantine equation with any number of unknown quantities and with rational integral numerical coefficients: To devise a process according to which it can be determined by a finite number of operations whether the equation is solvable in rational integers.

Note: The kind of process that Hilbert looked after is "effective procedure" and is nowadays referred to as "computer algorithm" or simply "algorithm."

"Effective" Procedures



A procedure *M* is considered effective if the following hold:

- 1. M contains a finite number of exact instructions (each being expressed with a finite number of symbols);
- 2. M will, if carried out without error, always produce the desired result in a finite number of steps;
- M can (in practice or in principle) be carried out by a human being unaided by any machinery save paper and pencil;
- 4. M demands no insight or ingenuity on the part of the human being carrying it out.

Note: excerpted from "The Church-Turing Thesis" of *Stanford Encyclopedia of Philosophy*.

34 / 38

The Definition of Algorithm



- All models of a general-purpose computer turn out to be at best equivalent in power to the Turing machine, as long as they satisfy certain reasonable requirements.
- This has an important philosophical corollary: Even though there are many different computational models, the class of algorithms that they describe is unique.
- The Church-Turing thesis says that the intuitive notion of an algorithm corresponds to the formal definition of a Turing machine.

Describing Turing Machines



Three possible levels of detail:

- A formal description spells out in full the Turing machine's states, transition function, and so on.
- In an *implementation description*, we use natural language prose to describe the way that the Turing machine moves its head and the way that it stores data on its tape.
- In a *high-level description*, we use natural language prose to describe an algorithm, ignoring the implementation model.

An Example High-Level Description



Let $A = \{ \langle G \rangle \mid G \text{ is a connected undirected graph} \}$. The following is a high-level description of a TM M that decides A:

M = "On input $\langle G \rangle$, the encoding of a graph G:

- 1. Select the first node of G and mark it.
- 2. Repeat Step 3 until no new nodes are marked.
- 3. For each node in G, mark it if it is attached by an edge to a node that is already marked.
- 4. Scan all the nodes of *G* to determine whether they all are marked. If they are, *accept*; otherwise, *reject*."

An Example High-Level Description (cont.)



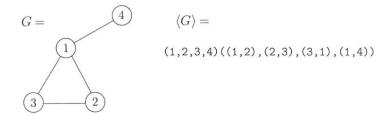


FIGURE 3.24 A graph G and its encoding $\langle G \rangle$