

Regular Languages (Based on [Sipser 2006, 2013])

Yih-Kuen Tsay

Department of Information Management National Taiwan University

Yih-Kuen Tsay (IM.NTU)

Regular Languages

Theory of Computing 2018 1 / 75

- 3

(日) (同) (日) (日) (日)

Finite Automata



What is a computer?

- Real computers are complicated.
- To set up a manageable mathematical theory of computers, we use an idealized computer called a *computational model*.
- The *finite automaton* (finite-state machine) is the simplest of such models.
- It represents a computer with an extremely limited amount of memory.

(日) (周) (三) (三)



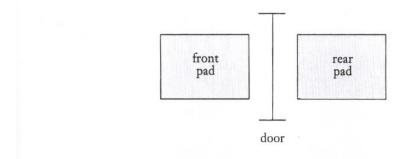


FIGURE 1.1 Top view of an automatic door

Source: [Sipser 2006]

Yih-Kuen Tsay (IM.NTU)

Regular Languages

Theory of Computing 2018 3 / 75

3

(日) (同) (日) (日) (日)



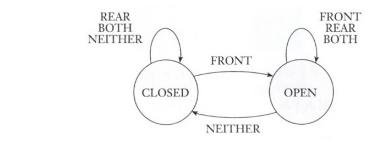


FIGURE **1.2** State diagram for automatic door controller

Source: [Sipser 2006]

Yih-Kuen Tsay (IM.NTU)

Regular Languages

Theory of Computing 2018 4 / 75

3

(日) (周) (三) (三)



input	signal
mput	Burn

		NEITHER	FRONT	REAR	BOTH
state	CLOSED	CLOSED	OPEN	CLOSED	CLOSED
	OPEN	CLOSED	OPEN	OPEN	OPEN

FIGURE 1.3

State transition table for automatic door controller

Source: [Sipser 2006]

Yih-Kuen Tsay (IM.NTU)

Regular Languages

Theory of Computing 2018 5 / 75

- 3



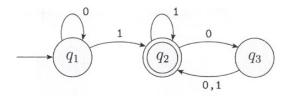


FIGURE 1.4 A finite automaton called M_1 that has three states

Source: [Sipser 2006]

Yih-Kuen Tsay (IM.NTU)

Regular Languages

Theory of Computing 2018 6 / 75

(日) (同) (日) (日)

Formal Definition



- Though state diagrams are easier to grasp intuitively, we need the formal definition, too.
- A formal definition is precise so as to resolve any uncertainties about what is allowed in a finite automaton.
- 😚 It also provides notation for concise and clear expression.

Definition (1.5)

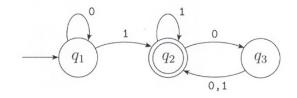
A *finite automaton* is a 5-tuple $(Q, \Sigma, \delta, q_0, F)$, where

- 1. Q is a finite set of *states*,
- 2. Σ is a finite set of symbols (the *alphabet*),
- 3. $\delta: Q \times \Sigma \longrightarrow Q$ is the *transition function*,
- 4. $q_0 \in Q$ is the *start* state, and
- 5. $F \subseteq Q$ is the set of *accept* states.

イロト 不得下 イヨト イヨト 二日

Formal Definition (cont.)







Source: [Sipser 2006]

A machine accepts a string if the machine stops at an accept state after processing/reading the string symbol by symbol. For instance, M_1 accepts 011 and 010100.

Yih-Kuen Tsay (IM.NTU)

Regular Languages

Theory of Computing 2018 8 / 75

Definition of *M*₁



Formally, $M_1 = (Q, \Sigma, \delta, q_1, F)$, where 1. $Q = \{q_1, q_2, q_3\},\$ 2. $\Sigma = \{0, 1\},\$ 0 $q_1 \mid q_1 \mid q_2$ 3. δ is given as $q_3 q_2$ q_2 , q_3 q_2 q_2 4. q_1 is the start state, and 5. $F = \{q_2\}.$

Yih-Kuen Tsay (IM.NTU)

Regular Languages

Theory of Computing 2018 9 / 75

3

- 4 同 6 4 日 6 4 日 6

Language Recognizers



- \clubsuit Let A be the set of all strings that a machine M accepts.
- We say that A is the *language of machine* M and write L(M) = A.
- We also say that M recognizes A (or that M accepts A).
- A machine is said to accept the empty language Ø if it accepts no strings.

(日) (周) (三) (三)

Language Recognizers



- \bigcirc Let A be the set of all strings that a machine M accepts.
- We say that A is the *language of machine* M and write L(M) = A.
- We also say that M recognizes A (or that M accepts A).
- A machine is said to accept the empty language Ø if it accepts no strings.
- Regarding the example automaton M₁, L(M₁) = {w | w contains at least one 1 and an even number of 0s follow the last 1}.

イロト 不得 トイヨト イヨト 二日



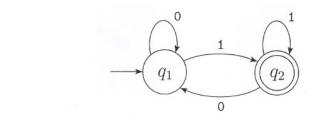


FIGURE 1.8 State diagram of the two-state finite automaton M_2

Source: [Sipser 2006]

Yih-Kuen Tsay (IM.NTU)

Regular Languages

Theory of Computing 2018 11 / 75

(人間) トイヨト イヨト



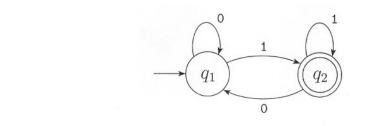


FIGURE 1.8 State diagram of the two-state finite automaton M_2

Source: [Sipser 2006]

Note: $L(M_2) = \{w \mid w \text{ ends in a } 1\}$

Yih-Kuen Tsay (IM.NTU)

・ 同 ト ・ ヨ ト ・ ヨ ト



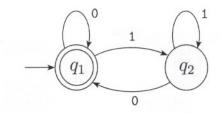


FIGURE 1.10

State diagram of the two-state finite automaton M_3

Source: [Sipser 2006]

Yih-Kuen Tsay (IM.NTU)

Regular Languages

Theory of Computing 2018 12 / 75

(日) (周) (三) (三)



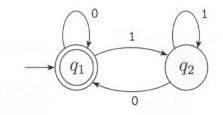


FIGURE **1.10**

State diagram of the two-state finite automaton M_3

Source: [Sipser 2006]

Note: $L(M_3) = \{w \mid w \text{ is the empty string or ends in a } 0\}$

Yih-Kuen Tsay (IM.NTU)

Regular Languages

(日) (周) (三) (三)



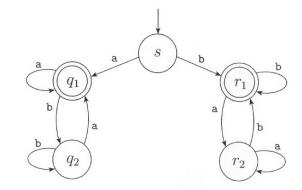


FIGURE 1.12 Finite automaton M_4

Source: [Sipser 2006]

Yih-Kuen Tsay (IM.NTU)

Regular Languages

Theory of Computing 2018 13 / 75

3

- 4 同 6 4 日 6 4 日 6



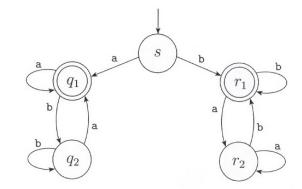


FIGURE 1.12 Finite automaton M_4

Source: [Sipser 2006]

Note: M_4 accepts strings that start and end with the same symbol.

Yih-Kuen Tsay (IM.NTU)

Regular Languages

Theory of Computing 2018 13 / 75



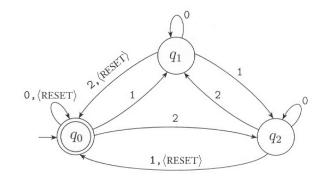


FIGURE **1.14** Finite automaton M_5

Source: [Sipser 2006]

Yih-Kuen Tsay (IM.NTU)

Regular Languages

Theory of Computing 2018 14 / 75

3

- 4 同 6 4 日 6 4 日 6

Formal Definition of Computation



We already have an informal idea of how a machine computes, i.e., how a machine accepts or rejects a string. Below is a formalization.

- Let $M = (Q, \Sigma, \delta, q_0, F)$ be a finite automaton and $w = w_1 w_2 \dots w_n$ be a string over Σ .
- We say that *M* accepts *w* if a sequence of states r_0, r_1, \ldots, r_n exists such that

1.
$$r_0 = q_0$$
,
2. $\delta(r_i, w_{i+1}) = r_{i+1}$ for $i = 0, 1, ..., n-1$, and
3. $r_n \in F$.

イロト 不得下 イヨト イヨト 二日



Definition (1.16)

A language is called a *regular language* if some finite automaton recognizes it.

😚 There are a few alternatives for defining regular languages.

😚 We will see some of them and show that they are all equivalent.

イロト 不得下 イヨト イヨト 二日

Designing Finite Automata



The "reader as automaton" method:

- 1. Determine the necessary information needed to be remembered about the string as it is being read.
- 2. Represent the information as a finite list of possibilities and assign a state to each of the possibilities.
- 3. Assign the transitions by seeing how to go from one possibility to another upon reading a symbol.
- 4. Set the start state to be the state corresponding to the possibility associated with having seen 0 symbols so far.
- 5. Set the accept states to be those corresponding to possibilities where you want to accept the input read so far.

Yih-Kuen Tsay (IM.NTU)






FIGURE 1.18 The two states q_{even} and q_{odd}

Source: [Sipser 2006]

Yih-Kuen Tsay (IM.NTU)

Regular Languages

Theory of Computing 2018 18 / 75

< ロ > < 同 > < 回 > < 回 > < 回 > < 回 > < 回 > < 回 > < 回 > < 回 > < 回 > < 回 > < 回 > < 回 > < 回 > < 回 > < 回 > < 回 > < 回 > < 回 > < 回 > < 回 > < 回 > < 回 > < 回 > < 回 > < 回 > < 回 > < 回 > < 回 > < 回 > < 回 > < 回 > < 回 > < 回 > < 回 > < 回 > < 回 > < 回 > < 回 > < 回 > < 回 > < 回 > < 回 > < 回 > < 回 > < 回 > < 回 > < 回 > < 回 > < 回 > < 回 > < 回 > < 回 > < 回 > < 回 > < 回 > < 回 > < 回 > < 回 > < 回 > < 回 > < 回 > < 回 > < 回 > < 回 > < 回 > < 回 > < 回 > < 回 > < 回 > < 回 > < 回 > < 回 > < 回 > < 回 > < 回 > < 回 > < 回 > < 回 > < 回 > < 回 > < 回 > < 回 > < 回 > < 回 > < 回 > < 回 > < 回 > < 回 > < 回 > < 回 > < 回 > < 回 > < 回 > < 回 > < 回 > < 回 > < 回 > < 回 > < 回 > < 回 > < 回 > < 回 > < 回 > < 回 > < 回 > < 回 > < 回 > < 回 > < 回 > < 回 > < 回 > < 回 > < 回 > < 回 > < 回 > < 回 > < 回 > < 回 > < 回 > < 回 > < 回 > < 回 > < 回 > < 回 > < 回 > < 回 > < 回 > < 回 > < 回 > < 回 > < 回 > < 回 > < 回 > < 回 > < 回 > < 回 > < 回 > < 回 > < 回 > < 回 > < 回 > < 回 > < 回 > < 回 > < 回 > < 回 > < 回 > < 回 > < 回 > < 回 > < 回 > < 回 > < 回 > < 回 > < 回 > < 回 > < 回 > < 回 > < 回 > < 回 > < 回 > < 回 > < 回 > < 回 > < 回 > < 回 > < 回 > < 回 > < 回 > < 回 > < 回 > < 回 > < 回 > < 回 > < 回 > < 回 > < 回 > < 回 > < 回 > < 回 > < 回 > < 回 > < 回 > < 回 > < 回 > < 回 > < 回 > < 回 > < 回 > < 回 > < 回 > < 回 > < 回 > < □ > < □ > < □ > < □ > < □ > < □ > < □ > < □ > < □ > < □ > < □ > < □ > < □ > < □ > < □ > < □ > < □ > < □ > < □ > < □ > < □ > < □ > < □ > < □ > < □ > < □ > < □ > < □ > < □ > < □ > < □ > < □ > < □ > < □ > < □ > < □ > < □ > < □ > < □ > < □ > < □ > < □ > < □ > < □ > < □ > < □ > < □ > < □ > < □ > < □ > < □ > < □ > < □ > < □ > < □ > < □ > < □ > < □ > < □ > < □ > < □ > < □ > < □ > < □ > < □ > < □ > < □ > < □ > < □ > < □ > < □ > < □ > < □ > < □ > < □ > < □ > < □ > < □ > < □ > < □ > < □ > < □ > < □ > < □ > < □ > < □ > < □ > < □ > < □ > < □ > < □ > < □ > < □ > < □ > < □ > < □ > < □ > < □ > < □ > < □ > < □ > < □ > < □ > < □ > < □ > < □ > < □ > < □ > < □ > < □ > < □ > < □ > < □ > < □ > < □ > < □ > < □ > < □ > < □ > < □ > < □ > < □ > < □ > < □ > < □ > < □ > < □ > < □ > < □ > < □ > < □ > < □ > < □ > < □ > < □ > < □ > < □ > < □ > < □ > < □ > < □ > < □ > < □ > < □ > < □ > < □ >



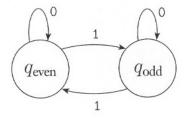


FIGURE 1.19 Transitions telling how the possibilities rearrange

Source: [Sipser 2006]

Yih-Kuen Tsay (IM.NTU)

Regular Languages

Theory of Computing 2018 19 / 75

(日) (同) (三) (三)



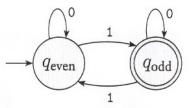


FIGURE **1.20** Adding the start and accept states

Source: [Sipser 2006]

Yih-Kuen Tsay (IM.NTU)

Regular Languages

Theory of Computing 2018 20 / 75

(人間) トイヨト イヨト



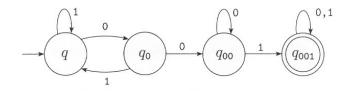


FIGURE **1.22** Accepts strings containing 001

Source: [Sipser 2006]

Yih-Kuen Tsay (IM.NTU)

Regular Languages

Theory of Computing 2018 21 / 75

3

(日) (同) (三) (三)

The Regular Operations



- In arithmetic, the basic objects are numbers and the tools for manipulating them are operations such as + and ×.
- In the theory of computation the objects are languages and the tools include operations specifically designed for manipulating them. We consider three operations called regular operations.

Definition (1.23)

Let A and B be languages. The three *regular operations* are defined as follows:

- Union: $A \cup B = \{x \mid x \in A \text{ or } x \in B\}.$
- **Concatenation**: $A \circ B = \{xy \mid x \in A \text{ and } y \in B\}.$
- Star: $A^* = \{x_1x_2 \dots x_k \mid k \ge 0 \text{ and each } x_i \in A\}.$

We will use these operations to study the properties of finite automata.

Yih-Kuen Tsay (IM.NTU)

Regular Languages



- A collection of objects is *closed* under some operation if applying the operation to members of the collection returns an object still in the collection.
- We will show that the collection of regular languages is closed under all three regular operations.

< ロ > < 同 > < 回 > < 回 > < 回 > < 回 > < 回 > < 回 > < 回 > < 回 > < 回 > < 回 > < 回 > < 回 > < 回 > < 回 > < 回 > < 回 > < 回 > < 回 > < 回 > < 回 > < 回 > < 回 > < 回 > < 回 > < 回 > < 回 > < 回 > < 回 > < 回 > < 回 > < 回 > < 回 > < 回 > < 回 > < 回 > < 回 > < 回 > < 回 > < 回 > < 回 > < 回 > < 回 > < 回 > < 回 > < 回 > < 回 > < 回 > < 回 > < 回 > < 回 > < 回 > < 回 > < 回 > < 回 > < 回 > < 回 > < 回 > < 回 > < 回 > < 回 > < 回 > < 回 > < 回 > < 回 > < 回 > < 回 > < 回 > < 回 > < 回 > < 回 > < 回 > < 回 > < 回 > < 回 > < 回 > < 回 > < 回 > < 回 > < 回 > < 回 > < 回 > < 回 > < 回 > < 回 > < 回 > < 回 > < 回 > < 回 > < 回 > < 回 > < 回 > < 回 > < 回 > < 回 > < 回 > < 回 > < 回 > < 回 > < 回 > < 回 > < 回 > < 回 > < 回 > < 回 > < 回 > < 回 > < 回 > < 回 > < 回 > < 回 > < 回 > < 回 > < 回 > < 回 > < 回 > < 回 > < 回 > < 回 > < 回 > < 回 > < 回 > < 回 > < 回 > < 回 > < 回 > < 回 > < 回 > < 回 > < 回 > < 回 > < 回 > < 回 > < 回 > < 回 > < 回 > < 回 > < 回 > < 回 > < 回 > < 回 > < 回 > < 回 > < 回 > < 回 > < 回 > < 回 > < 回 > < 回 > < 回 > < 回 > < 回 > < 回 > < 回 > < 回 > < 回 > < 回 > < 回 > < 回 > < 回 > < 回 > < 回 > < 回 > < 回 > < 回 > < 回 > < 回 > < 回 > < 回 > < 回 > < 回 > < 回 > < 回 > < 回 > < 回 > < 回 > < 回 > < 回 > < 回 > < 回 > < 回 > < 回 > < 回 > < 回 > < 回 > < 回 > < 回 > < 回 > < 回 > < 回 > < 回 > < 回 > < 回 > < 回 > < □ > < □ > < □ > < □ > < □ > < □ > < □ > < □ > < □ > < □ > < □ > < □ > < □ > < □ > < □ > < □ > < □ > < □ > < □ > < □ > < □ > < □ > < □ > < □ > < □ > < □ > < □ > < □ > < □ > < □ > < □ > < □ > < □ > < □ > < □ > < □ > < □ > < □ > < □ > < □ > < □ > < □ > < □ > < □ > < □ > < □ > < □ > < □ > < □ > < □ > < □ > < □ > < □ > < □ > < □ > < □ > < □ > < □ > < □ > < □ > < □ > < □ > < □ > < □ > < □ > < □ > < □ > < □ > < □ > < □ > < □ > < □ > < □ > < □ > < □ > < □ > < □ > < □ > < □ > < □ > < □ > < □ > < □ > < □ > < □ > < □ > < □ > < □ > < □ > < □ > < □ > < □ > < □ > < □ > < □ > < □ > < □ > < □ > < □ > < □ > < □ > < □ > < □ > < □ > < □ > < □ > < □ > < □ > < □ > < □ > < □ > < □ > < □ > < □ > < □ > < □ > < □ > < □ > < □ > < □ > < □ > < □ > < □ > < □ > < □ > < □ > < □ > < □ > < □ > < □ > < □ > < □ > < □ > < □ > < □ > < □ > < □ > < □ > < □ > < □ > < □ > < □ > < □ > < □ > < □ > < □ >

Closedness under Union



Theorem (1.25)

The class of regular languages is closed under the union operation. In other words, if A_1 and A_2 are regular languages, so is $A_1 \cup A_2$.

- The proof is by construction. To prove that $A_1 \cup A_2$ is regular, we construct a finite automaton M that recognizes $A_1 \cup A_2$.
- Suppose that a finite automaton M_1 recognizes A_1 and another M_2 recognizes A_2 .
- Machine M works by *simulating* both M_1 and M_2 and accepting if either simulation accepts.
- As the input symbols arrive one by one, M remembers the state that each machine would be in if it had read up to this point.



Theorem (1.25)

The class of regular languages is closed under the union operation. In other words, if A_1 and A_2 are regular languages, so is $A_1 \cup A_2$.

Yih-Kuen Tsay (IM.NTU)

イロト 不得下 イヨト イヨト 二日

Closedness under Concatenation



Theorem (1.26)

The class of regular languages is closed under the concatenation operation. In other words, if A_1 and A_2 are regular languages, so is $A_1 \circ A_2$.

- Proof by construction along the lines of the proof for closedness under union does not work in this case.
- Se We resort to a new technique called *nondeterminism*.

Yih-Kuen Tsay (IM.NTU)

Regular Languages

イロト 不得下 イヨト イヨト 二日

Nondeterminism



- In a nondeterministic machine, several choices may exist for the next state after reading the next input symbol in a given state.
- The difference between a deterministic finite automaton (DFA) and a nondeterministic finite automaton (NFA):

	# of next states	input symbols	
	(per symbol)		
DFA	1	from Σ	
NFA	0, 1, or more	from $\Sigma \cup \{\varepsilon\}$	

Yih-Kuen Tsay (IM.NTU)

Regular Languages

Theory of Computing 2018 27 / 75

< ロ > < 同 > < 回 > < 回 > < 回 > < 回 > < 回 > < 回 > < 回 > < 回 > < 回 > < 回 > < 回 > < 回 > < 回 > < 回 > < 回 > < 回 > < 回 > < 回 > < 回 > < 回 > < 回 > < 回 > < 回 > < 回 > < 回 > < 回 > < 回 > < 回 > < 回 > < 回 > < 回 > < 回 > < 回 > < 回 > < 回 > < 回 > < 回 > < 回 > < 回 > < 回 > < 回 > < 回 > < 回 > < 回 > < 回 > < 回 > < 回 > < 回 > < 回 > < 回 > < 回 > < 回 > < 回 > < 回 > < 回 > < 回 > < 回 > < 回 > < 回 > < 回 > < 回 > < 回 > < 回 > < 回 > < 回 > < 回 > < 回 > < 回 > < 回 > < 回 > < 回 > < 回 > < 回 > < 回 > < 回 > < 回 > < 回 > < 回 > < 回 > < 回 > < 回 > < 回 > < 回 > < 回 > < 回 > < 回 > < 回 > < 回 > < 回 > < 回 > < 回 > < 回 > < 回 > < 回 > < 回 > < 回 > < 回 > < 回 > < 回 > < 回 > < 回 > < 回 > < 回 > < 回 > < 回 > < 回 > < 回 > < 回 > < 回 > < 回 > < 回 > < 回 > < 回 > < 回 > < 回 > < 回 > < 回 > < 回 > < 回 > < 回 > < 回 > < 回 > < 回 > < 回 > < 回 > < 回 > < 回 > < 回 > < 回 > < 回 > < 回 > < 回 > < 回 > < 回 > < 回 > < 回 > < 回 > < 回 > < 回 > < 回 > < 回 > < 回 > < 回 > < 回 > < 回 > < 回 > < 回 > < 回 > < 回 > < 回 > < 回 > < 回 > < 回 > < 回 > < 回 > < 回 > < 回 > < 回 > < 回 > < 回 > < 回 > < 回 > < 回 > < 回 > < 回 > < 回 > < 回 > < 回 > < 回 > < 回 > < 回 > < 回 > < 回 > < 回 > < 回 > < 回 > < 回 > < 回 > < 回 > < 回 > < 回 > < 回 > < 回 > < 回 > < 回 > < 回 > < 回 > < 回 > < 回 > < 回 > < 回 > < 回 > < 回 > < □ > < □ > < □ > < □ > < □ > < □ > < □ > < □ > < □ > < □ > < □ > < □ > < □ > < □ > < □ > < □ > < □ > < □ > < □ > < □ > < □ > < □ > < □ > < □ > < □ > < □ > < □ > < □ > < □ > < □ > < □ > < □ > < □ > < □ > < □ > < □ > < □ > < □ > < □ > < □ > < □ > < □ > < □ > < □ > < □ > < □ > < □ > < □ > < □ > < □ > < □ > < □ > < □ > < □ > < □ > < □ > < □ > < □ > < □ > < □ > < □ > < □ > < □ > < □ > < □ > < □ > < □ > < □ > < □ > < □ > < □ > < □ > < □ > < □ > < □ > < □ > < □ > < □ > < □ > < □ > < □ > < □ > < □ > < □ > < □ > < □ > < □ > < □ > < □ > < □ > < □ > < □ > < □ > < □ > < □ > < □ > < □ > < □ > < □ > < □ > < □ > < □ > < □ > < □ > < □ > < □ > < □ > < □ > < □ > < □ > < □ > < □ > < □ > < □ > < □ > < □ > < □ > < □ > < □ > < □ > < □ > < □ > < □ > < □ > < □ > < □ > < □ > < □ > < □ > < □ > < □ > < □ > < □ > < □ > < □ > < □ > < □ > < □ > < □ > < □ > < □ > < □ > < □ > < □ > < □ > < □ >

Nondeterminism (cont.)



- Nondeterminism is a useful concept that has had great impact on computation theory.
- As we will show, every NFA can be converted into an equivalent DFA.
- However, constructing NFAs is sometimes easier than directly constructing DFAs. An NFA may be much smaller than its deterministic counterpart, or its functioning may be easier to understand.

イロト 不得下 イヨト イヨト 二日

Nondeterminism (cont.)



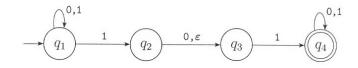


FIGURE 1.27 The nondeterministic finite automaton N_1

Source: [Sipser 2006]

Yih-Kuen Tsay (IM.NTU)

Regular Languages

Theory of Computing 2018 29 / 75

(日) (同) (三) (三)

Nondeterminism (cont.)






FIGURE 1.27 The nondeterministic finite automaton N_1

Source: [Sipser 2006]

Note: N_1 accepts all strings that contain either 101 or 11 as a substring.

Yih-Kuen Tsay (IM.NTU)

Regular Languages

Theory of Computing 2018 29 / 75

How Does an NFA Compute?



- 1. If there are multiple choices for the next state, given the next input symbol, the machine splits into multiple copies, all moving to their respective next states in parallel.
- 2. Additional copies are also created if there are exiting arrows labeled with ε , one copy for each of such arrows. All copies move to their respective next states in parallel, but without consuming any input.
- 3. If *any* copy is in an accept state at the end of the input, the machine accepts the input string.
- 4. If there are input symbols remaining, the preceding steps are repeated.

Yih-Kuen Tsay (IM.NTU)

イロト 不得 トイヨト イヨト 二日

Deterministic vs. Nondeterministic Comp.



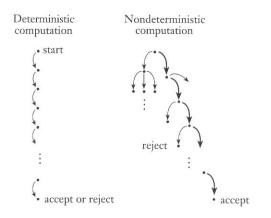


FIGURE 1.28

Deterministic and nondeterministic computations with an accepting branch

Source: [Sipser 2006]

Yih-Kuen Tsay (IM.NTU)

Regular Languages

Theory of Computing 2018 31 / 75

A Computation of N_1



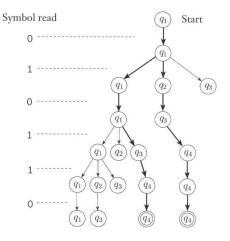


FIGURE 1.29 The computation of N_1 on input 010110

Source: [Sipser 2006]

Yih-Kuen Tsay (IM.NTU)

Regular Languages

Theory of Computing 2018 32 / 75

3

イロト イポト イヨト イヨト

Example NFA



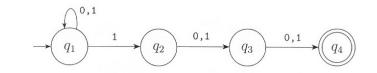


FIGURE **1.31** The NFA N_2 recognizing A

Source: [Sipser 2006]

Yih-Kuen Tsay (IM.NTU)

Regular Languages

Theory of Computing 2018 33 / 75

3

イロト イポト イヨト イヨト

Example NFA



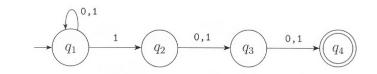


FIGURE 1.31 The NFA N_2 recognizing A

Source: [Sipser 2006]

Note: A is the set of all strings over $\{0,1\}$ containing a 1 in the last third position.

Yih-Kuen Tsay (IM.NTU)

Regular Languages

Theory of Computing 2018 33 / 75

- 4 週 ト - 4 三 ト - 4 三 ト



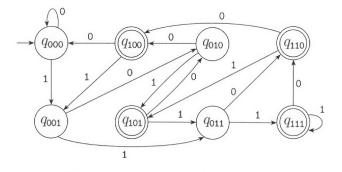


FIGURE **1.32** A DFA recognizing A

Source: [Sipser 2006]

Yih-Kuen Tsay (IM.NTU)

Regular Languages

Theory of Computing 2018 34 / 75

3

イロト イポト イヨト イヨト



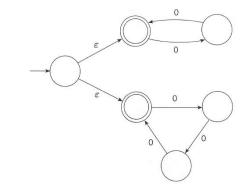


FIGURE 1.34 The NFA N_3

Source: [Sipser 2006]

Yih-Kuen Tsay (IM.NTU)

Regular Languages

Theory of Computing 2018 35 / 75

3

イロト イポト イヨト イヨト



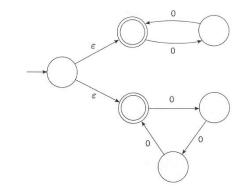


FIGURE 1.34 The NFA N_3

Source: [Sipser 2006]

Note: N_3 accepts all strings of the form 0^k where k is a multiple of 2 or 3. Yih-Kuen Tsay (IM.NTU) Regular Languages Theory of Computing 2018 35 / 75



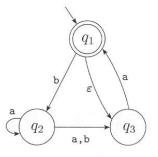


FIGURE 1.36 The NFA N_4

Source: [Sipser 2006]

Yih-Kuen Tsay (IM.NTU)

Regular Languages

Theory of Computing 2018 36 / 75

3

(日) (同) (日) (日) (日)






FIGURE 1.36 The NFA N_4

Source: [Sipser 2006] Does N_4 accept ε ?

Yih-Kuen Tsay (IM.NTU)

Regular Languages

A B F A B F Theory of Computing 2018 36 / 75

< 1[™] >






FIGURE 1.36 The NFA N_4

Source: [Sipser 2006] Does N_4 accept ε ? How about babaa?

Yih-Kuen Tsay (IM.NTU)

Regular Languages

Theory of Computing 2018 36 / 75

Definition of an NFA



- The transition function of an NFA takes a state and an input symbol or the empty string and produces a set of possible next states.
- Solution Let $\mathcal{P}(Q)$ be the power set of Q and let Σ_{ε} denote $\Sigma \cup \{\varepsilon\}$.

Definition (1.37)

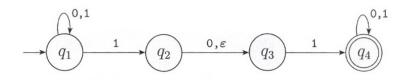
A nondeterministic finite automaton is a 5-tuple ($Q, \Sigma, \delta, q_0, F$), where

- 1. Q is a finite set of states,
- 2. Σ is a finite alphabet,
- 3. $\delta: Q \times \Sigma_{\varepsilon} \longrightarrow \mathcal{P}(Q)$ is the transition function,
- 4. $q_0 \in Q$ is the start state, and
- 5. $F \subseteq Q$ is the set of accept states.

イロト 不得下 イヨト イヨト 二日

Definition of an NFA (cont.)





Source: [Sipser 2006]

Yih-Kuen Tsay (IM.NTU)

Regular Languages

Theory of Computing 2018 38 / 75

3

(日) (同) (日) (日) (日)

Definition of N_1



Formally,
$$N_1 = (Q, \Sigma, \delta, q_1, F)$$
, where
1. $Q = \{q_1, q_2, q_3, q_4\}$,
2. $\Sigma = \{0, 1\}$,
3. δ is given as $\begin{array}{c} 0 & 1 & \varepsilon \\ \hline q_1 & \{q_1\} & \{q_1, q_2\} & \emptyset \\ q_2 & \{q_3\} & \emptyset & \{q_3\} \\ q_3 & \emptyset & \{q_4\} & \emptyset \\ q_4 & \{q_4\} & \{q_4\} & \emptyset \end{array}$,
4. q_1 is the start state and

5. $F = \{q_4\}.$

Yih-Kuen Tsay (IM.NTU)

Regular Languages

Theory of Computing 2018 39 / 75

Formal Def. of Nondeterministic Comp.



Center N = (Q, Σ, δ, q₀, F) be an NFA and w be a string over Σ.
We say that N accepts w if we can write w = y₁y₂...y_m, where y_i ∈ Σ_ε, and a sequence of states r₀, r₁,..., r_m exists such that

r₀ = q₀,
r_{i+1} ∈ δ(r_i, y_{i+1}), for i = 0, 1, ..., m - 1, and
r_m ∈ F.

イロト 不得下 イヨト イヨト 二日

Equivalence of NFA and DFA



Two machines are *equivalent* if they recognize the same language.

Theorem (1.39)

Every nondeterministic finite automaton has an equivalent deterministic finite automaton.

Corollary (1.40)

A language is regular if and only if some nondeterministic finite automaton recognizes it.

Yih-Kuen Tsay (IM.NTU)

Regular Languages



Theorem (1.39)

Every NFA has an equivalent DFA.

- The idea is to convert a given NFA into an equivalent DFA that simulates the NFA.
- An NFA can be in one of several possible states, as it reads the input.
- If k is the number of states of the NFA, it has 2^k subsets of states. Each subset corresponds to one of the possibilities that the simulating DFA must remember.

◆□▶ ◆圖▶ ◆圖▶ ◆圖▶ ─ 圖



Theorem (1.39)

Every NFA has an equivalent DFA.

- Let N = (Q, Σ, δ, q₀, F) be an NFA recognizing some language A.
- So Construct $M = (Q', \Sigma, \delta', q'_0, F')$ to recognize A as follows:



1.
$$Q' = \mathcal{P}(Q)$$
.
2. For $R \in Q'$ and $a \in \Sigma$, let $\delta'(R, a) = \bigcup_{r \in R} \delta(r, a)$.
3. $q'_0 = \{q_0\}$.

- 4. $F' = \{ R \in Q' \mid R \text{ contains some element of } F \}.$
- 😚 To allow arepsilon arrows, define for $R\subseteq Q$,

 $E(R) = \{q \mid q \text{ can be reached from } R \text{ by } \varepsilon \text{ arrows}\}.$

Replace $\delta(r, a)$ with $E(\delta(r, a))$ and set q'_0 to be $E(\{q_0\})$ in the construction of N.

Yih-Kuen Tsay (IM.NTU)



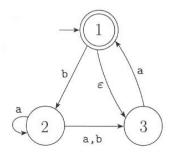


FIGURE 1.42 The NFA N_4

Source: [Sipser 2006]

Yih-Kuen Tsay (IM.NTU)

Regular Languages

Theory of Computing 2018 45 / 75

3

(日) (周) (三) (三)



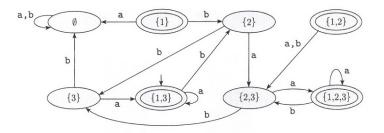


FIGURE **1.43** A DFA D that is equivalent to the NFA N_4

Source: [Sipser 2006]

Yih-Kuen Tsay (IM.NTU)

Regular Languages

Theory of Computing 2018 46 / 75

(人間) トイヨト イヨト



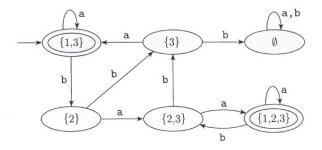


FIGURE 1.44 DFA *D* after removing unnecessary states

Source: [Sipser 2006]

Yih-Kuen Tsay (IM.NTU)

Regular Languages

Theory of Computing 2018 47 / 75

3

- 4 @ > - 4 @ > - 4 @ >

Closedness under Union



Theorem (1.45)

The class of regular languages is closed under the union operation.

• Let $N_1 = (Q_1, \Sigma, \delta_1, q_1, F_1)$ recognizing A_1 and $N_2 = (Q_2, \Sigma, \delta_2, q_2, F_2)$ recognizing A_2 .

Solution Construct $N = (Q, \Sigma, \delta, q_0, F)$ to recognize $A_1 \cup A_2$ as follows:

Yih-Kuen Tsay (IM.NTU)

Regular Languages

Closedness under Union (cont.)



1.
$$Q = \{q_0\} \cup Q_1 \cup Q_2.$$

2.
$$q_0 \ (\notin Q_1 \cup Q_2) \text{ is the start state.}$$

3. For $q \in Q$ and $a \in \Sigma_{\varepsilon}$,

$$\delta(q, a) = \begin{cases} \delta_1(q, a) & q \in Q_1 \\ \delta_2(q, a) & q \in Q_2 \\ \{q_1, q_2\} & q = q_0 \text{ and } a = \varepsilon \\ \emptyset & q = q_0 \text{ and } a \neq \varepsilon \end{cases}$$

4.
$$F = F_1 \cup F_2.$$

Yih-Kuen Tsay (IM.NTU)

Regular Languages

Theory of Computing 2018 49 / 75

3

(日) (周) (日) (日)

Closedness under Union (cont.)



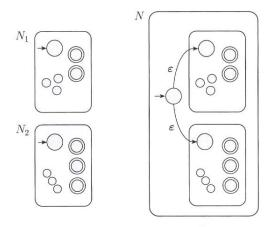


FIGURE 1.46 Construction of an NFA N to recognize $A_1 \cup A_2$

Source: [Sipser 2006]

Yih-Kuen Tsay (IM.NTU)

Regular Languages

Theory of Computing 2018 50 / 75

(日) (同) (三) (三)

Closedness under Concatenation



Theorem (1.47)

The class of regular languages is closed under the concatenation operation.

Yih-Kuen Tsay (IM.NTU)

イロト 不得下 イヨト イヨト 二日

Closedness under Concatenation (cont.)



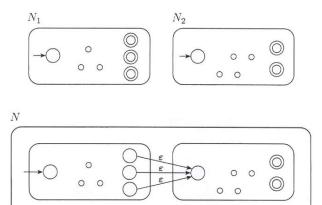


FIGURE 1.48 Construction of N to recognize $A_1 \circ A_2$

Source: [Sipser 2006]

Yih-Kuen Tsay (IM.NTU)

Regular Languages

Theory of Computing 2018 52 / 75

3

(日) (同) (日) (日) (日)

Closedness under Star



Theorem (1.49)

The class of regular languages is closed under the star operation.

Solution Let
$$N_1 = (Q_1, \Sigma, \delta_1, q_1, F_1)$$
 recognizing A .
Construct $N = (Q, \Sigma, \delta, q_0, F)$ to recognize A^* as follows:

 $Q = \{q_0\} \cup Q_1$.
For $q \in Q$ and $a \in \Sigma_{\varepsilon}$,
 $\delta(q, a) = \begin{cases} \delta_1(q, a) & q \in Q_1 \text{ but } q \notin F_1 \\ \delta_1(q, a) & q \in F_1 \text{ and } a \neq \varepsilon \\ \delta_1(q, a) \cup \{q_1\} & q \in F_1 \text{ and } a = \varepsilon \\ \{q_1\} & q = q_0 \text{ and } a = \varepsilon \\ \emptyset & q = q_0 \text{ and } a \neq \varepsilon \end{cases}$
 $F = \{q_0\} \cup F_1$.

Yih-Kuen Tsay (IM.NTU)

- 3

(日) (周) (三) (三)

Closedness under Star (cont.)



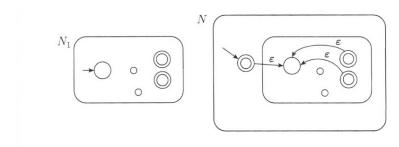


FIGURE **1.50** Construction of N to recognize A^*

Source: [Sipser 2006]

Yih-Kuen Tsay (IM.NTU)

Regular Languages

Theory of Computing 2018 54 / 75

(日) (同) (三) (三)

Regular Expressions



- We can use the regular operations (union, concatenation, star) to build up expressions, called *regular expressions*, to describe languages.
- The value of a regular expression is a language.
- For example, the value of (0 ∪ 1)0* is the language consisting of all strings starting with a 0 or 1 followed by any number of 0s. (The symbols 0 and 1 are shorthands for the sets {0} and {1}.)
- Regular expressions have an important role in computer science applications involving text.

イロト 不得 トイヨト イヨト 二日

Formal Definition of a Regular Expression



Definition (1.52) We say that R is a *regular expression* if R is 1. *a* for some $a \in \Sigma$, **2**. *ε*. **3**. Ø. 4. $(R_1 \cup R_2)$, where R_1 and R_2 are regular expressions, 5. $(R_1 \circ R_2)$, where R_1 and R_2 are regular expressions, or 6. (R_1^*) , where R_1 is a regular expression.

A definition of this type is called an *inductive definition*.
We write L(R) to denote the language of R.

Yih-Kuen Tsay (IM.NTU)

Regular Languages

Example Regular Expressions



Let
$$\Sigma$$
 be $\{0,1\}$.
• $0^*10^* = \{w \mid w \text{ has exactly a single 1}\}.$
• $\Sigma^*1\Sigma^* = \{w \mid w \text{ has at least one 1}\}.$
• $\Sigma^*001\Sigma^* = \{w \mid w \text{ contains 001 as a substring}\}.$
• $(\Sigma\Sigma)^* = \{w \mid w \text{ is a string of even length}\}.$
• $0\Sigma^*0 \cup 1\Sigma^*1 \cup 0 \cup 1 = \{w \mid w \text{ starts and ends with the same symbol}\}.$
• $(0 \cup \varepsilon)(1 \cup \varepsilon) = \{\varepsilon, 0, 1, 01\}.$
• $\emptyset^* = \{\varepsilon\}.$
 $R \cup \emptyset = R, R \circ \varepsilon = R, R \circ \emptyset = \emptyset$, but $R \cup \varepsilon$ may not equal R .

Yih-Kuen Tsay (IM.NTU)



Theorem (1.54)

A language is regular if and only if some regular expression describes it.

- 😚 This theorem has two directions:
- If a language is described by a regular expression, then it is regular.
- If a language is regular, then it is described by a regular expression.
- 😚 We prove them separately.

イロト 不得下 イヨト イヨト 二日

Lemma (1.55)

If a language is described by a regular expression, then it is regular.

Yih-Kuen Tsay (IM.NTU)

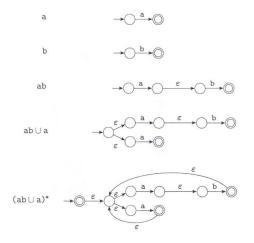


FIGURE 1.57 Building an NFA from the regular expression $(ab \cup a)^*$

Source: [Sipser 2006]

Yih-Kuen Tsay (IM.NTU)

Regular Languages

Theory of Computing 2018 60 / 75

- 4 同 6 4 日 6 4 日 6

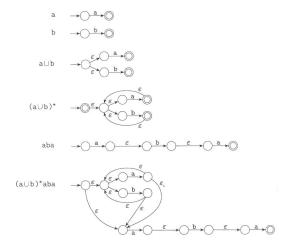


FIGURE 1.59 Building an NFA from the regular expression $(a \cup b)^*aba$

Source: [Sipser 2006]

Yih-Kuen Tsay (IM.NTU)

Regular Languages

Theory of Computing 2018 61 / 75

(人間) トイヨト イヨト

Lemma (1.60)

If a language is regular, then it is described by a regular expression.

- Every regular language is recognized by some DFA.
- We describe a procedure for converting DFAs into equivalent regular expressions.
- For this purpose, we introduce a new type of finite automaton called a generalized nondeterministic finite automaton (GNFA).
- We show how to convert DFAs into GNFAs and then GNFAs into regular expressions.

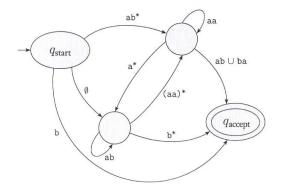


FIGURE **1.61** A generalized nondeterministic finite automaton

Source: [Sipser 2006]

Yih-Kuen Tsay (IM.NTU)

Regular Languages

Theory of Computing 2018 63 / 75

3

(日) (同) (日) (日) (日)

Regular Expressions vs. Finite Automata (cont.)

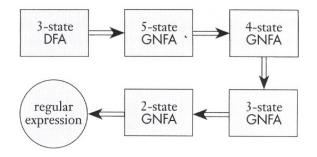


FIGURE 1.62 Typical stages in converting a DFA to a regular expression

Source: [Sipser 2006]

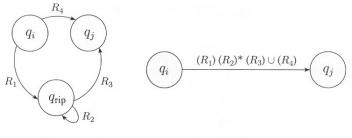
Yih-Kuen Tsay (IM.NTU)

Regular Languages

Theory of Computing 2018 64 / 75

- 4 同 6 4 日 6 4 日 6

Regular Expressions vs. Finite Automata (cont.)



before

after

FIGURE **1.63**

Constructing an equivalent GNFA with one fewer state

Source: [Sipser 2006]

Yih-Kuen Tsay (IM.NTU)

Regular Languages

Theory of Computing 2018 65 / 75

Definition of a GNFA



Definition (1.52)

- A generalized nondeterministic finite automaton is a 5-tuple $(O, \sum \delta, \sigma, \dots, \sigma)$ where
- $(Q, \Sigma, \delta, q_{\mathrm{start}}, q_{\mathrm{accept}})$, where
 - 1. Q is the finite set of states,
 - 2. Σ is the input alphabet,
 - 3. $\delta: (Q \{q_{\text{accept}}\}) \times (Q \{q_{\text{start}}\}) \longrightarrow \mathcal{R}$ is the transition function (where \mathcal{R} is the collection of all regular expressions over Σ),
 - 4. $q_{\rm start}$ is the start state, and
 - 5. q_{accept} is the accept state.



A GNFA accepts a string w in Σ^* if $w = w_1 w_2 \dots w_k$, where each w_i is in Σ^* , and a sequence of states q_0, q_1, \dots, q_k exists such that

- 1. $q_0 = q_{\text{start}}$,
- 2. $q_k = q_{\text{accept}}$, and
- 3. for each *i*, we have $w_i \in L(R_i)$, where $R_i = \delta(q_{i-1}, q_i)$.

イロト イポト イヨト イヨト 二日

Converting a GNFA



- 1. Let k be the number of states of the input G.
- 2. If k = 2, return the label R of the only transition.
- 3. If k > 2, select $q_{rip} \in Q$ different from q_{start} and q_{accept} . Let G' be $(Q', \Sigma, \delta', q_{start}, q_{accept})$, where

$${\it Q}'={\it Q}-\{{\it q}_{
m rip}\}$$

and for any $q_i \in Q' - \{q_{ ext{accept}}\}$ and any $q_j \in Q' - \{q_{ ext{start}}\}$,

$$\delta'(q_i, q_j) = (R_1)(R_2)^*(R_3) \cup (R_4),$$

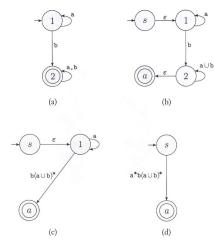
where $R_1 = \delta(q_i, q_{\rm rip})$, $R_2 = \delta(q_{\rm rip}, q_{\rm rip})$, $R_3 = \delta(q_{\rm rip}, q_j)$, and $R_4 = \delta(q_i, q_j)$.

4. Repeat with G'.

Yih-Kuen Tsay (IM.NTU)

Converting a GNFA (cont.)







Source: [Sipser 2006]

Yih-Kuen Tsay (IM.NTU)

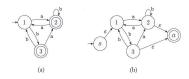
Regular Languages

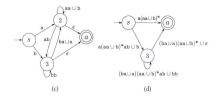
Theory of Computing 2018 69 / 75

3

Converting a GNFA (cont.)









 $(a(aa\cup b)^*ab\cup b)((ba\cup a)(aa\cup b)^*ab\cup bb)^*((ba\cup a)(aa\cup b)^*\cup \varepsilon)\cup a(aa\cup b)^*$

(e)

FIGURE 1.69 Converting a three-state DFA to an equivalent regular expression

Source: [Sipser 2006]

Yih-Kuen Tsay (IM.NTU)

Regular Languages

Theory of Computing 2018 70 / 75

- 3

Nonregular Languages



- To understand the power of finite automata we must also understand their limitations.
- Consider the language $B = \{0^n 1^n \mid n \ge 0\}$.
- To recognize B, a machine will have to remember how many 0s have been read so far. This cannot be done with any finite number of states, since the number of 0s is not limited.
- $C = \{w \mid w \text{ has an equal number of 0s and 1s}\}$ is not regular, either.
- But, $D = \{w \mid w \text{ has equal occurrences of } 01 \text{ and } 10 \text{ as substrings} \}$ is regular.

The Pumping Lemma



Theorem (1.70)

If A is a regular language, then there is a number p (the pumping length) such that, if s is any string in A and $|s| \ge p$, then s may be divided as s = xyz satisfying:

- 1. for each $i \ge 0$, $xy^i z \in A$,
- 2. |y| > 0, and
- 3. $|xy| \le p$.
- Let $M = (Q, \Sigma, \delta, q_1, F)$ be a DFA that recognizes A.
- We assign the pumping length p to be the number of states of M.
- We show that any string s in A of length at least p may be broken into xyz satisfying the three conditions.

Yih-Kuen Tsay (IM.NTU)

The Pumping Lemma (cont.)



FIGURE 1.71 Example showing state q_9 repeating when M reads s

Source: [Sipser 2006]

Yih-Kuen Tsay (IM.NTU)

Regular Languages

Theory of Computing 2018 73 / 75

The Pumping Lemma (cont.)



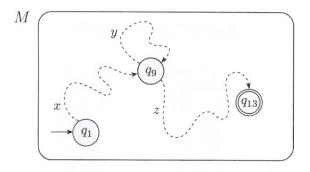


FIGURE **1.72**

Example showing how the strings x, y, and z affect M

Source: [Sipser 2006]

Yih-Kuen Tsay (IM.NTU)

Regular Languages

Theory of Computing 2018 74 / 75

- 4 回 ト - 4 回 ト



•
$$B = \{0^n 1^n \mid n \ge 0\}.$$

Yih-Kuen Tsay (IM.NTU)

Regular Languages

Theory of Computing 2018 75 / 75

- 34



• $B = \{0^n 1^n \mid n \ge 0\}.$ Let s be $0^p 1^p$ (when applying the pumping lemma).

Yih-Kuen Tsay (IM.NTU)

Regular Languages

Theory of Computing 2018 75 / 75

イロト 不得下 イヨト イヨト 二日



S B = {0ⁿ1ⁿ | n ≥ 0}. Let s be 0^p1^p (when applying the pumping lemma).
C = {w | w has an equal number of 0s and 1s}.

Yih-Kuen Tsay (IM.NTU)

Regular Languages



S B = {0ⁿ1ⁿ | n ≥ 0}. Let s be 0^p1^p (when applying the pumping lemma).
C = {w | w has an equal number of 0s and 1s}. Let s be 0^p1^p.



•
$$F = \{ww \mid w \in \{0,1\}^*\}.$$

Yih-Kuen Tsay (IM.NTU)

Regular Languages

Theory of Computing 2018 75 / 75

- 34



Yih-Kuen Tsay (IM.NTU)

Regular Languages

Theory of Computing 2018 75 / 75

- 34



•
$$D = \{1^{n^2} \mid n \ge 0\}.$$

- 34



•
$$F = \{ww \mid w \in \{0, 1\}^*\}.$$

Let *s* be $0^p 10^p 1.$

•
$$D = \{1^{n^2} \mid n \ge 0\}.$$

Let *s* be 1^{p^2} .

- 34



•
$$D = \{1^{n^2} \mid n \ge 0\}.$$

Let *s* be 1^{p^2} .

•
$$E = \{0^i 1^j \mid i > j\}.$$

- 3



•
$$D = \{1^{n^2} \mid n \ge 0\}.$$

Let *s* be 1^{p^2} .

•
$$E = \{0^{i}1^{j} \mid i > j\}.$$

Let *s* be $0^{p+1}1^{p}$.

Yih-Kuen Tsay (IM.NTU)

- 3